

Manly Warringah District Cricket Club

2016/17

139th Annual Report and Balance Sheet

Proudly Sponsored by

esm

ROOFTOP BARS DINING.

harborddiggers.com.au | 80 Evans St Freshwater NSW 2096 | 9938 1444





Table of Contents

Office Bearers	5
Life Members	5
Previous Administration	6
Non Playing Members	6
Board Member Attendance	7
Performance Last 15 Years	7
Premierships	8
Charity partners	9
Club Sponsors	9
Local Government	10
Category Sponsors	10
Player Sponsors	11
President's Report	
Secretary's Report	
Joel Mason – 49 th Life Member	
International and First Class Representatives	
Champagne Cricketers	
2016/17 Major Award Winners	
Representative Players 2016/17	
Player Milestones and Records	
Leading Batting Averages 2016/17	
Leading Bowling Averages 2016/17	
Club Coach's Report	
1 st Grade Report	
1 st Grade Batting Statistics	
1 st Grade Bowling Statistics	
1 st Grade Match results	
1 st Grade Career of Current Players	
2 nd Grade Report	
2 nd Grade Batting Stats	
2 nd Grade Bowling Stats	
2 nd Grade Match Results	
3 rd Grade Report	
3 rd Grade Batting Stats	
3 rd Grade Bowling Stats	
3 rd Grade Match Results	
4 th Grade Report	
4 th Grade Batting Stats	
4 th Grade Bowling Stats	
4 th Grade Match Results	
5 th Grade Report	
5 th Grade Batting Stats	
5 th Grade Bowling Stats	
5 th Grade Match Results	
Poidevin Gray Report	



Poidevin Gray Batting Stats	64
Poidevin Gray Bowling Stats	
Green Shield Report	
Green Shield Batting Stats	
Green Shield Bowling Stats	
Green Shield Match Results	
2016/17 Consolidated Statistics	72
Club Records 1878 - 2016	74
Club Record Partnership	76
Career Records of Current Players	
Players Who Have Scored Over 5,000 Grade Runs	
Players Who Have Taken Over 300 Grade Wickets	
Best Performances Last 10 Years	



A huge thank you to Ian Bird Photography for the use of their photos in this Annual Report. Ian Bird is an amazing supporter of Manly Cricket, and as he is the best photographer in Sydney we encourage all club members, sponsors, players, parents and supporters to use his services. Whether it is a corporate shoot, wedding, or personal family portraits, Ian Bird is your man – Visit him at <u>www.ianbirdphotography.com</u>



Office Bearers

PATRONS

Jean Hay AM – Manly Mayor Mike Baird – Manly MP and NSW Premier Mike Regan – Warringah Mayor

HONORARY PRESIDENT

Andrew Fraser

HONORARY DEPUTY PRESIDENT

David Gainsford

HONORARY SECRETARY

Steve Beatty

ASSISTANT HONORARY SECRETARY

Joel Mason

HONORARY TREASURER

Scott McLachlan

ASSISTANT HONORARY TREASURER

John Warn

GENERAL BOARD

Ross Denny Mick Trevaskis Tim Cruickshank Adam Gummer Roy Vumbaca

SELECTION COMMITTEE

Chris Hynes – Chairman of Selectors Adam Crosthwaite – 1st Grade captain Jack Ritchie – 2nd Grade captain Warren Evans – 3rd Grade captain Max Burgess – 4th Grade captain Simon Waddington – 5th Grade captain Sam Gainsford – Poidevin Gray Captain

HEAD COACHES

Shawn Bradstreet – Club Coach Phil Marks – Assistant Club Coach

ASSISTANT COACHES

Gavin Fletcher (Assistant Bowling Coach) Stephen Whitfield (Assistant Bowling Coach) Bob Rollins (Assistant Batting Coach) Tim Cruickshank (Assistant Batting Coach and PG's Coach) David Gardiner (Fielding Coach)

Mike Pawley – AW Green Shield Coach Tom Kaye – AW Green Shield Assistant Coach

DELEGATES TO SYDNEY CRICKET ASSOCIATION

John Warn Adam Gummer

DELEGATE TO CNSW

John Warn

Life Members

HONORARY LIFE MEMBERS

Peter Philpott OAM	Tom Spencer
Barry Rothwell	Greg Hill
Jim Stewart	Gary Flowers
Sam Mesite	Don Sellin
Mike Pawley OAM	Gavin Fletcher
Andrew Fraser	Mal Elliot
Ron Holmes	David Patterson
Bob Brenner	Richard Fry
Frank Turner	Keith Fitzpatrick
Shawn Bradstreet	Terry Lee OAM
Brian Kinsey	John Warn
Graeme Beard	Geoff Rogers
David Gainsford	Joel Mason

HONORARY LIFE MEMBERS (DECEASED)

Bruce Adrian	Alex Anderson
Jim Burke	Les Gwynne
C Cochrane	Bruce Cook
H Dunlop	C Hayes
C Hayman	W Hoy
C Laurence	W S Mitchell
Robert Aubrey Oxlade CBE	George Lowe MBE
Cliff Searle	L A Soman
D D'U	
R Pitt	John Hodgson
R Pitt M Hayman	John Hodgson Alan Turner
	0



Previous Administration

HONORARY PRESIDENTS (12)

DATES	NAME	YEARS
1878-1896	Alfred Hilder	18
1897-1922	Dr David Thomas	26
1922-1955	Robert Aubrey Oxlade CBE	33
1955-1966	George Lowe MBE	11
1966-1976	John Hodgson	10
1976-1980	John Stephenson	4
1980-1984	Barry Rothwell	4
1984-1991	Jim Stewart	8
1991-1999	Gary Flowers	8
1999-2000	Ron Holmes	1
2000-2004	Tim Farriss	4
2004-Present	Andrew Fraser	13*

EXECUTIVE ADMINISTRATION – LAST 10 YEARS

YEAR	HON PRESIDENT	HON SECRETARY	HON TREASURER
2007-08	Andrew Fraser	Phil Munting	Matt Kaye
2008-09	Andrew Fraser	Ross Wiblin (GM)	Fiona Lyon
2009-10	Andrew Fraser	Ross Wiblin (GM)	Fiona Lyon
2010-11	Andrew Fraser	Ross Wiblin	Fiona Lyon
2011-12	Andrew Fraser	John Parkinson	Fiona Lyon
2012-13	Andrew Fraser	Don Waller	Fiona Lyon / Simon Lyon
2013-14	Andrew Fraser	Steve Beatty	Scott McLachlan
2014-15	Andrew Fraser	Steve Beatty	Scott McLachlan
2015-16	Andrew Fraser	Steve Beatty	Scott McLachlan
2016-17	Andrew Fraser	Steve Beatty	Scott McLachlan

Non Playing Members

Jim Thow	Jim Outred	Dane McKay	Gordon Currie
Paul Hartmann	Roy Edwards	Steve Beatty	Will Harding
Tony Pitcher	Mick McMahon	Brad Pamp	David Gardiner
Mark Weston	Frank Turner	Adam Lucius	Steve Whitfield
Scott McLachlan	Ross Denny	Ted Lindsay	Jamien Zimmerman
Langdon Gould	Michael D'Arcy	Ben King	Dale Hunt
Tony Graham	Sam Mesite	Stephen Bariol	Toni Hardman
Joel Mason	Eddie Meth	Nick Broome	Mark Stanley
Tom Sheedy	Gary Holmes	Phill Edwards	Jaron Mitchell
Bob Brenner	Ron Holmes	Rowan Hamman	Jamie Turmanis
Darren Goodger	John Courtney	Michael Shepheard	Jenny Walker
			-



Garry Kelly	Luke Slobin	lan Bird	Keith Tucker
Steven Papaioannou	Nick Stephens	Zane Harris	Nick Wennerbom
Andrew Dawes	Kunal Sharma	Martin Fowle	Peter Jacka
Brett Penprase	Jamie Cook	Mike Wilson	Clayton Ockerby
Drew Johnson	Jodie Johnson	Andrew Jeffrey	Prasad Pillai
Greg Banbury	Kylie Trewathra	Simon Couch	

Board Member Attendance

TITLE	NAME	% ATTENDANCE
Hon. President	Andrew Fraser	100%
Hon. Vice President	David Gainsford	80%
Hon. Secretary	Steve Beatty	100%
Hon, Treasurer	Scott McLachlan	100%
Hon. Assistant Secretary	Joel Mason	100%
Hon. Assistant Treasurer	John Warn	20%
Board Member	Ross Denny	100%
Board Member	Mick Trevaskis	60%
Board Member	Adam Gummer	60%
Board Member	Tim Cruickshank	100%
Board Member	Roy Vumbaca	100%

Performance Last 15 Years

								-
YEAR	CLUB CHAMPIONSHIP	1 st GRADE	2 ND GRADE	3 RD GRADE	4 TH GRADE	5 TH GRADE	PG's	Green Shield
2016-17	6 th	9 th	5 th	7 th	6 th	10 th	5 th (Minor Premiers)	9 th
2015-16	9 th	8 th	12 th	5 th	6 th	11 th	16 th	4 th
2014-15	1 st	1 st	2 nd	1 st	4 th	2 nd	8 th	3 rd
2013-14	8 TH	5 th	16 th	4 th	2 nd	2 nd	15 th	16 th
2012-13	15 th	17 th	16 th	10 th	9 th	16 th	10 th	13 th
2011-12	1 st	5 th	2 nd	3 rd	2 nd	7 th	4 th	10 th
2010-11	8 th	10 th	7 th	1 st	10 th	1 st	12 th	18 th
2009-10	3 rd	5 th	7 th	3 rd	7 th	12 th	14 th	4 th
2008-09	8 th	14 th	5 th	3 rd	15 th	4 th	15 th	5 th
2007-08	15 th	18 th	11 th	12 th	16 th	7 th	20 th	16 th
2006-07	9 th	20 th	3 rd	3 rd	5 th	9 th	7 th	2 nd
2005-06	1 st	2 nd	6 th	4 th	8 th	20 th	5 th	8 th
2004-05	4 th	6 th	8 th	1 st	6 th	10 th	2 nd	17 th
2003-04	12 th	12 th	8 th	10 th	6 th	9 th	7 th	11 th
2002-03	1 st	3 rd	16 th	3 rd	2 nd	7 th	4 th	11 th
	710							



Premierships

GRADE	YEARS
Club Championship	1976-77, 1988-89, 1999-00, 2002-03, 2005-06, 2011-12, 2014-15
1 st Grade	1949-50, 1957-58, 1973-74, 1988-89, 2014-15
1 st Grade L/0	1974-75, 2000-01, 2005-06
1 st Grade T20	2009-10
2 nd Grade	1904-05, 1989-90
3 rd Grade	1902-03, 1920-21, 1958-59, 1969-70, 1974-75, 1987-88 (undefeated), 2004-05, 2010-11, 2014-15
4 th Grade	1972-73
5 th Grade	2010-11
Poidevin Gray	1949-50, 1955-56, 1968-69, 1977-78, 1985-86
Green Shield	1941-42, 1942-43, 1944-45, 1952-53, 1953-54, 1959-60, 1991-92
Masters	2002-03, 2003-04
Ladies	1982-83 (2 nd Grade)





Charity partners





Happy Days Cambodian Charity

Club Sponsors

MAJOR SPONSOR



SECONDARY SPONSOR



CLUB SPONSORS







Local Government



Category Sponsors









Bradstreet Building



The Butchers Cafe Sydney Rd Sponsor Sydney Rd Sponsor Sydney Rd Sponsor



Spartan Sydney Rd Sponsor

Player Sponsors



11 | P a g e








John Bull Removals Matty White





Chiropractic Solution Jake Carden



naked

Naked Wines Dylan Marshall



Spartan Sports Jarrod Rawlings



Guzman Y Gomez Aiden Bariol





Device Technologies Arshdeep Virdi







The Butchers Cafe Jay Lenton





Timbertime Toys Ahillen Beadle









Pivot Creative Isaiah Vumbaca





Manly Sea Eagles Ryan Farrell





Silicon Beach Computers Cameron Merchant







Plateau Fine Quality Meats Adam Gummer





Jacka Electrical Nick McLachlan



ROBECO

Robeco Mickey Edwards





Corner Hub Cafe Zach Trewartha

Drive's Most Awarded Brand of 2016 Drive



ESCAPE

13



Trend Auto or Manual

Satellite Navigation

- Rear Camera
- Rear Sensors
- Alloy Wheels
 Ford SYNC 3 with Android/Apple Play
 8" Touch Screen
- **Touch Screen** FREE 12 Months Roadside Assist

EXPLORE THE **NEW 2017 FORD**

A JACK

 Sync 3 with 8.0-inch capacitive touchscreen, Apple CarPlay and Android Auto Embedded satellite-navigation with

- Traffic Management Control (TMC)
- Dual-zone climate control
- AM/FM/DAB+ radio, six-speaker audio with USB input, Bluetooth streaming

07

Reverse Camera and rear parking sensors





The Mustang GT's 5.0L V8 engine has been expertly engineered to maximise power from every compression. Boasting strong power and torque, Mustang GT's engine roar and wide-eyed performance are the stuff of the legends.

 3.2 Litre TDCi Diesel engine Towing capacity 3,500kg
 Bluetooth with Voice Control " Alloy Wheels

HUNT IT DOWN

NEW 2017 FORD







titan.com.au

Good People Better Service Best Deals

Ford)

780 PITTWATER RD, BROOKVALE PH: 9938 8400

TitanFord

MD17692



President's Report

Whilst we didn't capture any trophies this season, it would be unfair to call the past season a disappointment. I think the attendance of 225 people at our Annual Presentation Dinner in May was testament to that!

The season-ending injuries to our 1st grade opening bowlers Nick McLachlan and Mickey Edwards, left a massive hole right through the grades, which was inevitably too big a hole to fill. However, on the positive side, it provided a lot of opportunities for our younger stars to experience top grade cricket where they all performed well – and as Steve Beatty mentioned in his report, we had all five grades in contention to play finals cricket as we entered the final round.

We firmly believe that this season has provided a platform to enter the 2017/18 season with a lot of hope. We welcome Chris Green to the Club as our 1st Grade captain for the new season. Chris is a quality person who will be a great asset for us – and he lives in Manly! He fills the leadership shoes of Adam Crosthwaite, who I'd like to thank for all his efforts in the captaincy role over the past few years.

Thanks to all the Captains and all the talented Coaching staff, for their respective commitments across the season – and to Chris Hynes for his commitment to the Chairman of Selectors role.

Thanks also to the team at Green Options for their amazing work on Manly Oval and Graham Reserve. They proved why they are the best in the business after inheriting a debacle at the start of the season. We also thank Northern Beaches Council for their support.

Thanks also to The Manly Daily for their coverage of cricket and well done to Andrew Prentice on finally winning SCA's Phil Tresidder Award for best season coverage! It was terrific to see the players organize an end of season Tour to New Zealand, the first overseas tour for the Club since Sri



Lanka in 2000. Prior to this, the Club had successful Tours to Asia in 1989 and the UK in 1991. It would be wonderful to see more of these overseas Tours in the future.

We also thank our Patrons, Mike Baird, Michael Regan and Jean Hay. Jean has now officially retired and we congratulate her on a wonderful career where she has donated countless hours to the sporting community on the peninsula.

We congratulate Joel Mason on becoming the 49th Life Member of MWDCC, a much deserved recipient of this prestigious award. As we watch the close relationships evolving amongst the current crop of young players, I hope they too can keep building on these friendships and continue contributing to the amazing legacy we have built at MWDCC as a "Family Club." And who knows, some of you may one day get the Club's ultimate award of Life Membership bestowed upon you, just like Joel did this year!

Off the field, the Club is very fortunate to boast what I believe is arguably the best Board in our 139 year history. It is an absolute pleasure to work with a group of quality, experienced, people, all of whom are so passionate about our Club.

It is a largely thankless task, but all of them do a mountain of work behind the scenes, so I'd like to acknowledge each of them;

David Gainsford

One of the Club's greats who is such a wonderful asset to our Board. Rarely a day passes, where



our Deputy President is not contributing something to our Club!

Steve Beatty

Without doubt the best Honorary Secretary in Sydney Grade Cricket. Steve has now retired after a very successful business career, so we've assured him there's always plenty more work for him at the Club if he wants it – although not sure if he can fit anymore in!

Scott McLachlan

An absolute professional as our Honorary Secretary. Not only does Scotty ensure our Club is fiscally sound and provide state of the art financial reports, but he contributes so much more around the Club. He was a worthy winner of the Keith Marks Clubman of the Year.

Joel Mason

As mentioned above, only fitting that Joel received Life Membership, as he continues to devote so much time to our Club as our Business Manager.

John Warn

We are fortunate to have the Chairman of Cricket NSW on our Board. It's been amazing watching Warny's career grow over the past 10 years and he is a valuable contributor to our Club as our SCA and CNSW delegate.

Ross Denny

Roscoe has done a terrific job as Pathway Manager over the past few years and is now moving into the very important role of Women's Cricket Manager, as the Club breaks new ground by entering a team in the Under 17 Brewer Shield this season.

Mick Trevaskis

Another successful businessman whom we are very fortunate to have on our Board. Mick is CEO of Device Technologies and has an incredible passion for our Club. He has also provided career opportunities for several people from our Club.

Adam Gummer

As the youngest member of our Board, he has impressed as all in his role a manager of Club events and also as our SCA Delegate with Warny. Has the potential to become one of our top administrators!

Tim Cruickshank

This was Tim's first year on the Board and it was terrific to have a 1st Grade premiership captain join us with his valuable input. Tim took on the Community Manager role and also joined the Coaching staff, doing a terrific job as PG's Coach this season.

Roy Vumbaca

This was also Roy's first year on the Board and another who has made an impressive and important contribution in his first year, in a diverse role across Clothing, Coaching and also setting up some new templates that will be very beneficial for us next season.

So from a President's perspective, I could not possibly ask for a better group of people to be responsible for the Management of our Club. Well done to you all!

I look forward to the 2017-18 season with great excitement and the knowledge that our Club is in a great place right now. Good times ahead!

Andrew Fraser Honorary President 2016/17 Parmice CRICKE

Secretary's Report

To the wider cricket community involved with Manly Warringah District Cricket Club, the board has the pleasure in submitting the 139th Annual Report, including the financial statements, covering the 2016/17 cricket season.

The club entered teams in the five Sydney Grade competitions, along with the First Grade Limited Overs and T-20 competitions, the Poidevin-Gray and AW Green Shield competitions.

The Club had 3 teams contesting finals – 2nd Grade, 4th Grade and PG's. Each bowed out in the quarter final, all games were weather impacted.

MWDCC ran 6th in the club championship.

These facts indicate a good season, but it needs to be stated that all teams were in contention for the finals going into their last games! The coaching staff believe in the club playing-roster, especially with the elite young talent progressing through our system.

Part of the mandate as a Cricket Australia Premier Club is to develop and nurture elite talent.

- Steve O'Keefe excelled when playing for the club, and represented Australia in 6 more test matches.
- Jackson Bird also flew the Manly Colours in an additional 3 test matches for Australia.
- Jay Lenton represented NSW in the Sheffield Shield and had an excellent debut in the BBL with the Sydney Thunder.
- Aiden Bariol, Jack Edwards and Isaiah Vumbaca represented NSW U/17, with Jack going further to play for the Australian U/17's. Continuing his fine form he was selected in the Australian U/19's.

Oliver Davies played for the Australian U/16 side.



travelsim

- Ben Watts and Jake Osborne, two of our Green Shield players, represented NSW U/15's.
- Shawn Bradstreet was the Sydney Thunder assistant coach, and assistant coach for the Lahore Qalandars in the Pakistan T-20 league.
- Bob Rollins was honoured by NSW Sport , receiving the Distinguished Long Service Award to cricket

Our coaching staff and structure is regarded as the best in Sydney Premier Grade Cricket, and all are to be congratulated on their dedication and excellence during the season. A great group headed by Shawn and Phil Marks, including Tim Cruickshank, Bob Rollins, Dave Gainsford, Roy Vumbaca, Gavin Fletcher and Dave Gardiner

Chris Hynes again was at the helm directing selections, blending youth with experience and supporting all our captains.

Along with our two new captains in Green Shield and PG's, Jack Ritchie took on the role captaining 2nd grade, leading them back to the finals and winning the Captain of the Year award. All our captains are dedicated and tireless. It is remarkable the amount of work they do off the pitch, and the expectation on them when playing is considerable. The club can be very proud of the leadership of this group.

Our Club Captains worked tirelessly and at times were an inspiration - well done Billy D'Arcy and Matt White.

Our Pathway program is exceptional and continues to develop players for our grade club and Warringah Cricket Club - our sister club in the



Shires competition. The program is extremely well run by our pathway executive group. Casting an eye towards the future, the following is a summary of the Manly Warringah Junior rep team performances in 2016/17.

• 6 teams were entered in the DCA boy's competition. 5 were finalists

• 6 IDCA boy's teams excelled – winning three premierships and the overall Presidents Cup

• 2 teams were entered in the DCA girl's competition for the first time, and performed admirably. MWDCC intends building on this foundation entering a women's Brewer Shield (U/17) side in the 2017/18 grade competition.

Eighty Four players donned the Waratah's cap in 2016/17. Eight of these players qualified for their official MWDCC playing number, and we had three players earn their Baggy Blue debuting in first grade. The new playing numbers are listed below.

Our volunteers are the core of the club. Simply, we would not function without their contributions.

- Our scorers Geoff Rogers, Gordon Currie, Don Sellin and Langdon Gould.
- Our Team Managers Michael Shepherd (Juice), Will Harding and Dave Gardiner.

• Our Ground Managers Todd Harper and Al Wright.

travelsim

• Our communications group – run by the players, headed by Joel Mason and Sam Weber. Well done to all of you on exceptional work.

• Ian Bird for all the great photographs.

• Ted Lindsay for helping in our community events.

This is to name but a few. Thank you to every one of the vast number of people who gave up their time.

It has been a pleasure to serve on our board for another season, and I would like to thank every member for the contribution of countless hours dedicated to successfully running the club. Frase, another academy award winning performance as leader, and special mention to Clubman of the Year – Scott McLachlan, a very worthy recipient.

My final applause goes to Joel Mason, voted in as a Life Member of MWDCC. This honor is richly deserved for all the hard work Joel has contributed over a long career with the club, on and off the field.

Steve Beatty Honorary Secretary 2016/17





Joel Mason – 49th Life Member

Joel Mason became a Life Member of the Manly Warringah District Club (MWDCC) on the 20th May 2017, becoming MWDCC's 49th Life Member in our 139 year history.

Joel joined the Club as a 15 year old playing Green Shield in 1997. He made his 5th grade debut that same season. Over the 20 years of playing with MWDCC, Joel was a top order batsman who accumulated 5,522 runs including 4 centuries and 23 half centuries with a highest score of 150. Joel still plays the occasional game to this present day. Whilst a Premiership escaped Joel, he did play in two Grand Finals and was a part of five Club Championship wins.

Joel's achievements off the field are equally as impressive. Joel's first role off the field was Club Captain during the 2007/08 season and he quickly showed signs of being a leader. Joel now holds a position on the Executive Board of MWDCC. His roles have included the management of Social Media within the Club where we are now considered the digital leaders amongst the SCA. Joel is also Sponsorship Manager and has done a great job sourcing and servicing the Club's sponsor partners.

Joel's passion and enthusiasm for the Club is of the highest order and is something that is admired by everyone at MWDCC. Joel is highly respected by not only the playing group, but also those in the wider Manly Warringah Cricket Community.

He is a very worthy recipient of this prestigious award.





A prepaid funeral is fixed at today's price, protecting you from inflation.

Since 1995, Ann Wilson Funerals has known the importance of planning ahead.

We understand our community and its families' needs at a time of loss.

By prearranging and prepaying a funeral at today's prices, you will be helping your family during an emotional time.

Contact us to discuss the advantages of prearranging a funeral with experienced, caring people you can trust.



Mona Vale 9979 5978 | Dee Why 9971 4224

annwilsonfunerals.com.au



International and First Class Representatives

	TEST PLAYERS	NSW	Name	Debut
	Australia	118	P C Charlton	21/12/1888
1	S M J Woods	161	F M Ridge	14/12/1895
2	P C Charlton	216	W R McIntyre	15/12/1905
3	R B Minnett	217	F S Middleton	15/12/1905
4	J M Gregory	223	H Whiddon	06/12/1907
5	A Mailey	233	J E Hodgkinson	12/12/1908
6	K R Miller	243	R V Minnett	11/12/1909
7	R A Saggers	244	J A Randell	11/12/1909
8	J W Burke	267	A Mailey	08/11/1912
9	G F Rorke	278	E A Bull	06/02/1914
10	P I Philpott	304	J M Gregory	19/11/1920
11	G Thomas	326	R A Bubb	22/11/1924
12	P M Toohey	328	L W Gwynne	22/11/1924
13	K J Wright	344	F S Cummins	26/12/1925
14	G R Beard	438	R A Saggers	13/01/1940
15	M G Bevan	441	B A Cook	15/11/1940
16	G R Robertson	442	V Trumper (Jnr)	15/12/1940
17	P Wilson	464	T F Brooks	01/01/1947
18	S Clark	467	K R Miller	24/10/1947
19	J Bird**	471	A K Walker	26/11/1948
20	S O'Keefe	472	J W Burke	10/12/1948
		497	P I Philpott	01/01/1955
		507	G F Rorke	22/11/1957
	England	508	G Thomas	22/11/1957
1	C W J Athey	515	R S Taylor	29/01/1960
2	P Jarvis	521	T H Lee	29/12/1962
3	D V Lawrence	525	B A Rothwell	01/01/1964
4	J E R Gallian**	551	M B Pawley	08/11/1969
		569	P M Toohey	25/10/1974
4	West Indies	571	G R Beard	14/11/1975
1	A L Kallicharran	602	M D O'Neill	22/10/1982
		612	P H Marks	17/02/1984
4	T20 INTERNATIONAL	626	G R Robertson	12/02/1988
1	S N J O'Keefe (Aust)	631	S B J Whitfield	09/02/1989
		636	M G Bevan	16/11/1990
	Test Umpires	649	C A Glassock	02/11/1994
1	T F Brooks OAM - 24 Tests	667	M J Phelps	20/10/1998
		670	S D Bradstreet	11/12/1998
4	Interstate and Overseas First Class Players	678	J M Heath	17/12/1999
1	Kevin Wright (SA & WA)	691	M A Cameron	23/01/2003
2	Adam Crosthwaite (VIC & SA)	698	S N J O'Keefe	18/11/2005
3	Nathan Buck (Leicestershire UK)	721	T Cruickshank	29/10/2010
4	Jackson Bird (TAS)**	737	J Lenton	06/11/2015
5	James Munting (SA)**			
6	Cameron Merchant (Nth Districts, NZ)**			
7	Logan Weston (Leeds/Bradford MCCU)**			

** Note: Manly Junior Interstate/overseas



Champagne Cricketers

BATTING

Score	Name	Grade	Round	Opponent
109	Aiden Bariol	PGs	Round 1	Gordon
103*	Adam Crosthwaite	1st Grade	Round 4	Penrith
154	Jarrod Rawlings	1st Grade	Round 5	Sutherland
120	Billy Darcy	2nd Grade	Round 5	Sutherland
101*	Logan Weston	2nd Grade	Round 5	Sutherland
144	Aiden Bariol	3 rd Grade	Round 5	Sutherland
100*	Dan McKenna	4 th Grade	Round 5	Sutherland
195	James Crosthwaite	1st Grade	Round 6	North Sydney
113	Billy Darcy	2 nd Grade	Round 6	North Sydney
112	Ollie Davies	3 rd Grade	Round 6	North Sydney
113	Matt Brewster	5 th Grade	Round 6	North Sydney
111	Cameron Merchant	1 st Grade	Round 7	Sydney
105	Ryan Farrell	1 st Grade	Round 8	Parramatta
103*	Mickey Edwards	5 th Grade	Round 11	Randwick-Petersham
100*	Will Outred	5 th Grade	Round 11	Randwick-Petersham
109	Ahillen Beadle	1 st Grade	Round 12	St George
139	James Crosthwaite	1 st Grade	T20 Rnd 4	UNSW
110*	Jay Lenton	1 st Grade	T20 Rnd 6	Illawarra

BOWLING

Figures 5 for 27 5 for 60	Name Brad Wilson Ahillen Beadle Michael Councell	Grade 5th Grade 1st Grade 5 th Grade	Round 1 Round 2	Opponent Eastern Suburbs
	Ahillen Beadle	1st Grade		
5 for 60			Round 2	Doplectown
	Michael Councell	Eth Grada		Bankstown
5 for 15		5 Graue	Round 2	Bankstown
6 for 84	Joe Graham	2 nd Grade	Round 3	Sydney University
7 for 148	Joe Graham	1 st Grade	Round 5	Sutherland
5 for 67	Sam Alexander	3 rd Grade	Round 6	North Sydney
5 for 60	Michael Councell	5 th Grade	Round 6	North Sydney
5 for 54	Michael Visser	2 nd Grade	Round 7	Sydney
5 for 8	Ben Watts	Green Shield	Round 5	Fairfield-Liverpool
5 for 23	Sam Gainsford	2 nd Grade	Round 9	Western Suburbs
5 for 44	Glynn Archer	2 nd Grade	Round 9	Western Suburbs
5 for 11	Brad Wilson	4 th Grade	Round 10	Campbelltown
9 for 54	Steve O Keefe	1st Grade	Round 10	Campbelltown
5 for 33	Michael Visser	1st Grade	Round 10	Campbelltown
5 for 43	Taylor Beatty	2nd Grade	Round 11	Randwick-Petersham
6 for 68	Sam Alexander	3 rd Grade	Round 11	Randwick-Petersham
5 for 36	Ben Watts	5 th Grade	Round 11	Randwick-Petersham
5 for 64	Ahillen Beadle	1 st Grade	Round 12	St George
5 for 82	Joe Graham	1 st Grade	Round 12	St George
5 for 31	Michael Visser	1 st Grade	Round 13	Fairfield-Liverpool
5 for 20	Ryan Bishop-Perrett	3 rd Grade	Round 15	Hawkesbury
5 for 27	Jack Edwards	PGs	Round 4	Sydney



2016/17 Major Award Winners

1st Grade:	Batting Award: Ahillen Beadle – 567 runs @ 51.55
(Min 300 runs and 15 wkts	Bowling Award: Ahillen Beadle – 23 wickets @ 17.91
2nd Grade:	Batting Award: Logan Weston – 376 runs @ 62.67
(Min 300 runs and 15 wkts)	Bowling Award: Tom Kaye – 18 Wickets @ 16.00
3rd Grade:	Batting Award: Will Wolter – 343 runs @ 26.38
(Min 300 runs and 15 wkts)	Bowling Award: Warren Evans – 21 Wickets @ 12.62
4th Grade:	Batting Award: Adam Gummer – 312 Runs @ 31.20
(Min 300 runs and 15 wkts)	Bowling Award: Ben Falconer – 20 Wickets @ 14.10
5 th Grade:	Batting Award: Will Outred – 394 Runs @ 39.40
(Min 300 runs and 15 wkts)	Bowling Award: Glyn Archer – 18 Wickets @ 14.56
Poidevin-Gray:	Batting Award: Sam Gainsford – 312 Runs @ 62.40
(Min 125 runs and 8 wkts)	Bowling Award: Jack Edwards – 12 Wickets @ 12.00
AW Green Shield:	Batting Award: Jake Osborne – 195 Runs @ 39.00
(Min 125 runs and 8 wkts)	Bowling Award: Luca Franks – 11 Wickets @ 9.91

Note: Award in each grade is based on the best average

Captain of the Year:	Jack Ritchie
Spartan Sports Players' Player:	Isaiah Vumbaca
Most Dismissals by WK:	Aiden Bariol
Bob Lind Junior Player of year:	Joe Graham
Senior Player of year:	Ahillen Beadle
Don Sellin 3 rd Grade Award:	Ryan Bishop-Perrett
Langdon Gould Scholarship:	Ollie Davies
President's Award:	Todd Harper
Gary Flowers Most Improved Player:	Aiden Bariol
George Lowe Medal:	Mickey Edwards
Keith Marks Memorial Trophy (Clubman of Year):	Scott McLachlan



Representative Players 2016/17

NSW	Stephen O'Keefe Jay Lenton
NSW 2 nd XI	Jay Lenton
Sydney Sixers	Stephen O'Keefe Mickey Edwards
Under 15 NSW Academy	Ben Watts Jake Osborne
Under 16 Australian XI	Ollie Davies
Under 17 NSW	Aiden Bariol Jack Edwards Isaiah Vumbaca
Under 17 Australia	Jack Edwards Aiden Bariol
Under 19 Australia	Jack Edwards

Player Milestones and Records

1st Grade

Ahillen Beadle	3,000 runs
Jay Lenton	2,000 runs
James Crosthwaite	1,000 runs
Ahillen Beadle Michael Visser	150 Wickets 50 Wickets
Adam Crosthwaite	150 catches
Cameron Merchant	50 catches

Note: T20 stats for all years are included in 1st grade numbers as SCA determined that T20 stats should be includes as official 1st grade stats for all years and updated retrospectively. In previous Annual Reports only some T20 years were included in 1st grade stats. They have always counted as part of "All Grade" statistics.

All Grades

Aidan Baker	5,000 runs
Ahillen Beadle	3,000 runs
Jarrod Rawlings	3,000 runs
Ross Trewartha	3,000 runs
Jordan Daly	2,000 runs



Billy D'Arcy Jay Lenton Logan Weston	2,000 runs 2,000 runs 2,000 runs
James Crosthwaite Will Outred Arshdeep Virdi Michael Visser	1,000 runs 1,000 runs 1,000 runs 1,000 runs
Warren Evans	750 Wickets
Dylan Marshall	200 Wickets
Sam Alexander Ahillen Beadle	150 Wickets 150 Wickets
Taylor Beatty Ben Falconer Jacob Graham	100 Wickets 100 Wickets 100 Wickets
Ryan Bishop-Perrett Isaiah Vumbaca Matty White	50 Wickets 50 Wickets 50 Wickets
Adam Crosthwaite	150 Catches
Max Burgess Luke Edgell	50 Catches 50 Catches
Mickey Edwards & Will	198 – 5 th Grade 4 th Wicket Par



Wicket Partnership





Leading Batting Averages 2016/17

Minimum of 300 runs

Position	Name	Matches	Inn	N/O	100s	50s	HS	Runs	Avg
1	Ahillen Beadle	17	15	4	1	2	109	567	51.55
2	Jay Lenton	14	12	2	1	5	110*	446	44.60
3	Jarrod Rawlings	15	16	2	1	2	154	605	43.21
4	Oliver Davies	13	10	2	1	1	112	331	41.37
5	Adam Crosthwaite	18	19	2	1	5	103*	686	40.35
6	James Crosthwaite	18	19	1	2	2	195	717	39.83
7	Cameron Merchant	13	12	4	1	0	111	316	39.50
8	Billy D'Arcy	16	18	3	2	3	120	545	36.33
9	Logan Weston	19	16	3	1	2	101*	457	35.15
10	Aiden Bariol	14	14	2	1	2	144	419	34.91

Leading Bowling Averages 2016/17

Minimum of 15 wickets

Position	Name	Matches	Overs	Mdns	Runs	Wkts	Avg	5 WI	BB
1	Stephen O Keefe	3	65.5	20	128	15	8.53	1	9 for54
2	Warren Evans	15	105	33	265	21	12.62	0	4 for12
3	Alexander Bain	14	97.1	27	219	16	13.69	0	4 for15
4	Jacob Graham	13	109	22	263	18	14.61	0	4 for29
5	Glynn Archer	13	120.1	20	378	25	15.12	1	5 for44
6	Tom Kaye	15	100	22	288	18	16.00	0	4 for 24
7	Ben Falconer	16	111.1	14	374	22	17.00	0	4 for 43
8	Brad Wilson	15	147.2	36	416	23	18.09	2	5 for 11
9	Ahillen Beadle	17	126.4	15	541	29	18.66	2	5 for 60
10	Dylan Marshall	14	171.4	47	568	28	20.29	0	4 for 45

Please Note: Above stats includes T20 stats but does not include PG's or Green Shield.





Club Coach's Report

This season started with it challenges with Manly Oval out of Action for the first few months of the season and our top grades starting at an under par Grahams Reserve. We also had issues with the turf practice wickets at our training facilities and we didn't get to use them until well into the season.

To the clubs credit we all rallied and got on with the job and got stuck into the season with a great attitude. A huge thanks to Gene Ngamu and Green Options for the terrific work to get all our facilities up to standard so quickly after taking over the grounds. Grahams Reserve after Xmas was a picture and the best it's been for many a decade.

Our players went through a very hard preseason that had included two months of hard yards at chocolate box gym in which the boys worked hard together as a group and bonded beautifully as a club.

To add to that we had identified that we needed to improve our fielding and the boys responded by jumping into the fielding sessions which were run professionally by our new recruit and addition to our coaching staff Roy Vumbaca and our club stalwart Dave Gardner.

I believe the preseason set us up nicely for a big season.

We were lucky to have an excellent coaching panel and it had a familiar look to the previous season with the only change to our structure being the addition of Roy.

Phil Marks was once again the other head coach at the club and had a big role in developing our newly groomed first graders Joe Graham, Jake Carden and Jack Edwards. I believe there transition into first grade cricket was made so much easier with having such a seasoned Campaigner like Skid around and nurturing them every step of the way.

I know it was a proud moment for Skid when Joe Graham made his First Grade debut as a spinner. 2 years earlier he had seen the promise with Joe mucking around in the nets with his off spin. A lot of hard work and dedication paid off and it was great to see Joe take 7 wickets on debut. I'd also like to thank Skid for stepping up



to the plate over the couple of months when I was away with my commitments with Sydney Thunder and Lahore Qalandars this season.

Tim Cruickshank did another great job with the PGs side and was unlucky to not progress deeper into the final series with his side. His relationship and mentor role that he had with the skipper Sam Gainsford played a huge role in Sam leading from the front and they were a great package together. Tim also played a big role in the preseason running batting sessions for the batters that had them all heading into the season in good nick.

Bobby Rollins did some amazing work again with our batsman. Starting with the batting sessions that he ran with Tim Cruickshank in preseason. Bobby continues to work hard on all our batsman's techniques and with his subtle advice has had great results with all our players ranging from our seasoned first graders right down to our young juniors coming into grade cricket. Bobby was regularly seen around the grounds watching his boys out in the middle and felt every one of their ups and downs throughout the season. One thing I do know is that Bobby was very happy with the progress and work that some of our tail enders made with him this year and it was great to see the like of Josh Wigney and Sam Alexander improve so much with the bat.

Gavin Fletcher (Fast Bowling) and Steve Whitfield (Spin Bowling) both backed up again this year and continued to mentor our bowlers in the club. Both Our bowling groups are blessed to have such wonderful coaches with so much experience.

AS mentioned earlier we were lucky to have Roy Vumbaca and Dave Gardner looking after our fielding this year. I know the playing group loved the variations in drills and both coaches enthusiasm at training. I also believe playing a role in the game day



warm ups helped the players prepare as well as any other teams around.

Last but not least I would like to acknowledge the great work by Alan Mantle (CNSW) and thank him for his continued support of all our players. The mental side of cricket is huge and Alan is the best in the business.

On the field we showed a lot of promise but didn't quite nail the season in any grades.

2nd grade, 4th Grade and PGS all making the finals and bowing out in the first week. Yes weather played a part but we just didn't nail it and hopefully we can all learn from this year's experiences.

First grade missed out on finals in all three competitions, I know skipper Adam Crosthwaite was disappointed to miss the finals but I believe the platform has been laid for this coming season. Crossy really backed our young players coming into 1s and the club will see the rewards in the coming seasons. We did have our challenges this year with three of our fast bowlers out for most of the season due to injury, But there was plenty of positives with youngsters Joe Graham, Jake Carden and Jake Edwards all making their debuts in First grade. Our Batsman scored some brilliant hundreds throughout the season, but mixed it with horrible collapses and the lack of consistency really hurt us. I do think the squad will be better for the year we had and hope it can be a driving force behind us working hard to play in finals cricket again after not making the finals for the last two years.

Second grade had a very good season under new skipper Jack Ritchie. This side showed so much promise and made huge improvements throughout the season. Unfortunately the weather got the better of us in the Quarter Final but the ground work for next season and the development of our young stars coming through was there for all to see.

Third grade side started the season well under skipper Warren Evans on the back of some very good individual performances. Unfortunately the season did fall away as the year went on with the side not really playing to its potential and it showed with the side finishing 7th. Fourth grade had another solid season making the finals, but were knocked out in week one without a ball being bowled. The side was on the rise as the season progressed and Skipper Max Burgess can be proud of what the side achieved.

travelsin

Fifth Grade was again Captained by former NSW second eleven player Simon Waddington. Our kids are very lucky to have been led by such a great bloke and also to have a Captain that has always looked after the players with the clubs long term goals in mind.

We finished the Club Championships placed 6th finishing 139 points behind first placed Northern Districts. When you consider that 120 points is a full round of wins across the 5 grades it shows we were close. I believe if we can improve as a club by 10% this coming season we will be right in the mix again next season. We do pride ourselves on the Club Championship and it's defiantly something we will be focused on again next year.

Individual performances were strong again, particularly with the bat and as a club we managed to score a total of 18 centuries. In the bowling department we took five wickets in an innings on 23 Occasions.

To all our support staff including Alan Wright, Todd Harper, Michael Shepheard, Will Harding and Tom Kelly thanks sincerely for all your assistance at training and at the games, the players and coaching staff love having you guys around.

To Chris Hynes our Chairman of Selectors, Thanks again for all your hard work. We all appreciate the time and effort you put in.

To all of our captains, thank you for all your hard work this season it's been enjoyable working with you all.

Finally to our board, thank you for your support again this season. It's great to work with such a well organised and motivated group.

Shawn Bradstreet Head Coach 2016/17

1st Grade Report

Competition	Position	Team	Ρ	W2	W1	D	L1	L2	Wkts Lost	Runs For	Wkts Taken	Runs Agst	Points
2 Day	9 th	Manly-Warringah	15	1	6	1	7	0	102	3,160	129	3,775	46
1 Day	13 th	Manly-Warringah	4	0	2	0	2	0	27	748	34	802	12
T20	6 th	Manly-Warringah	4	0	2	0	2	0	14	723	27	601	12

Note: 1 Day stats are also included in the 2 day numbers

Congratulations this year goes to Sydney University for taking out the First Grade competition, Penrith for winning the One day competition and Northern Districts for winning the T20. All three of these clubs deserve the accolades of a great season.

A year that we battled and got close but unfortunately a year with no finals. In saying this I still strongly believe this was a successful season. If you take key fast bowlers out of any side in the competition you could expect to struggle. This was a big task and one that our guys stood up to. For the second year in a row we went into the last game of the season with a chance to make finals. Again we fell short but the boys gave an outstanding effort all season. We learnt to fight and have played some youth in first grade which will only make things brighter for the Manly cricket future. I still strongly believe the club and this first grade side are heading in the right direction and in the next few seasons will create opportunities for titles.

As for our Players we had some excellent individual performances, seasons and milestones.

James Crosthwaite

A very nice year by James this season including two brilliant hundreds of varying speeds. 195 against North Sydney where James batted 2 and a half sessions and facing 230 odd balls. Followed up a week later by with a brutal display of 139 off 71 balls against UNSW in the T20 competition. James scored the most runs in first grade and when he gets himself in he is as dominant as anyone. We all still believe there is opportunity for higher honours for James and I hope he continues his Dominance for Manly for years to come. Well done on a big year James and we all hope to see you pass 1000 runs in a season in the coming years.

Logan Weston

Logan's first year back at the club has seen him fight very hard to get back into the first grade side. He has had to work hard and showed great commitment and fight to be dropped back to 2nds and fight hard to get back into first grade through excellent performances. To finish the year as the opening batsmen in first grade is a huge achievement. Well done Logan and I hope you keep working hard to make that spot your own for many years to come.

Jarrod Rawlings

Jarrod had an outstanding start to the season with the highlight an amazing 154 off 291 balls against Sutherland helping the team to 400. A 600 run season is excellent and to average over 40 is a brilliant season across first and second grade. The challenge to Jarrod is to keep working hard and to nail down the first grade position with consistent scores. To be the rock of this club at the top of the order for years to come should be the focus moving forward. Well done Jarrod on great season.

Jay Lenton

Jay had a very impressive season as he continues to push to be the NSW number 1 keeper. A strong season for Manly with over 600 runs, this to add with his NSW second XI runs and his stint in Green with the Sydney Thunder made everyone at the club very proud. I know everyone involved with Manly would agree how comfortable Jay looked at Big Bash level and we hope it continues for many years. Jay is a leader both on and off the field with Manly and his 100 against Illawarra was a highlight as he systematically destroyed them. Well done Jay on another successful season, keep putting in the yards as they pay off in the end.

Ahillen Beadle

The great AB, what a year again... Batting average of 51.55 and a bowling average of 18 is an outstanding



port **travelsim**

season in anyone's books. A brilliant 109 against St George was the batting masterclass we have come to expect from him, then to back it up with 5/64 in the same game is another level entirely. AB played varying roles throughout the year but no matter what he was doing, like always, he did it with class. It's such a luxury that we at Manly have become used to having a class act like AB at our club. Every one of us watch in awe when AB gets going and we hope it continues for many more years at Manly Oval.

Cameron Merchant

We asked Cameron to play a senior role to anchor our batting line up and he did it perfectly. Always putting the team's needs in front of his own and adapting his game for what was needed. It's a very difficult position to master and Nappa has found a way to do it. Another 100 against Sydney putting him in reaching distance of the most all-time 100's for the club. Cameron stepped in as Captain over the season and showed his leadership and the respect the side and the club has for him is enormous. Well done Cameron on another stellar season.

Ryan Farrell

Ryan took an opportunity thrown at him this season against Parramatta to open the batting against a good attack and he made the most of it, registering his first 1st Grade 100. It was a moment no one playing that day will forget in a hurry. I have no doubt it's the first of many for Ryan as he turns himself into a consistent match winner. Ryan's improvement and willingness to learn has been outstanding over the season and I have no doubt that it's going to be the making of a very successful career. Ryan was our best fielder in the first grade set up and his understanding of his bowling has the potential to turn Ryan into a very good 3 dimensional player. Well done on an excellent season Ryan keep working on every part of your game.

Jack Edwards

Jack has played a lot of cricket this season and to see what he has done at an underage representative level for both NSW and Australia has been very exciting to watch for all involved in cricket at Manly. It is a very exciting time anytime you see a young man at 16 make his first grade debut. Jack showed great signs that we have a player for the future, he had glimpses where we saw just how good he was with both bat and ball. The challenge for Jack moving forward is to stay focused and disciplined with his game to turn himself from a dominant junior to a serious senior cricketer. This takes time and at 17 years old Jack has this on his side. A big pre-season ahead for you Jack keep pushing yourself to the maximum.

Taylor Beatty

Taylor competed as hard as anyone this year and had to fill roles that he wasn't accustomed to at first grade level. Often taking the new ball and being asked to attack without leaking too many runs. A difficult task and one that Taylor took head on. Taylor bowled on flat wickets against the best batters in the state and did an excellent job. Taylors batting really started to come good at the back end of the year. With a continued focus on all aspects of his game, Taylor can push for the all-round tag that we all know he can be in first grade.

Michael Visser

Viss was asked to lead the attack for the majority of the year and he competed and bowled beautifully. Without express pace, on flat wickets against the best batters in the state Viss kept us competitive. His ability to bowl long spells and to build pressure was outstanding. Viss was dropped back to 2nd grade throughout the season and his answer was to take it on the chin and perform. He did just that dominating 2nd grade and earned his spot back. It showed his character, his determination and what makes him so great for this team. Well done Viss on another great year.

Joe Graham

Joey making his debut and keeping his spot through his performances was perhaps our best story of the year. To debut against Sutherland and to bowl us to a win on a good wicket was outstanding. To take the responsibility in his first game and to be trusted to bowl at the death in a tight contest is something we will all remember. Joey bowled 34.2 overs and took 7/148 on debut to win the game by 13 runs. It was the best debut I have seen and one of the greatest debuts in Manly Cricket history along with Sydney grade cricket history. Joey grew in confidence and the way he thinks about his bowling is exciting for the future. Well done Joey, keep working hard and learning.

Jake Carden

Another exciting 1st Grade debut season for the club. Jake came into the team after consistent

ST. IST. IST.

performances in 2nd grade, with a great ability to build pressure with the ball. As a youngster Jake's knowledge of his game and his plans are outstanding. He knows what he can do and he does it for long periods. It has been a great challenge for Jake taking his game up a level and he has done extremely well. Jake has a big challenge moving forward to turn himself into a 3 dimensional first grade player. His batting is coming along very well and he hits the ball as clean as anyone. The key for Jake is to continue to put time and effort into all 3 aspects of his game to be consistent at first grade level. Well done Jake, keep working hard and putting in the effort.

Matty White

Matty White was asked to carry the load in regards to the fast bowling throughout the year. He bowled aggressively and fast which made him a handful for the opposition. His white ball cricket was sensational for us at times throughout the year and his death bowling was key in big moments. Matt bounced between 1st grade and 2nd grade always putting the club above himself. It's a hard job when you are asked to chop and change throughout the year between teams but his energy and competitiveness was always huge in any team he played. He wears his heart on his sleeve and bleeds blue for the club. As club captain he was excellent and his efforts to bowl fast for long periods of time were not lost on his teammates. Well done mate on a big year, keep pushing to do what you want to do with your cricket.

Matt Alexander

Although lost out to injury at the back end of the season Matty A had a big impact when he played. For the second year in a row, his T20 numbers were outstanding both for our team and within the SCA. Unfortunately injury hit and Matt missed the second half of the season. We all look forward to a fit and firing Matty A to return. Matt needs to keep hitting balls and working on his batting as his hitting is as clean as anyone's. Good luck Matt on the recovery and can't wait to see you back and firing.

Sam Gainsford

Sammy Gainsford has been a feature over the last few seasons in our one day and T20 sides. His ability to bat, bowl and field makes him the perfect utility in one day cricket. The challenge for Sam is to force his way into first grade permanently with strong performances and consistency. The way he led the PGs side this year showed his leadership abilities. The responsibility he took with that team showed the club that we have a special player on our hands. In the back end of the season Sam stepped up the order in second grade and continues to put pressure on the first grade squad in 2 day cricket. Keep working on every part of your game Sam and the reward will come.

travelsim

Steve O'Keefe

Throughout the season we had an injection from Stephen O'Keefe, which we always enjoy. S'OK had a great season in NSW colours and his inclusion in the test squads is a huge buzz for all involved at the club. When SOK decided to pull out of the big bash and concentrate on red ball cricket for the summer Manly were huge winners. His bowling performance against Campbelltown is now Manly history. SOK took 9/54 off 30 overs and took the catch to dismiss the only batter he didn't get out. Well done on another successful season SOK, we all love when you put on a Manly hat.

We have two great men who have been hit with injuries that ruined their seasons. Two guys who are a big part of this club and the first grade side, Nick McLachlan and Mickey Edwards. Injuries happen to fast bowlers and that is always the case but for Mickey it's his 2nd year in a row where injury has taken him down. As for Nick missing the whole year with an elbow injury is horrible for both guys. The way they have carried themselves through the season is testament to them as individuals. Both playing lower grades through the season to assist and work on their batting was great to see. We look forward to having them both back and fit in the coming seasons.

To our coaching staff Shawn and Phil thank you so much for the year. It was a huge thrill for the playing group when Shawn went to the Pakistan Premier League, we always knew he was a special coach and now world cricket is seeing this. Well done coach. In Shawn's absence it was outstanding to have a coach of the caliber of Skid to take over the head coaching responsibilities. Thank you and well done Skid. We have amazing support staff and assistant coaches that it makes life very easy getting to training and games and things always being under control. The whole coaching staff are outstanding people who have so much knowledge on the game. As a playing group we never take this for granted and we understand how



lucky we are to have the people who are around for us. A huge thank you to our coaches you guys are all outstanding.

To Andrew Fraser and the board thank you all for the work that you have done for the club and for this side. The Manly cricket club is in amazing hands with the board that we have. Thank you from all of our players for the work that you guys put in to making it so enjoyable to come to cricket and play the game we love. Frase you have been a 'Lion' and like always and we appreciate the work and time you put in year after year.

Enjoy the off season and we will see you back next year ready to fight and win for this great club.

Go Manly.

Adam Crosthwaite 1st grade captain 2016/17





1st Grade Batting Statistics

Position	Name	Matches	Inn	N/O	100s	50s	HS	Runs	Avg	Ct/St
1	James Crosthwaite	18	19	1	2	2	195	717	39.83	11/1
2	Adam Crosthwaite	18	19	2	1	5	103*	686	40.35	16
3	Ahillen Beadle	17	15	4	1	2	109	567	51.55	8
4	Jay Lenton	14	12	2	1	5	110*	446	44.60	15/6
5	Jarrod Rawlings	8	9	1	1	1	154	338	42.25	6
6	Cameron Merchant	13	12	4	1	0	111	316	39.50	6
7	Ryan Farrell	18	14	3	1	0	105	302	27.45	8
8	Logan Weston	10	7	0	0	0	19	81	11.57	4
9	Taylor Beatty	15	7	3	0	0	30	64	16.00	6
10	Jack Edwards	8	6	1	0	0	19	48	9.60	3
11	Jake Carden	9	4	0	0	0	24	41	10.25	0
12	Stephen O Keefe	3	1	1	0	0	39*	39	N/A	2
13	Matty White	10	2	0	0	0	19	19	9.50	2
14	Matthew Alexander	12	4	0	0	0	11	17	4.25	3
15	Sam Gainsford	5	2	1	0	0	12*	13	13	1
16	Michael Visser	12	5	2	0	0	6	10	3.33	2
17	Joseph Graham	12	4	3	0	0	4	7	7.00	2
18	Mickey Edwards	3	2	1	0	0	5*	6	6.00	0
19	Jack Ritchie	1	1	1	0	0	1*	1	N/A	0

1st Grade Bowling Statistics

Position	Name	Matches	Overs	Mdns	Runs	Wkts	Avg	5 wkts	BB
1	Ahillen Beadle	17	126.4	15	541	29	18.66	2	5 for 60
2	Joseph Graham	12	162.2	22	676	27	25.03	2	7 for 148
3	Michael Visser	12	157.1	24	631	21	30.05	2	5 for 31
4	Taylor Beatty	15	110.2	16	509	19	26.78	0	4 for 67
5	Matthew Alexander	12	112	14	495	17	29.11	0	3 for 22
6	Stephen O Keefe	3	65.5	20	128	15	8.53	1	9 for 54
7	Matty White	10	83	7	455	11	41.36	0	4 for 47
8	Jake Carden	9	79.3	18	243	7	34.71	0	3 for 42
9	Ryan Farrell	18	35.5	1	214	4	53.5	0	3 for 35
10	Mickey Edwards	3	18.2	3	60	2	30.00	0	2 for 33
11	Jack Edwards	8	47.5	5	229	2	114.5	0	1 for 24
12	James Crosthwaite	18	1	0	2	1	2.00	0	1 for 2
13	Adam Crosthwaite	18	2	0	10	0	N/A	0	0 for 10
14	Logan Weston	10	8	0	47	0	N/A	0	0 for 10

Please Note: Above stats include 1st Grade T20 stats.



travelsim

1st Grade Match results

RND	Dates	Score	Result	Score	Venue
1	24t ^h Sep 16	Manly-Warringah 4-149 A Crosthwaite 60, S O'Keefe 39*, J Crosthwaite 38	def	Eastern Suburbs 148 A Beadle 3-27, M White 3-32, S O'Keefe 2-17	Graham Reserve
2	1st Oct 16	Manly-Warringah 146 J Lenton 52, A Beadle 39	def by	Bankstown 246 A Beadle 5-60, M Edwards 2-33	Graham Reserve
3		Sydney University 1-424 (dec)	def	Manly-Warringah 147 J Lenton 56, R Farrell 33, A Beadle 29	Sydney University Oval
4	22 nd Oct 16 29th Oct 16	Manly-Warringah 1-168 A Crosthwaite 103*, J Rawlings 47*	def	Penrith 166 M White 4-77, M Visser 3-49, A Beadle 2-17	Graham Reserve
5	7 ^{5h} Nov 16 12 th Nov 16	Sutherland 385 JS Graham 7-148	def by	Manly-Warringah 5-398 (dec) J Rawlings 154, J Crosthwaite 95, A Crosthwaite 87, A Beadle 36*	Glenn McGrath Oval
6	19 th Nov 16 26th Nov 16	North Sydney 4-444 M White 2-113	def	Manly-Warringah 4-443 (dec) J Crosthwaite 195, J Rawlings 81, J Lenton 61*, A Beadle 44, A Crosthwaite 41	North Sydney Oval
7	3rd Dec 16 10t ^h Dec 16	Manly-Warringah 245 C Merchant 111, A Crosthwaite 35, J Crosthwaite 28	def by	Sydney 302 T Beatty 4-67, J Carden 3-42, M Alexander 3-110	Manly Oval
8	17t ^h Dec 16	Parramatta 4-231	def	Manly-Warringah 6-227 R Farrell 105, A Crosthwaite 42, C Merchant 28	Merrylands Oval
9	7 th Jan 17	Western Suburbs 177 A Beadle 4-19, M Alexander 3-28	def by	Manly-Warringah 7-226 A Crosthwaite 70, J Crosthwaite 50, C Merchant 37*, A Beadle 35	Pratten Park
10	14 th Jan 17 15th Jan 17	Manly-Warringah 5-147 (dec) A Crosthwaite 79, A Beadle 46* and 3-134 C Merchant 46*, R Farrell 37*, J Rawlings 32	def	Campbelltown-Camden 1 39 S O'Keefe 9-54 and 138 M Visser 5-33, S O'Keefe 4-42	Manly Oval
11	21 st Jan 17 28th Jan 17	Randwick-Petersham 262 JS Graham 4-73, R Farrell 3-35 and 2-78 Carden 2-16	def	Manly-Warringah 173 A Beadle 51	Coogee Oval
12	4 th Feb 17 5 th Feb 17	Manly-Warringah 278 A Beadle 109, A Crosthwaite 52 J Crosthwaite 32, T Beatty 30	def	St George 237 A Beadle 5-64, JS Graham 5-82	Manly Oval

RND	Dates	Score	Result	Score	Venue



13		Manly-Warringah 7-118 C Merchant 39	def	Fairfield-Liverpool 137 M Visser 5-31, JS Graham 2- 20, A Beadle 2-23	Manly Oval
14	25 th Feb 17 4 th Mar 17	Northern Districts	drew	Manly-Warringah	Mark Taylor Oval
15	11 th Mar 17	Manly-Warringah 161 J Lenton 60, J Crosthwaite 46	def by	Hawkesbury 8-261 M Visser 3-56, J Carden 2- 37, T Beatty 2-49	Manly Oval

1st Grade Career of Current Players

Player	I	N O	100s	50s	HS	Run s	Ave	Ct/St	0	М	R	W	Ave	5WI	BB
Matthew Alexander	8	1	0	0	43	90	12.86	8	185	17	838	38	22.05	0	4 for 30
Aidan Baker	21	4	0	2	62	277	16.29	5	31	2	201	4	50.25	0	1 for 21
Ahillen Beadle	95	16	5	19	157	3,219	40.75	25	939.5	154	3,372	151	22.33	3	5 for 11
Taylor Beatty	16	4	0	1	58	222	18.50	12	163.1	18	741	20	37.05	0	4 for 67
Jake Carden	4	0	0	0	24	41	10.25	0	82.3	18	268	7	38.29	0	3 for 42
Adam Crosthwaite	151	9	13	34	201*	5,919	41.68	163/13	2.2	0	13	0	0.00	0	0 for 3
James Crosthwaite	34	1	5	5	195	1436	43.52	14/4	1	0	2	1	2.00	0	1 for 2
Tim Cruickshank	292	28	11	57	203	8,901	33.72	141	33.2	3	147	4	36.75	0	2 for 21
Luke Edgell	97	17	0	6	82*	1,704	21.30	21	263.1	43	1,166	45	25.91	0	4 for 43
Mickey Edwards	20	8	0	0	6*	35	2.92	7	437.2	79	1,467	62	23.66	0	4 for 25
Jack Edwards	6	1	0	0	19	48	9.60	3	47.5	5	229	2	114.50	0	1 for 24
Warren Evans	86	22	0	0	34	620	9.69	24	1,843.2	445	5,365	212	25.31	6	7 for 79
Ryan Farrell	25	6	1	1	105	553	29.11	10	134	14	608	13	46.77	0	3 for 35
Sam Gainsford	7	3	0	0	12*	42	10.50	7	9	0	74	1	74.00	0	1 for 18
Joseph Graham	4	3	0	0	4	7	7.00	2	162.2	22	676	27	25.04	2	7 for 148
Tom Kaye	0	0	0	0	0	0	0.00	0	0	0	0	0	N/A	0	N/A
Jay Lenton	57	16	6	11	125	2,107	51.39	75/12	0	0	0	0	N/A	0	N/A
Dylan Marshall	3	3	0	0	8*	9	N/A	2	44	2	208	2	104.00	0	2 for 47
Nick McLachlan	45	18	0	0	32	373	13.81	15	977.5	161	3,587	166	21.61	7	7 for 37
Cameron Merchant	168	26	11	25	146	4,993	35.16	51	42.4	1	238	8	29.75	0	2 for 47
Stephen O'Keefe	39	9	2	5	158	1,096	36.53	17	568.11	134	1,535	85	18.06	1	9 for 54
Jarrod Rawlings	18	1	2	1	154	572	33.65	7	0	0	0	0	N/A	0	N/A
Jack Ritchie	135	15	4	14	128	3,104	25.87	49	286.5	24	1,514	66	22.94	0	4 for 17
Zach Trewartha	2	1	0	0	5*	5	5.00	0	0	0	0	0	N/A	0	N/A
Ross Trewartha	53	9	1	6	108*	1,265	28.75	21	0	0	0	0	N/A	0	N/A
Michael Visser	13	5	0	0	11	28	3.50	5	417.1	81	1,590	56	28.39	3	5 for 31
Simon Waddington	22	5	0	0	36	205	12.06	16	323.4	56	1,196	41	29.17	0	4 for 11



Player	I	N O	100s	50s	HS	Run s	Ave	Ct/St	0	Μ	R	W	Ave	5WI	BB
Sam Webber	2	1	0	1	50	61	61.00	3/1	0	0	0	0	N/A	0	N/A
Logan Weston	8	0	0	0	19	105	13.13	6	8	0	47	0	N/A	0	0 for 10
Matty White	6	2	0	0	19	44	11.00	8	182.2	14	903	29	31.14	0	4 for 47

Note: 2-day, 1-day and T20 stats for all years are included in above 1st grade numbers. SCA determined that T20 stats should be includes as official 1st grade stats for all years and updated retrospectively. In previous Annual Reports only some T20 years were included in 1st grade stats.





Proudly supporting the TravelSIM[®] Manly Warringah Waratahs

tavelsim 1 travelsim

TravelSIM[®] are once again honoured to be the major sponsor of the Manly Warringah District Cricket Club.

We are proud of the history we share and look forward to continuing to support the club and the community.

Pick up an international roaming TravelSIM[®] for your next overseas adventure

www.travelsim.net.au 1300 851 676



Making travel better

Great Roaming Rates | Prepaid Control | 24/7 Customer Support





2nd Grade Report

Position	Team	Ρ	WO	W1	D	L1	LO	Wkts Lost	Runs For	Wkts Taken	Runs Agst	Points
5 th	Manly-Warringah	15	0	8	2	5	1	114	2799	136	2753	52

Congratulations to Sydney Cricket Club on winning the 2nd grade competition. They were minor premiers by a long way and deserved their victory. Well done.

Overall Manly 2nd Grade had a successful season finishing the regular season in 5th place before being knocked out in the quarter finals after a hard-fought draw with UNSW. This was a big improvement on the previous season where we finished well back in 12th place and gives the team a good base to build from next year.

It was great to usher in so many 2nd grade debutants this season such as Billy Darcy, Ollie Davies, Josh Wigney and Ryan Bishop Perrett. Quite a few players who had floated between 2's and 3's over the last few seasons such as Sam Gainsford, Aiden Bariol, Dylan Marshall and Jack Edwards cemented their spot in 2's and lastly it was fantastic to see players such as Jarrod Rawlings, Joe Graham and Jake Carden all have outstanding success in 1st grade after starting the year in 2nd grade. Whist winning the premiership is a main aim of 2nd grade, it is also important we are preparing players for the rigors of 1st grade and their success in the top grade demonstrates we are on the right track.

There are many thankyous to make to our amazing volunteers who make my job so much easier and ensure our Saturdays run like a well-oiled machine. Firstly, to our brilliant scorer Gordon Currie – thank you so much for your time and effort in scoring this year. Your organisation and experience was a big help to myself as a 1st year captain and the boys very much enjoyed your company. Also to our big-hearted manager Will Harding – your enthusiasm is infectious and you bring such a positive energy to the group. Thank you for all your efforts and for keeping the team so entertained and well hydrated!

Thank you and well done to Frase and his board for doing such a great job running the club. A particularly

big thank you to Steve Beatty, Scott McLachlan and Todd Harper for their work during home matches, from organising drinks to locking up, putting out tea and chairing umpires meetings – a lot of behind the scenes work which is appreciated by all the players.

Thank you to all the coaching staff – the best in Sydney. I was very lucky to have two former 1st grade skippers in Phil Marks and Shawn Bradstreet to bounce ideas off and lean on for advice – thank you for all your support. Thank you to David Gardner and Roy Vumbaca for all their help in running fielding drills at training and for helping with the 2nd grade warm ups so often – much appreciated. Thank you to all the specialist coaches for their work throughout the season with the players. Lastly, thank you to David Gainsford for his help whilst on the coaching staff in the absence of Shawn for a few weeks and for being a great general sounding board for me.

Thank you to Chairman of selectors Chris Hynes for all his work. A lot of phone calls, emails and conversations at training but without him doing such a great job the club would not run anywhere near as efficiently as what it does.

A short note about all the players that played 2nd grade this year.

Billy D'Arcy

This was Billy's first season of second grade and he acquitted himself very well. 408 runs @ 31 in 2nd grade is a solid season. Batting in the toughest position in the order Billy had a big start to the season in 3's and quickly made his mark in 2's with back to back centuries – the knock against North Sydney in particular was in my opinion the best innings in 2's all season. His form tailed off a bit towards the back end of the season but he has clearly shown he is capable of being a big run scorer in 2's and can push to play 1's. Billy also did an outstanding job as club captain and is the heart and soul of this club. Jarrod Rawlings



Jarrod is too good for 2nd grade however we were lucky to have his services on quite a few occasions this season. Played some excellent knocks and improved his limited over batting immensely – his 70 against Wests a perfect example of this. Always puts a big price on his wicket and is a guy everyone loves to have in the team.

Logan Weston

It was fantastic to have Logan back playing for Manly after a stint in the UK. He showed he is a dominant 2nd grader with scores of 100*, 99* and 89* throughout the season. He didn't quite hit his straps in 1's but will no doubt be better for the experience. Has a great pair of hands and is a tough competitor.

Jack Edwards

I don't think we have seen the best of Jack at Manly yet. However, as an extremely dominant junior player and with raw potential for all to see, I'm sure it will only be a matter of time before he starts dominating in the top two grades. His knock of 50 odd in Rd 1 against Easts demonstrated his ability to get on top of attacks and his spell of bowling in the QF against UNSW was hostile.

Tom Kaye

Tom was our leading run scorer this season (412) and equal leading wicket taker (18) – an outstanding achievement. He has now had two solid seasons with the bat in a row – all that is missing is more big scores of 70+ that will catch the eye of selectors. It was fantastic to see his bowling develop so much this year – he bowls with beautiful shape and is always very consistent and reliable. There is no reason he can't break into 1st grade as a genuine all-rounder in the future.

Sam Gainsford

Sam significantly improved his all round game this season. His bowling developed to the point that he was one of our most consistent wicket takers (15 wickets @ 21) and he now has a 2nd grade 5 wicket haul to his name. He played some good knocks with the bat and still has plenty of room left for improvement. A key for Sam will be reducing the 'brain explosions' he has with the bat and keeping the ball along the ground more often – if he masters these two things there is no reason he can't be a successful all-rounder batting in the top 6. Sam was a huge support to me as skipper and someone that played a huge part in creating our awesome team spirit – thanks mate.

Aiden Bariol

Aiden forced his way into 2nd grade through some massive run scoring early in the season in 3's and Poidevin-Gray. We didn't quite see the best of Aiden with the bat however his knocks against Norths, Wests and the QF against UNSW showed his potential. Behind the stumps he was brilliant with some of his stumpings off Sam Gainsford at a firstclass level. Aiden is also constantly thinking about the game behind the stumps and will make a good skipper down the track.

Andrew Jamieson

Jamo was a fantastic acquisition for the Manly club this year. He fitted in like a glove and brought that hard-nosed Bankstown attitude with him. It was a big year for Jamo off the field with getting married, honeymoons, change of jobs and building a house, so as a result he struggled to string matches together and we probably didn't quite see the best of him. Was always solid with the ball though and was a leader among our team. As an experienced captain he was a great help to me also – thanks mate!

Dylan Marshall

After a slow start to the pre-season Dylan forced his way into 2's after a few rounds and went on to be our equal leading wicket taker (18 wickets @ 22) demonstrating quickly why he has been a dominant 2nd grader for so long. Bowls with beautiful control and shape and troubled so many batsmen. Dylan played such a big part in our success this year -1would love nothing more than to see him have a massive pre-season, get himself into shape and push to play 1's which is where he truly belongs.

Matt White

We didn't see the best of Whitey in 2nd grade this year as work commitments often prevented him from training 2 days a week. Always gave his all but it wasn't until the QF that he hit his straps. His spell that day proves that when he gets it right he is good enough to dominate 2's.

Jake Carden

It was great to see Jake make the jump to first grade after some super consistent performances with the ball early in the season. Jake bowls with a lot of AND REAL INFO

patience and consistently builds pressure – attributes that will result in success no matter the level you play. He didn't quite score the runs he was hoping to with the bat and will need to continue to work hard on his batting to become a genuine all-rounder. Jake has a big future ahead of him but will need to make sure he is doing the little 1% things such as looking after his body to get the most out of his ability.

Josh Wigney

Wiggers was another who made the jump up to 2nd grade this season after some consistent results in 3's. He more than held his own (12 wickets @ 20) and produced some excellent spells with his effort against Sydney on the second morning a highlight. Was unluckily dropped towards the end of the season but with a big pre-season behind him and having had a good taste of 2's now I have no doubt he will be an integral part of the team next season. Also, a better team man you will not find.

Ollie Davies

Ollie was another 2nd grade debutant this season after some dominant performances in 3rd grade. Only batted 3 times but showed his potential with a score of 44 and a 30* to get us home in a close one which also demonstrated his calmness under pressure. An excellent fielder and handy offie, I'm sure Ollie will play a much bigger part in 2's next season with this experience behind him.

Jordan Daly

After being a dominant player in 3's for the past couple of season Jordan played quite a few games in

2's this year but wasn't quite able to make a big score and nail down a spot in the side. Looked great in his 20 odd out at Fairfield and was a fantastic asset in the field – his run out against Campbelltown was a match changer. A great team man who gives his all each Saturday.

travelsim

A big thank you for the efforts of the following players who also played a part in our season – Mickey Edwards, Taylor Beatty, Michael Visser, Ryan Bishop Perrett, Sam Webber, Sam Alexander, Matt Alexander.

Lastly, I also want to thank my dad Mike for his help during the year – it was great to talk tactics at lunchtime most games. Also to my girlfriend Elle who now knows way more about grade cricket than she ever thought she would (probably more than she wants to know) - thank you for your support of my cricket and taking on the captaincy.

It felt like the beginning of a new era in the Manly 1st/2nd grade squad this season with the introduction of so many young players into 2nd grade. If we can all stay together and work hard over the next 10 years there is no doubt we can achieve some really special things for the club we love so much.

Until next year,

Jack Ritchie 2nd Grade Captain 2016/17





Position	Name	Matches	Inn	N/O	100s	50s	HS	Runs	Avg	Ct/St
1	Thomas Kaye	15	16	1	0	4	76	412	27.47	4
2	Billy Darcy	13	15	2	2	1	120	408	31.38	1
3	Logan Weston	9	9	3	1	2	101*	376	62.67	4
4	Jarrod Rawlings	7	7	1	0	1	70	267	44.50	4
5	Sam Gainsford	14	14	2	0	2	54	266	22.17	4
6	Jack Ritchie	14	15	2	0	3	67	263	20.23	10
7	Jack Edwards	7	6	0	0	1	52	115	19.17	4
8	Aiden Bariol	10	9	1	0	0	34	111	13.88	13/4
9	Jordan Daly	9	8	0	0	0	26	87	10.88	5
10	Oliver Davies	6	3	1	0	0	44	44	43.00	4
11	Sam Webber	5	5	1	0	1	62*	79	19.75	10/1
12	Michael Visser	2	3	1	0	0	39	60	30.00	0
13	Andrew Jamieson	12	8	1	0	0	18*	35	5.00	3
14	Dylan Marshall	10	7	1	0	0	13	33	5.50	2
15	Jake Carden	6	4	0	0	0	12	27	6.75	4
16	Joshua Wigney	10	6	6	0	0	7*	19	19.00	2
17	Joseph Graham	6	3	3	0	0	11	19	6.33	3
18	Mickey Edwards	1	1	1	0	0	18*	18	N/A	0
19	Matthew Alexander	1	1	0	0	0	16	16	16.00	1
20	Taylor Beatty	2	1	1	0	0	4*	4	N/A	1
21	Matty White	8	4	1	0	0	1*	1	0.33	1
22	Ryan Bishop Perrett	3	2	0	0	0	0	0	0.00	0
23	Nick McLachlan	1	0	0	0	0	0	0	N/A	0

2nd Grade Bowling Stats

Position	Name	Matches	Overs	Mdns	Runs	Wkts	Avg	5 WI	BB
1	Tom Kaye	15	100	22	288	18	16.00	0	4 for 24
2	Dylan Marshall	10	130.4	39	410	18	22.78	0	4 for 66
3	Sam Gainsford	14	95	17	322	15	21.47	1	5 for 23
4	Andrew Jamieson	12	100.3	34	244	13	18.77	0	3 for 26
5	Jake Carden	6	58.3	15	161	12	13.42	0	3 for 16
6	Joshua Wigney	10	91.5	12	244	12	20.33	0	3 for 9
7	Joseph Graham	6	66.1	6	248	10	24.80	1	6 for 84
8	Michael Visser	2	32.5	7	120	8	15.00	1	5 for 54
9	Matt White	9	58	8	218	8	27.25	0	3 for 13
10	Taylor Beatty	2	23.4	3	91	6	15.17	1	5 for 43
11	Jack Edwards	7	39	10	107	5	21.40	0	2 for 20
12	Logan Weston	9	2.1	0	3	2	1.50	0	2 for 3
13	Matthew Alexander	1	16	7	27	2	13.50	0	2 for 27
14	Nick McLachlan	1	11	6	22	1	22.00	0	1 for 22
15	Oliver Davies	6	2.2	0	24	1	24.00	0	1 for 1
16	Sam Alexander	1	9	1	25	1	25.00	0	1 for 25
17	Jordan Daly	9	1	0	13	0	N/A	0	0 for 13
18	Mickey Edwards	1	6	0	25	0	N/A	0	0 for 25
19	Jack Ritchie	14	6	0	34	0	N/A	0	0 for 11
20	Ryan Bishop-Perrett	3	29	0	121	0	N/A	0	0 for 11

2nd Grade Match Results



RND	Dates	Score	Result	Score	Venue
1	24 th Sep 16	Eastern Suburbs 3-193	def	Manly Warringah 191 – J Edwards 52, J Rawlings 43	Waverly Oval
2	1st Oct 16	Bankstown 8-160 T Kaye 2-18, J Carden 2-26, M White 2-45	def	Manly-Warringah 147 L Weston 48, J Rawlings 47*	Jenson Park
3	8th Oct 16 16 th Oct 16	Manly-Warringah 5-324 T Kaye 76, J Ritchie 63, S Webber 62*, S Gainsford 54, B Darcy 39	def	Sydney Uni 232 – JS Graham 6-84	Mike Pawley Oval
4	22 nd Oct 16 29th Oct 16	Penrith 186 J Carden 3-16, D Marshall 3-40, JS Graham 2-58	def	Manly Warringah 80 – J Edwards 27	Howell Oval
5	5t ^h Nov 16 12 th Nov 16	Manly-Warringah 6-389 (dec) B Darcy 120, L Weston 101*, J Ritchie 51, S Gainsford 50*, J Daly 26, T Kaye 25	def	Sutherland 147 – J Carden 3-16, J Wigney 2-20, J Edwards 2-20 and 2/108	Graham Reserve
6	19th Nov 16 26th Nov 16	Manly-Warringah 264 B Darcy 113, S Gainsford 36, A Bariol 27, J Edwards 25 and 1/44	def	North Sydney 171 – J Carden 3-24, L Weston 2-3, M Alexander 2-27	Graham Reserve
7	3rd Dec 16 10th Dec 16	Sydney 106 – M Visser 5-54, J Wigney 3-9 and 4-121 S Gainsford 2-13	def	Manly-Warringah 1 35 M Visser 39, S Gainsford 36 and 91	Drummoyne Oval
8	17th Dec 16	Manly-Warringah 6-174 T Kaye 67, J Rawlings 31, O Davies 26*	def	Parramatta 170 – A Jamieson 3-26, M Visser 3-28, T Kaye 2-28	Manly Oval
9	7 th Jan 17	Manly-Warringah 229 – J Rawlings 70, J Ritchie 67, A Bariol 34	def	Western Suburbs 138 – S Gainsford 5-23	Manly Oval
10	14 th Jan 17	Campbelltown-Camden 231 – S Gainsford 3-29, D Marshall 3-32, J Wigney 3-37	Def by	Manly-Warringah 3-255 – L Weston 99*, T Kaye 76, J Ritchie 33*	Raby Oval
11	21 st Jan 17 28 th Jan 17	Manly-Warringah 0-144 (dec) – L Weston 88*, B Darcy 51*	def	Randwick-Petersham 139 – T Beatty 5-43, T Kaye 3-21 and 7-194 - D Marshall 4-66	Manly Oval
12	4 th Feb 17	St George 2-112	def	Manly-Warringah 107 – L Weston 31	Hurstville Oval
13	11th Feb 17 18 th Feb 17	Fairfield-Liverpool 117 – T Kaye 4-24, A Jamieson 2-6	def by	Manly-Warringah 3-73 – S Gainsford 39*	Rosedale Oval



RND	Dates	Score	Result	Score	Venue
14	25 th Feb 17 4 th Mar 17	Manly-Warringah	drew	Northern District	Manly Oval
15	11 th Mar 17	Hawkesbury 228 – A Jamieson 3-29	def	Manly-Warringah 152 – T Kaye 52*, O Davies 44, J Rawlings 26	Owen Earle Oval
Qtr Final	18 th and 19 th Mar 17	UNSW 6-60 – M White 3-13	Drew with	Manly Warringah 8-106 (dec) – J Rawlings 35	David Phillips South







WARRI

PICT CRICKET

Position	Team	Ρ	wo	W1	D	L1	LO	Wkts Lost	Runs For	Wkts Taken	Runs Agst	Points
7 TH	Manly-Warringah	15	0	8	1	6	0	120	2925	17	2770	49

Congratulations to Northern District for winning the premiership in such convincing style this season.

Manly unfortunately fell a game short of making the finals, finishing up in 7th spot. If I was told this after winning 5 of our first 6 games I would have scoffed but we made tough work of the remaining nine games, winning just three of them and to be honest they were fairly scrappy, unconvincing wins.

Personnel changes made things tough for us. The opening rounds saw the likes of Aidan Baker, Ross Trewartha, Luke Edgell, Bill D'Arcy, Aiden Bariol, Ollie Davies and Josh Wigney all playing and all in form and all too good for 3rd grade but a run of injuries and retirements saw big changes and we lost our way somewhat.

A quick glimpse at the batting stats paints the picture for us. Other than the aforementioned players who we didn't see after Rd 6 we really struggled to find any consistency throughout our order. Occasionally we got off to solid starts only for the middle and lower order to fail, sometimes the lower order dug us out of trouble but rarely did #4-7 make any significant contributions.

It was great to see some of the young guys make a deep impression in those early rounds. Aiden Bariol came back a new player. From the first ball that he pumped through the covers he looked a cut above and it was fantastic to see him score a century v Sutherland and to make consistent contributions in most of his innings.

Ollie Davies is another youngster who showed a lot of class and power. If he can get past the first few balls he tended to deliver hard hitting innings. His century v North Sydney was an exhibition of clean hitting rarely seen at this level. His desire to feel bat on ball brought him undone a couple of times early and if he can work on this aspect he'll be a heavy, entertaining scorer for the club. What the stats won't show is our dropped catches. Our slips cordon dropped catches regularly throughout the season and this cost us dearly in a number of games. Our bowlers tended to create plenty of opportunities but to see them frequently go to ground was disappointing and made our task too difficult especially when we often did not have a lot of runs to play with.

Our bowling was good with very few instances where the opposition got on top of us. More will be said in the player reviews below but Ryan Bishop Perret really stepped up this year and was unlucky to not finish with better numbers as he had a number of dropped catches. Like last season Ryan finished strongly and he should be knocking on 2nd grade's door soon.

Our squad included the following players:-

Will Wolter

Will is an aggressive opening bat who often found the middle of the bat early. Perhaps ironically Will's top score was 95 v Sutherland in a game where he didn't find the middle of the bat until he was in the 80s. On other occasions Will struck the ball beautifully only to go a bit too hard at it and score in that frustrating 20-50 range. If he can temper his game a bit and get used to staying in for long periods he'll do even better.

Sam Webber

Sam was unlucky to be dropped from 2nds but he hid any disappointment and got on with it. He played some useful knocks for us, in particular a gritty, disciplined innings to help us avoid an outright loss v Sydney and in the last game of the year where we were chasing an improbable finals spot Sam showed us a different version of himself in an innings displaying aggression, hard hitting and great foot movement. Hope he remembers the hows and whys of this innings and starts next season like this. His keeping was as usual solid and he brought a level head to proceedings which was greatly appreciated.



Luke Edgell

Bomber played a handful of games, only really hitting his straps once v Parramatta for a controlled 50. His bowling was at times exceptional and he brings an X factor in all games, just ask Sydney.

James Crombie

Jimmy's technique held a few innings of ours together, more than once going in at #4 and to be one of the last wickets to fall in a small team total. He needs to maybe look to rotate the strike a little more, maybe bring an extra punch into his stroke play and I'm sure he'll start scoring freely at this level. He has excellent hands in the field and his bowling was accurate and reliable.

Ollie Davies

As mentioned above Ollie saw a bit of 3rd grade, scoring heavily at times to average 40. Loves batting maybe too much. Needs to find a way to stop going too hard too early which he tends to do when he knows he can dominate an attack. Give yourself 10 balls to get set. Looks like a useful off spinner as well so future captains, don't forget that.

Ed Hole

Ed looks like a useful player but struggled to find his feet at this level. He showed what he could do v Parramatta where he was busily winning the game for us before being run out and then the following round he eked out a valuable 24no to ensure a tight win. Other than that Ed went cheaply, often to harmless looking off spinners. His technique became busy and complicated as the year wore on so the sooner he can simplify things the better. Pretty much the same with his bowling – can look great at times, hitting a good full length only to follow up with some loose stuff. Keep working on your bowling though Ed, when you get it right you can make some useful contributions.

Ash Virdi

Started the year a little slowly but finished nicely. A very clean hitter of the ball who can play incredible shots. On a couple of occasions Ash saved us from embarrassment, namely an excellent 62no v CC and a 40 v St George. When he gets set the runs flow quickly as he brings a lot of energy to the crease. Ash's bowling over the years has faded due to injury and he is now keen to kick start his leg spinning. Whilst he bowls a few loose ones each over he can also bowl some beauties as evidenced by his late wickets v Sutherland when things were getting tight.

Jordan Daly

Jordan moved quickly into 2nd grade after scoring heavily in rd 1 and when he came back to 3rds he again batted well with another half century v Norths. Only played a few games all up in 3rds and was consistent. Again he led the way behind the stumps with his encouragement.

Zac Trewartha

Zac had a season he'd rather forget. Unsure what went wrong for him this year, as he is definitely a much better player than what we saw. Hit the ball well Round 1 but after that it was a long season for him but he stayed upbeat and I hope he reverses his performances next year.

Aiden Bariol

Started the year prolifically in 3rds and deservedly went to 2nds. As mentioned earlier he looked a different player this year and his dominating half century v Penrith on a fresh pitch where nobody else could put bat on ball was the best I've seen him bat. He threw it away that day but quickly learnt from it to score his maiden grade century the following game V Sutherland in another superior display. His keeping was up a level as well and I expect Aiden to be a heavy scorer in 2nds next year.

Ryan Bishop Perret

Ryan's end of season figures do not do him justice. He bowled exceptionally well in the latter part of the season and the number of dropped catches in the first half had an impact on his confidence possibly. I was surprised he didn't have some success in 2nd grade in the games he had - maybe he gets a bit anxious. The way he bowled v Hawkesbury in the last round was eye opening – good pace and without a doubt should trouble 2nd graders.

Sam Alexander

Sam bowled some quality spells this year and rightfully played some 2nd grade. His 19 wickets came at a good strike rate as well at 28. His spell v Randy Petes was as good as it was funny. Probably the only time 15 people on a cricket field had a simultaneous laugh after a hattrick ball was dropped. Could only happen with Sam! He took two 5fa's and when he gets on a roll he really does land it nicely. His batting showed obvious improvement and he steered us home in the last round to ensure 6 points.



Josh Wigney

Wiggers started slowly but bowled very aggressively in rd 3 to gain promotion to 2nd grade. He had two more games for us in 3rds at various times and both times took wickets. I hope not to see much of Josh in 3s again. He leads the way in the field for enthusiasm, regardless of how he was going and that is something everybody should strive for.

Warren Evans

I bowled pretty tight lines and a particular technical observation from Skid got me back on path. Having Fletch around to chat to in the nets ironed out other little issues creeping in as well. Having Friday nets with Todd Harper also helped as it gave me confidence. Unhappy with my batting though, however resumed my masterclasses with Bobby Rollins in the latter half and was able to partner up with Ash a couple of times to steer us to competitive totals.

Brad Wilson

It's great to have Brad around again and he started the season strongly in 4s and 5s and played a good portion of the season in 3rds where he bowled some good spells and, like Ryan, was often unlucky. He'll be a better bowler once he lifts his body language a bit as he tended to let everybody know when he wasn't feeling on top of things. Always trying, always suggesting things Brad was an energetic member of this side. His batting at times looks excellent, his main weakness being his kicking game which was pathetic.

We had a number of other blokes come through the side during the season and they all made good

contributions including Dan McKenna, Dom Wheeler, Izzy Vumbaca, Dylan Marshall, James Boyer, Bill D'Arcy, Ben Falconer, Adam Gummer, Mickey Edwards along with older hands like Ross Trewartha, Tim Cruickshank and Aiden Baker. A quality line up right there so it is still with some surprise 3rds did not finish the season in a better position.

travelsin

As usual the coaching staff were excellent. Skid led the way in Shawn's absences and to have the likes of David Gainsford, Roy Vumbacca and David Gardner run fielding sessions gave the club a real professional look. Massive thanks also to Gavin Fletcher, Steve Whitfield and Bobby Rollins for the time and expertise they provide. Even after 30+ years I am still picking things up from these blokes.

The work of Todd Harper needs to be acknowledged. Todd had the nets running smoothly in his laid back way and the amount of stuff he does behind the scenes, as any board member knows about and has personally experienced, is greatly appreciated. Many thanks for the Friday hits and your unique sense of humour.

The board again shone with the players having very few things to whinge about. Many thanks to the likes of Steve, Gains, Frase and Joel for the hours you all put in.

Looking forward to next season.

Warren Evans 2016/17 Third Grade Captain

Position	Name	Matches	Inn	N/O	100s	50s	HS	Runs	Avg	Ct/St
1	William Wolter	12	13	0	0	3	95	343	26.38	4
2	Aiden Bariol	4	5	1	1	2	144	308	77.00	10/2
3	Arshdeep Virdi	15	15	4	0	1	62*	291	26.45	5
4	Oliver Davies	6	7	1	1	1	112	245	40.83	3
5	Jordan Daly	6	5	0	0	2	77	181	36.20	6
6	James Crombie	13	12	1	0	0	39	171	15.55	6
7	Sam Webber	9	9	1	0	0	40	160	20.00	14/1
8	Aidan Baker	2	2	0	0	2	87	160	80.00	1
9	Billy Darcy	3	3	1	0	2	63	137	68.50	0

3rd Grade Batting Stats

travelsim



Position	Name	Matches	Inn	N/O	100 s	50s	HS	Runs	Avg	Ct/St
10	Luke Edgell	5	6	0	0	1	50	132	22.00	2
11	Warren Evans	15	13	3	0	0	24	98	9.80	3
12	Edmund Hole	11	10	2	0	0	35	81	10.13	4
13	Ross Trewartha	3	3	0	0	0	35	63	21.00	0
14	Sam Alexander	9	7	4	0	0	17*	49	16.33	4
15	Zach Trewartha	8	8	0	0	0	27	48	6.00	1
16	James Boyer	1	1	0	0	0	40	40	40.00	1
17	Ryan Bishop-Perrett	12	6	4	0	0	12*	36	18.00	5
18	Dylan Marshall	4	4	1	0	0	25*	33	11.00	1
19	Brad Wilson	8	5	2	0	0	12*	29	9.67	2
20	Adam Gummer	3	3	0	0	0	11	26	8.67	0
21	Tim Cruickshank	2	2	0	0	0	14	22	11.00	0
22	Isaiah Vumbaca	2	2	0	0	0	19	20	10	0
23	Daniel McKenna	4	3	0	0	0	10	17	5.67	2
24	Mickey Edwards	1	1	0	0	0	14	14	14.00	0
25	Joshua Wigney	5	1	1	0	0	7*	7	N/A	1
26	Dominic Wheeler	1	1	1	0	0	1*	1	N/A	1/1
27	Ben Falconer	3	1	1	0	0	0*	0	N/A	2
28	Michael Counsell	1	0	0	0	0	0	0	N/A	0

3rd Grade Bowling Stats

Position	Name	Matches	Overs	Mdns	Runs	Wkts	Avg	5 WI	BB
1	Warren Evans	15	105	33	265	21	12.62	0	4 for 12
2	Sam Alexander	9	91.2	12	333	19	17.53	2	6 for 68
3	Ryan Bishop-Perrett	12	115.5	15	376	18	20.89	1	5 for 20
4	Dylan Marshall	4	41	8	158	10	15.80	0	4 for 45
5	Joshua Wigney	5	41	4	170	8	21.25	0	3 for 37
6	James Crombie	13	46	4	144	7	20.57	0	2 for 23
7	Zach Trewartha	8	40.5	8	149	7	21.29	0	3 for 27
8	Edmund Hole	11	41	7	154	6	25.76	0	2 for 15
9	Brad Wilson	8	78	18	245	6	40.83	0	2 for 15
10	Daniel McKenna	4	32.5	6	105	4	26.25	0	3 for 12
11	Ash Virdi	15	34.4	3	187	4	46.75	0	2 for 19
12	Aidan Baker	2	17	1	59	3	19.67	0	2 for 30
13	Adam Gummer	3	6	0	32	2	16.00	0	2 for 32
14	Luke Edgell	5	19	2	74	2	37.00	0	1 for 34
15	Ben Falconer	3	15	1	92	2	46.00	0	1 for 20
16	Isaiah Vumbaca	2	20	0	110	2	55.00	0	1 for 40
17	Ollie Davies	6	15	5	41	1	41.00	0	1 for 14
18	Michael Counsell	1	4	0	19	0	N/A	0	0 for 19



3rd Grade Match Results

RND	Dates	Score	Result	Score	Venue
1	24 th Sep 16	Manly Warringah 8-260 J Daly 77 A Baker 73 Z Trewartha 27	def	Eastern Suburbs 8-243 D Marshall 4-45, W Evans 2-41	Mike Pawley Oval
2	1st Oct 16	Manly-Warringah 7-273 A Baker 87, B Darcy 63, R Trewartha 35, A Virdi 33*	def	Bankstown 162 W Evans 4-12, Z Trewartha 3- 33, A Baker 2-30	Mike Pawley Oval
3	8 th Oct 16 15 th Oct 16	Sydney University 166 R Bishop-Perrett 3-37, J Wigney 3-37, D Marshall 3-69	def by	Manly-Warringah 7-231 O Davies 58, B Darcy 52*, A Bariol 49, D Marshall 25*	St Paul's College
4	22 nd Oct 16 29th Oct 16	Manly-Warringah 116 A Bariol 57, J Crombie 30 and 1-108 A Bariol 51*, O Davies 41*	def by	Penrith 5-191 (dec) D Marshall 2-15	Mike Pawley Oval
5	5 th Nov 16 12 th Nov 16	Sutherland 206 R Bishop-Perrett 3-41, B Wilson 2-15, A Virdi 2-19	def by	Manly-Warringah 7-319 (dec) A Bariol 144, W Wolter 95,	Tonkin Park
6	19th Nov 16 26 th Nov 16	North Sydney 271 S Alexander 5-67, E Hole 2-37, R Bishop-Perrett 2-69	def by	Manly-Warringah 6-272 O Davies 112, J Daly 64, A Virdi 44	Bon Andrews Oval
7	3 rd Dec 16 10t ^h Dec 16	Manly-Warringah 92 J Crombie 25 and 8-182 W Wolter 66, L Edgell 43, S Webber 29*	def by	Sydney 7-263 (dec) S Alexander 4-36	Graham Reserve
8	17 th Dec 16	Parramatta 190 J Wigney 3-50, S Alexander 2- 33, W Evans 2-34, J Crombie 2-37	def	Manly-Warringah 9-184 L Edgell 50 E Hole 35, A Virdi 25	Old Kings Oval
9	7 th Jan 17	Western Suburbs 8-123 Z Trewartha 3-27, S Alexander 2-20	Def by	Manly-Warringah 8-126 J Boyer 40	Blick Oval
10	14 th Jan 17	Manly-Warringah 7-199 A Virdi 62*, J Crombie 39, W Wolter 32	Def by	Campbelltown-Camden 4-200 W Evans 2-7	Grahams Reserve
11	21 st Jan 17 28 th Jan 17	Randwick-Petersham 205 S Alexander 6-68, B Wilson 2- 40	def	Manly-Warringah 1 31 S Webber 38	Petersham Oval
12	4 th Feb 17	Manly-Warringah 9-142 A Virdi 40	def by	St George 9-143 R Bishop-Perrett 3-29 W Evans 2-20, J Crombie 2-23	Graham Reserve
13	11 th Feb 17 18 th Feb 17	Manly-Warringah 5-97	def	Fairfield-Liverpool 9-151 W Evans 3-20, E Hole 2-15, R Bishop-Perrett 2-22, A Gummer 2-32	Graham Reserve



RND	Dates	Score	Result	Score	Venue
14	25 th Feb 17 4 th Mar 17	Northern Districts 7-64 D McKenna 3-12, W Evans 2- 10	drew	Manly-Warringah	Asquith Oval
15	11 th Mar 17	Manly-Warringah 8-193 W Wolter 56, S Webber 40	def	Hawkesbury 192 R Bishop-Perrett 5-20, J Crombie 2-23, J Wigney 2-31	Graham Reserve





4th Grade Report

Position	Team	Ρ	wo	W1	D	L1	LO	Wkts Lost	Runs For	Wkts Taken	Runs Agst	Points
6 th	Manly-Warringah	15	0	8	3	4	0	128	2692	127	2330	50

First off I would like to congratulate Sydney Cricket Club on winning The Reid cup for season 2016/17, well deserved.

When reflecting back on the season we had it is very easy to remember the frustration we had at season's end. Still kicking ourselves on the missed opportunities. Although when I take a step back away from the season I take away the amount of growth the team had as both as individuals and as a unit. Yes, we will remember Dan McKenna's swash-buckling 100 or Brad Wilson's 5 wicket haul that included a hat trick. But I will remember the joy on everyone's faces when Nick McLachlan and Adam Gummer did the vital maths to work out we had made the finals. The return of Nick to lower grade cricket to assist the development of our long bowling attack, whilst being injured. Ben Falconer proving to everyone he is not just a new ball bowler and the personal growth of Isaiah Vumbaca who became a pivotal player in the second half of the season.

A season like fourth grade's this season can only be as good as the support around it. Much work happens off the field to ensure the right procedures and processes are put in place and I would to thank Andrew Fraser and all the board members for their tireless efforts. To our major sponsor, Travelsim and all our other sponsor I would like to thank you for your support throughout the season. To Roy Vumbaca, Langdon Gould, Dave Gardner, Alan Wright, Steve Beatty, David Gainsford and Todd Harper I would to thank you for your support on game day with scoring, setting up the ground and drinks. To the parents who set up afternoon tea a big thank you for bringing so many smiles to the faces of hungry players. Although the biggest thank you must go to Tom Kelly, who joined the season a bit into the season and was a joy to have around, never I have I ever had the privilege of a team manager in 4th grade but Tom was a step above the rest.

To the coaching and selection staff Tim Cruickshank, Bobby Rollins, Dave Gardner, Roy Vumbaca, Chris Hynes and especially Phil Marks and Shawn Bradstreet a big thank you to the hours and passion you put into training, phone calls and texts during the week, support throughout Saturday meant so much for the team and myself personally that our success can be attributed to your efforts.

I would like to thank all the players that played fourth grade this season and for making it so special, I enjoyed playing with each and every one of you. Hope to see everyone next season.

Adam Gummer

It was fantastic to have Adam in the side again this season. His knowledge of the game is probably the best in the club and was a huge asset for me as captain and it is always good to play with good friends. He is also an absolute legend.

Nick McLachlan

It was great to have Nick around the team, money can't buy what he brought to the team this season. His skill, knowledge of the game, hunger to win and pure enjoyment played a role in the team reaching the finals. Hoping this is the last time we see Nick in the lower grades for a while and see him playing down at Manly Oval fully fit.

Daniel McKenna

Dan showed how dynamic he can be on the cricket field, with his batting coming on leaps and bounds. He was very much a game changer for 4th grade in the lower order and saved the top order's skin on many times. He was deserving of playing higher grades during the season and we'll see him playing higher grades in the seasons to come.

Will Outred

Joined the team during the second half of the season, due to changing his role in the team becoming a steady opening batsman. This was a great change for Will and in the coming seasons, it is a role that he could reach his full potential. Just do not forget about your leg spinners.



Jacob Graham

Jacob became a vital part of the fourth grade team, and has matured as a player. He is always economical with the ball, got us over the line with the bat and always puts the team first. Fantastic to have had played with you and much respect.

Ben Falconer

Probably not where Ben wanted to be after having a great previous season playing higher grades. However, a season toiling in 4th grade has done his development as an opening bowler the world of good. He was consistently one of our top bowlers week in and out, bowling well with both the new and old ball. I expect to see Ben back to playing higher grades in the seasons to come.

Matt Brewster

Came into 4th grade at the back end of the season to take the gloves and bat in the top order, after strong performances in 5th grade. Matt has so much talent and will be a great player for Manly in the future and this season was a great learning experience for him. With a disciplined focus and relaxed manner about his game, Matt has the potential to achieve great results.

Isaiah Vumbaca

A huge season for you Izzy. You came into the season with a lot of expectation of your abilities from yourself and others from the representative honours you achieved. In the second half of the season you showed why you are such a talented cricketer and it was fantastic to see this development. If you keep enjoying your cricket I am predicting a huge season for you.

Zach Trewartha

Probably not where Zach wanted to be after having a great previous season playing higher grades. However, during anyone's career we all have a bad season. Everyone in the club knows how much talent Zach has, and if he can take what he needs from this season to learn from, as well as finding a balance in his life, he will find his form back again.

Alex Bain

A couple of seasons in 5th grade has proven the key in Alex's development. Coming into 4th grade a bit into the season, he proved to be a bowler hard to drop, with consistent lines and lengths with a hint of in swing. If Alex remains patient with his development and takes in the advice from the coaching staff and senior players, I can see him proving to be a consistent performer in higher grades.

Nick Cohen

Came across from shires this season and proved he can easily play higher grades, with an aggressive opening batting style. With minor work on his technique to make it more compact, he can reach his potential.

Sam Hole

A very classy and smart batsman and good to have him back at the end of the season. Expect to see Sam make a huge impact in the upcoming season.

I would also like to say thanks to Ross Trewartha for making himself available, you are always enjoyable to play with, and you contributed to the side's success this season. As did all the players that played fourth grade this season and I would like to thank you for the season; Dom Wheeler, Jarrod Walter, Sam Alexander, Brad Wilson, Will Akhurst, Will Wolter, Jimmy Crombie, James Boyer, Toby Poole, Jack Pickering and Ned Hole.

We may be disappointed in the way our season ended but reflecting on it as a whole it was immensely enjoyable.

Max Burgess 4th Grade Captain 2016/17



4th Grade Batting Stats

Position	Name	Matches	Inn	N/O	100s	50 s	HS	Runs	Avg	Ct/St
1	Adam Gummer	10	11	1	0	2	80	312	31.20	4/1
2	Isiah Vumbaca	12	13	3	0	0	49*	242	24.20	3
3	Daniel McKenna	9	8	2	1	1	100*	223	37.17	3
4	Maxwell Burgess	14	13	1	0	0	45	197	16.42	5
5	James Boyer	8	10	2	0	0	47	190	23.75	8/2
6	Jacob Graham	13	13	3	0	1	74	160	16.00	3
7	Nick Cohen	9	11	0	0	0	31	143	13.00	0
8	William Wolter	2	2	0	0	2	79	133	66.50	0
9	James Crombie	3	3	0	0	1	53	105	35.00	3
10	Zac Trewartha	7	8	1	0	0	30	90	12.86	3
11	William Akhurst	7	6	0	0	1	54	88	14.67	1
12	Ross Trewartha	1	1	0	0	1	70	70	70.00	0
13	Nick McLachlan	8	7	0	0	0	17	62	8.86	2
14	Samuel Hole	3	3	0	0	0	27	59	19.67	0
15	Alexander Bain	11	8	3	0	0	33	56	11.20	3
16	Edmund Hole	3	1	0	0	1	53	53	53.00	1
17	Toby Poole	5	5	0	0	0	42	49	9.80	0
18	Dominic Wheeler	3	3	0	0	0	23	49	16.33	2
19	Will Outred	3	4	1	0	0	15	40	13.33	3
20	Ben Falconer	13	7	3	0	0	20	30	7.50	7
21	Jack Pickering	4	3	0	0	0	22	29	9.67	0
22	Jarrod Walter	2	2	0	0	0	16	26	13.00	2
23	Sam Alexander	5	4	4	0	0	18*	22	N/A	1
24	Glyn Archer	4	3	2	0	0	13	18	18.00	1
25	Matthew Brewster	4	4	0	0	0	9	15	3.75	4/1
26	Brad Wilson	6	2	1	0	0	6	8	8.00	1
27	Ollie Davies	1	0	0	0	0	0	0	N/A	0

4th Grade Bowling Stats

Position	Name	Matches	Overs	Mdns	Runs	Wkts	Avg	5 WI	BB
1	Ben Falconer	13	96.1	13	282	20	14.10	0	4 for 43
2	Jacob Graham	13	109	22	263	18	14.61	0	4 for 29
3	Isiah Vumbaca	12	113	17	391	15	26.07	0	3 for 25
4	Brad Wilson	6	60.3	16	144	12	12.00	1	5 for 11
5	Daniel McKenna	9	82.5	15	287	12	23.92	0	3 for 45
6	Alexander Bain	11	71	20	162	10	16.20	0	2 for 4
7	Glyn Archer	4	31	4	116	7	16.57	1	5 for 44
8	Maxwell Burgess	14	45.3	3	136	7	19.43	0	3 for 28
9	Sam Alexander	5	60	8	209	7	29.86	0	3 for 47
10	James Crombie	3	17	2	44	6	7.33	0	3 for 20
11	William Akhurst	7	35	7	100	4	25.00	0	2 for 29
12	Nick McLachlan	8	21	2	64	3	21.33	0	2for 16
13	Will Outred	3	18.2	5	36	2	18.00	0	1 for 8




Position	Name	Matches	Overs	Mdns	Runs	Wkts	Avg	5 WI	BB
14	Zach Trewartha	7	6	5	4	1	4.00	0	1 for 0
15	Adam Gummer	10	2	1	1	0	N/A	0	0 for 1
16	Nick Cohen	9	3	0	7	0	N/A	0	0 for 7

4th Grade Match Results

RND	Dates	Score	Result	Score	Venue
1	24 th Sep 16	Eastern Suburbs 139 – J Crombie 3-24, JD Graham 2- 12, D McKenna 2-27	def	Manly-Warringah 118 – W Wolter 54	Snape Park
2	1 st Oct 16	Bankstown 8-194 J Crombie 3-20, JD Graham 2- 36, S Alexander 2-50	def	Manly-Warringah 8-214 – W Wolter 79, J Crombie 53	Grahame Thomas
3	8 th Oct 16 15 th Oct 16	Manly-Warringah 6-286	def	Sydney University 284	Graham Reserve
4	22 nd Oct 16 29 th Oct 16	Penrith 6-116 − A Bain 2-4, B Falconer 2-17\	drew	Manly-Warringah 149 – E Hole 53	Bill Ball Oval
5	5 th Nov 16 12 th Nov 16	Manly-Warringah 7-296 – D McKenna 100*, JD Graham 76, W Akhurst 54	def	Sutherland 156 – B Falconer 4-43, S Alexander 3-47	Mike Pawley Oval
6	19 th Nov 16 26 th Nov 16	Manly-Warringah 236 – A Gummer 80, M Burgess 41, Z Trewartha 26	drew	North Sydney 7-153 – JD Graham 4-29, D McKenna 2-12	Mike Pawley Oval
7	3 rd Dec 16 10 th Dec 16	Sydney 181 – D McKenna 3-45, A Bain 2-16, W Akhurst 2-29	def	Manly-Warringah 163 – D McKenna 78*, I Vumbaca 30	Birchgrove Park
8	17 th Dec 16	Manly-Warringah 7-153 – Z Trewartha 30	def	Parramatta 152	Graham Reserve
9	7 th Jan 17	Manly-Warringah 198 – R Trewartha 70	def	Western Suburbs 8-193 – G Archer 5-44	Graham Reserve
10	14 th Jan 17	Campbelltown-Camden 112 – B Wilson 5-11, A Bain 2-11, N McLachlan 2-16	def by	Manly-Warringah 2-113 – J Boyer 42*	Raby 2
11	21 st Jan 17 28 th Jan 17	Manly-Warringah 57 and 6-135 – I Vumbaca 40, Z Trewartha 25*	def by	Randwick-Petersham 6-197	Graham Reserve
12	4 th Feb 17	St George 4-160 – B Falconer 2-34	def	Manly-Warringah 9-159 – M Burgess 45, D McKenna 29, A Gummer 25	Harold Fraser Reserve
13	11 th Feb 17 18 th Feb 17	Fairfield-Liverpool 86 – M Burgess 2-8, B Falconer 2-15, JD Graham 2-16, I Vumbaca 2-27	def by	Manly-Warringah 142	Merrylands Oval



RND	Dates	Score	Result	Score	Venue
14	25 th Feb 17 4 th Mar 17	Manly-Warringah 9-95 – S Hole 27	drew	Northern Districts 8-81 – JD Graham 3-16, I Vumbaca 3-25	Graham Reserve
15	11 th Mar 17	Hawkesbury 126 – B Falconer 3-17, I Vumbaca 3- 28	def by	Manly-Warringah 3-129 – A Gummer 56*	Bensons Lane 2
QF	18 th Mar 17 19 th Mar 17	Sydney	drew	Manly-Warringah	Birchgrove Park



ROOFTOP. BARS. DINING.

harborddiggers.com.au | 80 Evans St Freshwater NSW 2096 | 9938 1444







5th Grade Report

Position	Team	Ρ	wo	W1	D	L1	LO	Wkts Lost	Runs For	Wkts Taken	Runs Agst	Points
10 th	Manly-Warringah	15	1	5	4	5	0	92	2773	120	2264	41

In many respects, 5th grade experienced a similar season to the last finishing middle of the table in 10th position on 41 points. Only 8 points out of the top six. Well done to minor premiers Gordon and premiers Randwick-Petersham on their success this year.

Again, we started the season well winning 4 of the first 6 games but then only won 2 of our last 9 games. In three games we had the opposition 9 wickets down but couldn't get the last wicket to give us that vital 6-points and add to that three more games that were weather affected with no points awarded.

We finished with a very respectable quotient of 1.5976 due do some dominant wins and close losses, and I can't recall too many large collapses that are quite common in 5th grade. Despite still having a fairly young team, the majority of the team now have 1-2 seasons of grade and shires cricket under their belt and that experience is starting to show. Not just in the consistency of results but also on the field. There was a lot more energy in the field this year and a lot more chat from all around the ground not just 2 or 3 people in previous seasons.

I am very grateful for the support I received from Donny 'Dollars' Sellin and his assistance with the scoring and stats is always greatly appreciated. He quite often suffers in silence under significant pain and at other times on heavy pain relief medication and his strength and resilience is greatly admired.

I thank the board and sponsors for their tireless work in running the club and ensuring our future success. Again, my mid-week commitments meant I couldn't get to training as much as I would have liked but I know the boys were in excellent hands with our superb coaching staff. I would also like to thank the legion of parents who supported us throughout the year all over Sydney and also for your help at home games with the best 5th grade afternoon teas. The success and the quality of the players coming into 5th grade is largely thanks to the success of the Pathway Program with Shires which was this year run by Ross Denny and David Gainsford. I would also like to thank Chris Hynse for his tremendous efforts as Chairman of Selectors in a year that seemed to have more than the usual number of injuries and late changes to manage.

The following players enjoyed 5 or more games in 5th grade this season.

Will Outred

Will took a step back this year to concentrate a bit more on his batting and get some experience at the top of the order. He opened the batting for us most of the year and peeled off some great innings including his maiden grade hundred. Will was our most consistent performer and took a leadership role within the squad and did a great job a skipper while I was away. I think he still under-rates his leg-spinners and I should have bowled him a bit more this year.

Jonah Anderson

Jonah believes he is one of the unluckiest cricketers going around and I am starting to buy in. As a team, we did not drop many catches this year which makes it easier to remember the ones we did and most of them were off Jonah's bowling. I know this will turn around for him. Again, Jonah wasn't able to go on with a few starts but did have less opportunities with the bat this year. I know he is capable of turning those starts into match winning scores.

Dom Wheeler

Dom also gave us some great stability at the top of the order. Coming to us this year after a couple of seasons at Warringah, his discipline and determination were evident. He plays his cricket with a lot of maturity and was a real asset at the top of the order. He also did a good job behind the stumps. As he knows there were a few blemishes occasionally but his work ethic is right up there with anyone.



Jacob O'Sullivan

Jacob had a solid season with a couple of beautiful innings, but also had 4 scores less than 3. He needs to work hard on the early part of his innings and the rest will follow. His medium pacers were again very handy picking up a few key wickets when needed. Nice to see his confidence grow through the season.

Michael Counsell

Michael was scouted in the local park cricket. Michael worked hard all year bowling some long spells when needed and absolutely ripped through a few teams just like he does in the nets at Graham's Reserve. However, he had some issues with his run-up and noballs that started to affect his consistency at times. Continued hard work in the future will pay dividends.

Will Akhurst

Will had a solid season but we have only just seen a glimpse of his talent. He is improving each year. In 5s he scored a few good 30s and 40s but the big scores will be his next goal. He had more than a few opposition batsmen well and truly on the back foot as he started to hit the deck hard which was great to see.

Glynn Archer

Glynn was our leading wicket taker in 5th grade this season. When he kept it simple, Glynn was able to build pressure and subsequently took wickets. Early on in the season particularly, he struggled to get his line and length right in his first 2-3 overs but over the season he seemed to find his areas much quicker.

Matt Brewster

Another young gun to make a debut ton in 5th grade this year. Matt seems to only know one speed and I love watching his positive style of play. I would however like to see a bit more discipline at times, particularly early in his innings so he can get used to the pace of the wicket and conditions.

Ben Watts

Ben quietly announced himself on the grade cricket seen this year with some more than tidy left arm orthos. Ben has amazing control of his finger spinners for such a tender age which enabled us to set some quite attacking fields. This pressure resulted in wickets for him and his bowling partner. Very limited opportunities with the bat but keep working. Every innings is a chance to work your way up the order.

Jack Pickering

Jack had a few conflicting commitments this season with his state and national hockey duties. His appearances in 5th grade this year showed he is ready to make the next step but didn't quite do enough to cement his spot in 4s.

Hayden Brown

Hayden is a classic all-rounder but had limited chances to show his full potential with the bat apart from his 49n.o. vs Sutherland. He can swing the ball both ways with his quicker than medium pacers but at times when his length was a bit out. He is more than capable of picking up wickets though and had a fairly healthy strike rate.

Lachlan Kerr

Lachie's back injury stopped him from bowling at all this season. He worked hard on his batting and has shown a noticeable improvement and is a good timer of the ball. When he picks up more 1s and 2s inbetween boundaries he will see bigger scores.

Nick Cohen

Nick spent most of the season in 4s and had a reasonable season without setting the world on fire. Nick has a very compact technique and looks every part the opening batsmen he is. I would like to see him playing down the ground a bit more but otherwise his season scorecard shows a lot of starts and no fifties. Something to work on for next season.

There were also a numerous players who played less than 5 games in 5th grade this year but still made a valued contribution. These were Abhijeet Virdi, Toby Poole, Ned Hole, Mickey Edwards, Sam Hole, Joel Mason, Alex Bain, Brad Wilson, Tully Moffatt, Jake Osborne, Brynn Mendel, Will Dawes, Todd Harper, Matt White, and Jacob de Angelis.

In summary, we played some great cricket this year and dominated some teams including the two eventual grand finalists. Nevertheless, the energy and spirit of the team throughout the year made it a pleasure to be captain and I am very grateful for the effort, support and enthusiasm of the players, coaches, board, sponsors and supporters.

Congratulations to everyone for a great season.

Simon Waddington 5th Grade Captain 2016/17



5th Grade Batting Stats

Position	Name	Matches	Inn	N/O	100 s	50s	HS	Runs	Avg	Ct/St
1	Will Outred	10	11	1	1	2	100*	394	39.40	5
2	Dominic Wheeler	10	11	1	0	3	73*	315	31.50	14/3
3	Matthew Brewster	8	7	0	1	1	113	237	33.86	3
4	Jacob O'Sullivan	10	9	0	0	1	58	200	22.22	3
5	Mickey Edwards	4	4	1	1	1	103*	199	66.33	4
6	William Akhurst	8	6	1	0	0	45	181	36.20	5
7	Jack Pickering	5	4	1	0	2	96	167	55.67	2
8	Jonah Anderson	11	10	0	0	0	29	138	13.80	4
9	Nick Cohen	5	5	1	0	0	46	132	33.00	1
10	Lachlan Kerr	5	6	1	0	0	37	90	18.00	1
11	Hayden Brown	7	6	3	0	0	49*	78	26.00	1
12	Simon Waddington	10	8	3	0	0	19*	70	14.00	7
13	Michael Counsell	13	4	1	0	0	26	55	18.33	6
14	Toby Poole	3	3	1	0	0	44*	50	25.00	2
15	Joel Mason	2	2	1	0	0	23*	41	41.00	1
16	Edmund Hole	3	2	0	0	0	35	36	18.00	0
17	Samuel Hole	1	1	0	0	0	35	35	35.00	1
18	Jake Osborne	2	2	0	0	0	23	32	16.00	0
19	Glyn Archer	9	4	2	0	0	18*	31	15.50	4
20	Matt White	1	1	0	0	0	16	16	16.00	1
21	Abhijeet Virdi	2	2	1	0	0	13*	15	15.00	1
22	Ben Watts	8	2	2	0	0	6*	8	N/A	1
23	Todd Harper	1	1	0	0	0	3	3	3.00	0
24	Alexander Bain	4	1	1	0	0	2*	2	N/A	1
25	Tully Moffat	1	1	1	0	0	1*	1	N/A	0
26	, Brynn Mendel	1	1	0	0	0	1	1	1.00	0
27	Brad Wilson	1	1	0	0	0	0	0	0.00	0

5th Grade Bowling Stats

Position	Name	Matches	Overs	Mdns	Runs	Wkts	Avg	5 WI	BB
1	Glyn Archer	9	89.1	16	262	18	14.56	0	4 for 15
2	Michael Counsell	13	136.4	23	464	15	30.93	2	5 for 15
3	Ben Watts	8	94	26	246	13	18.92	1	5 for 36
4	Jonah Anderson	11	102	24	310	10	31.00	0	3 for 28
5	Hayden Brown	7	49.5	4	185	8	23.13	0	3 for 15
6	Jacob O Sullivan	10	55	16	167	7	23.86	0	3 for 15
7	Will Outred	10	41	4	183	7	26.14	0	3 for 45
8	Alexander Bain	3	26.1	7	57	6	9.50	0	4 for 15
9	William Akhurst	8	27	5	84	6	14.00	0	2 for 14
10	Brad Wilson	1	8.5	5	27	5	5.40	1	5 for 27
11	Nick Cohen	5	7	0	24	4	6.00	0	4 for 24
12	Matt White	1	5	1	14	2	7.00	0	2 for 14
13	Edmund Hole	3	2	0	9	1	9.00	0	1 for 9
14	Abhijeet Virdi	2	17	6	29	1	29.00	0	1 for 16
15	Simon Waddington	10	16	2	46	1	46.00	0	1 for 5



Position	Name	Matches	Overs	Mdns	Runs	Wkts	Avg	5 WI	BB
16	Jake Osborne	2	2	0	15	0	N/A	0	0 for 15
17	Tully Moffat	1	4	1	24	0	N/A	0	0 for 24

5th Grade Match Results

RND	Dates	Score	Result	Score	Venue
1	24 th Sep 16	Manly-Warringah 8-210 N Cohen 46, W Akhurst 42, D Wheeler 31	def	Eastern Suburbs 138 B Wilson 5-27, G Archer 2-31	Manly Oval
2	1st Oct 16	Manly-Warringah 1-69 N Cohen 31*	def	Bankstown 67 M Councell 5-15, A Bain 2- 14	Manly Oval
3	8 th Oct 16 15 th Oct 16	Sydney University 213 A Bain 4-15, H Brown 3-15 and 1-39	def by	Manly-Warringah 5-233 (dec) W Outred 72, J Pickering 53*, E Hole 35, W Akhurst 33	Camperdown Oval
4		Manly-Warringah 70 J Anderson 26 and 8- 189 L Kerr 34, M Brewster 29, J O'Sullivan 25	def by	Penrith 202 G Archer 3-28 (inc hat- trick), W Akhurst 2-23	Manly Oval
5	5 th Nov 16 12 th Nov 16	Sutherland 4-295 G Archer 3-66	def	Manly-Warringah 6-291 (dec) W Outred 67, J O'Sullivan 58, M Brewster 57, H Brown 49*, D Wheeler 32	Tonkin Park
6	19 th Nov 16 26 th Nov 16	North Sydney 120 M Councell 5-60, H Brown 2-17, G Archer 2- 29 and 58 G Archer 4- 15, J O'Sullivan 3-15	def by	Manly-Warringah 2-274 (dec) M Brewster 113*, D Wheeler 73*, T Poole 44*, W Outred 34	Tunks Park
7	3rd Dec 16 10 th Dec 16	Manly-Warringah 7-281 (dec) J Pickering 96, D Wheeler 64, J O'Sullivan 37, J Anderson 29	drew	Sydney 8-197 B Watts 3-46, M Councell 2-47	Mike Pawley Oval
8	17 th Dec 16	Parramatta	drew	Manly-Warringah	Charles McLaughlin
9	7 th Jan 17	Western Suburbs 5-101	def	Manly-Warringah 100 W Outred 30	Punchbowl Oval



RND	Dates	Score	Result	Score	Venue
10	14 th Jan 17	Manly-Warringah 207 W Outred 38, L Kerr 37, M Councell 26	def by	Campbelltown-Camden 9-208 J Anderson 3-28, J O'Sullivan 2-39	Mike Pawley Oval
11	21st Jan 17 28 th Jan 17	Randwick-Petersham 140 B Watts 5-36 and 4- 105	def by	Manly-Warringah 3-243 (dec) M Edwards 103*, W Outred 100*	Kensington Oval
12	4 th Feb 17	Manly-Warringah 6-220 D Wheeler 70, W Akhurst 39* M Edwards 37, S Hole 35	def	St George 142 B Watts 3-31, W Akhurst 2-14, J Anderson 2-49	Mike Pawley Oval
13	11 th Feb 17 18 th Feb 17	Manly-Warringah 7-149 J O'Sullivan 32, N Cohen 27	drew	Fairfield-Liverpool 0-1	Mike Pawley Oval
14	17 th Feb 17 4 th Mar 17	Northern District	drew	Manly-Warringah	Storey Park
15	11 th Mar 17	Manly-Warringah 9-237 M Edwards 55, J O'Sullivan 46, W Akhurst 45	def by	Hawkesbury 9-238 N Cohen 4-24, W Outred 3-45	Bensons Lane 3





Poidevin Gray Report

Position	Team	Ρ	wo	W1	D	L1	LO	Wkts Lost	Runs For	Wkts Taken	Runs Agst	Points	
1st	Manly-Warringah	6	0	6	0	1	0	39	1357	57	1121	38	

This year's PG's competition was one of the most enjoyable I have had playing cricket. Not only did we succeed in finishing Minor Premiers of the campaign, but also got to play with a great group of guys and very talented cricketers.

What we all wanted this year was to enjoy each other's company on game day which we did in every game which contributed to our success. We had such a positive team this year which I have captured in the player's report. Nothing was ever an issue with the boys, whether it was coming to the ground early to set up or staying behind to pack up. Everything we needed to do we approached as a team. This created a tight bond amongst the boys.

I would like to acknowledge the amazing group of people that helped us achieve the great results. Tim Cruickshank was our coach and was fantastic amongst the team and around the boys. Timmy provided us with his insight and knowledge of the game and was always there to help us out when required. Timmy played a huge part in our team's success this year. Cameron Merchant also helped out with the coaching of PG's. It was great to have Nappa involved with the team as he has such a calming influence around people and always provided us with strategies to approach certain situations.

Dave Gardiner was fantastic to have as part of the team this year. He prepared us well and provided whatever the boys needed. He always made sure we had a great warm up and that we were in a good head space to approach the day's play.

A big thank you to Gordon Curry for scoring. Everything you do for our club Gordon is appreciated and we all love having you around. To everyone who played a part in our team this year we thank you for making it one of our most enjoyable and successful PG's campaign.

Will Wolter

Will was a great person to have up the order as he could provide both aggressive and defensive batting when needed. A great person to have in the team as he's a great team man and is always positive. It's been great captaining Will this year as he was always someone you could give a role to and know it'll get done to the best of his ability.

travelsin

Aiden Bariol

I was fortunate enough to play with Aiden most games this year whether it was in 2nd grade or PG's and he has improved out of sight as a cricketer. The knowledge he has of the game was great to have around this year and the results can speak for themselves as he's had one of the best cricket seasons he's ever had. Great stuff this year mate.

Jack Edwards

Jack had a great year playing a lot of first grade and you could tell the experience he gained from playing in the higher grades developed him as a cricketer. The mental strength he used in certain situations was exactly what the team needed. Jack is one of those keys players to have in your team not only because he has more experience but he has the ability to take the game into his own hands and change it within a matter of balls. Been great captaining and working with you this year mate.

Ollie Davies

Ollie was the youngest of the group but that didn't stop him putting his hand up and taking ownership when the pressure was on. Ollie at the start of the year was quite nervous giving up his U16 rep cricket to play PG's but it didn't show as he was as energetic as anyone else and loved being out there. Ollie showed everyone this year why he's going to have a career in cricket if he sticks to it. The determination he has to do well is outstanding and he doesn't back down on any situation. Great year this year mate loved captaining and playing alongside you.



Jimmy Crombie

One of the greatest blokes going around. Such a great team man and an absolute gun in the field. He can also be used with the bat and the ball whenever needed which was a huge advantage to us this year. Well done on a good year mate was great captaining you.

Jake Carden

What a year this man had. Such a valuable player for our side this year as and he showed himself and everyone else what he can do. Jake was a different player this year as he had the belief in himself that he could control the game when he had a bat or a ball in his hand. You could also see that he had gained the experience of playing in the higher grades and the different situations he had been under as he was calm in the toughest parts of our season when the pressure was on. Awesome year mate.

Zach Trewartha

Having played with Zachy for so long I knew what I was going to going to get and that was someone who would give you 100% and be positive around the group which he was and did this year. Such a good fielder as you always have been and was good to throw the ball too when needed to bowl. With the bat he always did what was asked of him which was usually be the 'hitter' which is why he doesn't have the stats that back up the year he had this year. Like always mate love playing with you.

Joe Graham

What a great person this bloke was to captain. Using all the experience he gained from the higher grades Joey came onto bowl and usually made the batsmen look silly. Joey normally bowled early and played a huge part building pressure through the middle overs and bowling consistently allowing him to get maximum overs. Joey would be so happy with the year as he's accomplished a lot in PG's and first grade.

Josh Wigney

Josh really led from the front this year in the bowling department opening the bowling every game. Having that extra pace 'Wiggers' usually built pressure early allowing us to continue the momentum through the middle overs and then he was used at the end to attack the tail enders and 'finish them off'. Josh as any captain would agree is the bloke in your team that bends his back all day for you and always does what's asked of him.

Ben Falconer

Ben along with Josh lead from the front this year as the pair both opened together. Ben provided that consistent in left arm in swing. Ben was always thinking which as a captain you love and was always coming up with ideas to attack the batsmen with pressure and getting them out. Ben usually bowled all his overs at the start as he was seen as a new ball bowler and did it well. As usual a great man to have in the team as he's good for a laugh.

Will Akhurst

Will only played the 2 games for us this year but showed what he could do in both games he played. Will provided great energy amongst the team when he was 12th man and was onto everything and all he wanted to do was help out. Look forward to the next couple of years mate.

Ned Hole

Unfortunately Ned didn't get a chance to play this year but when called upon to do 12th man he was always there and did it with such enthusiasm and energy. Was great having you around the team and looking forward to the coming years.

Although it was a great year, I still can't help but think that we missed out on a great opportunity to go deep into the finals and challenge for the premiership. However I am looking forward to doing just that again next season.

Sam Gainsford Poidevin Gray Captain 2016/17



Poidevin Gray Batting Stats

Position I	Name	Matches	Inn	N/O	100 s	50 s	HS	Runs	Avg	Ct/St
1 9	Sam Gainsford	7	7	2	0	3	69*	312	62.40	3
2 /	Aiden Bariol	7	7	0	1	0	109	212	30.29	10/3
3 J	Jack Edwards	6	6	0	0	2	65	208	34.67	5
4	William Wolter	7	7	0	0	0	39	154	22.00	7
5 J	Jake Carden	7	6	2	0	1	60*	148	37.00	2
6 (Oliver Davies	6	6	1	0	1	51*	122	24.40	4
7 」	James Crombie	7	5	1	0	0	34	65	16.25	0
8 2	Zach Trewartha	7	6	1	0	0	16	38	7.60	0
9 J	Joseph Graham	7	5	3	0	0	11*	29	14.50	0
10 」	James Boyer	1	1	1	0	0	19*	19	N/A	1
11 J	Joshua Wigney	7	3	1	0	0	10	16	8.00	1
12	William Akhurst	4	1	0	0	0	12	12	12.00	0
13 1	Ben Falconer	7	2	2	0	0	6*	10	N/A	5





Poidevin Gray Bowling Stats

Position	Name	Matches	0	Μ	Runs	Wkts	Avg	5fa	Avg	Ct/ St
1	Jack Edwards	6	40.2	8	144	12	12.00	1	5 for 27	
2	Joshua Wigney	7	43.3	5	193	12	16.08	0	4 for 36	
3	Sam Gainsford	7	46.3	7	164	10	16.40	0	4 for 21	
4	Jake Carden	7	42	3	165	9	18.33	0	2 for 15	
5	Ben Falconer	7	32.5	2	158	7	22.57	0	3 for 31	
6	Joseph Graham	7	56	7	219	5	43.80	0	3 for 39	
7	Zach Trewartha	7	11	2	70	2	35.00	0	1 for 9	
8	Oliver Davies	6	3	0	9	0	N/A	0	0 for 9	
9	William Akhurst	4	5	0	23	0	N/A	0	0 for 23	
10	James Crombie	7	9	0	39	0	N/A	0	0 for 9	







Green Shield Report

Position	Team	Ρ	wo	W1	D	L1	LO	Wkts Lost	Runs For	Wkts Taken	Runs Agst	Points	
9 th	Manly-Warringah	7	0	4	1	2	0	42	779	52	911	24	

The 2016/17 Green Shield season began with the challenge of repeating the prior year's success. After the previous two seasons, the Green Shield boys were hungry to go one step further, and win that premiership that the U/16 Manly side, has yet to do for a while.

We set out a goal at the beginning of the season to play as hard as possible and take things one game at a time, and we were faithful that the results would follow. After David Gainsford stepped aside, club legend and life member Mike Pawley jumped on board to fill in the coaching role in which the players were all so appreciative of.

Mike's keen interest in Green Shield allowed him to bring the same passion he has always had to the table, and pass on his wisdom to the boys.

The group of players that made up this side were rather inexperienced, both on a grade cricket scene as well as Green Shield. With only 7 U/16 players, and 8 U/15's, this was always going to be a challenge for us this year due to the toughness of the Green Shield competition. With Mike's guidance and Ollie Davies leadership the season was shaping up to be a promising one coming into Round 1.

Unfortunately our best player in Ollie was unavailable for the most part of our season, only playing the two matches. However, this opened a new door for other players in the group to stand into the leadership role. Luca Franks, William Greenland, Ben Watts and Jordan Brewster all had a taste of what it is like to captain. To their credit each of the boys did a solid job, especially considering their lack of experience in the position.

In these matches, all players had their moments which contributed towards a successful season. Highlights including a blistering 93 against Sydney Uni from Jake Osborne, a gritty, match-winning 60 not out from Kyle Martin against Hawkesbury and Ben Watts putting on a masterclass of spin bowling with 5/8 at Manly oval. All these performances played a big role in our 4 victories this season.

The season on the whole was a great success. Entering the last round we had everything to play for, with a finals spot booked had we won the match. Unfortunately, eventual premiers Sydney were a class above that day and gave our side a great lesson in how to play one day cricket. The loss was unfortunately heavy enough to see our quotient plummet and keep us out of the top 8. With Ollie coming back for the finals series, we would most definitely have had a chance of taking out the title.

That wasn't meant to be this season, however 8 members of this current squad will qualify for the upcoming Green Shield season. Their experiences will hold not only themselves, but the squad in great stead for some greater success in the coming year.

This season saw the following player's part of the Green Shield squad:

Oliver Davies

Immense talent with maturity well beyond his years. His class was displayed both on and off the field in the limited matches he played. Had the pleasure of not only coaching Ollie this season, but also as a team mate in 2nd Grade. Looking forward to seeing you continue to develop over the coming years.

Will Greenland

A very fundamentally sound, all-round cricketer. An exceptional leader as well. Keep improving all aspects of your game and I'm sure you will go far with your cricket. You were a pleasure to coach all season.

Kyle Martin

Kyle played arguably the best Innings of the season in my mind. In conditions barely suitable for the beach, Kyle grinded out a match winning 60* out at Hawkesbury in 40+ degree heat, outstanding effort.



travelsim

This showcased Kyle's high level of fitness and his hard-working attitude that I'm sure will hold him in great shape for the rest of his sporting career.

Luca Franks

Luca had a great season with the ball. Our leading wicket taker who continuously made early in-roads throughout the course of the season. Exceeded expectations with the ball and did a phenomenal job. Keep working on all aspects of your game and I'm sure you'll be playing higher grades at Manly in the future.

Jordan Brewster

Delight to coach all season. Had some great moments with the ball however didn't quite live up to his potential with the bat. With a bit more self-belief, your cricketing will go to the next level.

Harry Kantor-Smith

Unfortunately sustained a back injury that prevented you from showcasing your full range of ability. However you had good moments with the bat including that match defining partnership at Manly oval earlier in the season. Solid all-round cricketer with a great cricket brain.

Byron Bates

Despite having limited opportunities throughout the season, you again provided great contributions in multiple games. You were a very easy going man who did whatever the team needed of him, and never once complained. A coach's dream Bazza, all the best.

Jake Osborne

Along with Luca, our most consistent performer of the year. Some of the talent Jake showcased the competition this year gives me great excitement to see what he will bring to the table next season. A very coachable young man, always attentive and asking for advice when needed. Special talent with a long future at Manly ahead of him.

Ned Barnet

Another solid all-round cricketer with a brilliant set of hands. Ned took some great catches throughout the course of the season. With a bit more consistency with both bat and ball, Ned will be a large part of our overall success next season.

Jarod Colyer

Unfortunately for Jarod he was exposed to roles that were a little unusual for him being an opening batsmen most of his cricketing life. His rep cricketing success unfortunately didn't role into the Green Shield season however I feel it was a great learning curve for your cricketing career, and you will come back bigger and better next season. A great bloke and a pleasure to coach.

Bailey Kenzie

A constant source of entertainment amongst the group. Bailey had great moments both on and off the field throughout the season. Given the role of bowling with a much newer ball than he is used to, he stood up to the task and similarly to Luca, made crucial early in-roads and always bowled economically. With a bit of work on his fitness Bailey will see the consistency with the ball go to a whole new level.

Aidan Bennett

Your classic lower order bat who is more concerned about how far his 6's go than his run total. I challenge you Aidan to use the great ball-striking ability you have to shape yourself into a genuine all-rounder in the coming years. Your bowling was very reliable and your consistency all season played a big part in our success.

Brynn Mendel

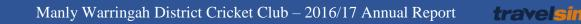
Exceptional salad. Jokes aside you were a delight to coach all season. Your keeping was solid however it has plenty of room for improvement. I challenge you to continue to work hard on that as well as your batting leading into next summer and the years to come.

Josh Park

Unfortunately your season wasn't to be with a poorly timed injury. Your left arm pace would have provided great variety in our bowling line-up. One thing I will say is you showed a lot of character and selflessness throughout the season. You were at every game supporting the boys, helping with drinks, warm-ups etc. A lot to like about you Joshy, not just as a cricketer but as a bloke as well.

Ben Watts

Benny was exceptional throughout the entire season. His green shield success led to an eventual 5th grade





debut in which he became a more permanent fixture in that side as the season went on. A very talented young spinner with many years at Manly ahead of him.

I would like to express my gratitude for the fantastic support staff this season.

Pathway manager Ross Denny was a great help to myself and Mike throughout the entire season. Personally, I entered the summer not knowing a great deal about a few of the individual's in the group, Ross was quick to help us understand the players strengths and weaknesses and allowed us to shape the preseason in a much more productive manner than we would have without him. Thank you again Ross, you were a pleasure to work with.


Clint Colyer, came on board as the team manager for the season. Clint did a spectacular job and his enthusiasm in the role, made life so much easier as a coach. From the little 1%'s on game days to his emailing and communicating with the parents again made the season run smoothly. Thank you again Clint.

Alan Wright, Langdon Gould, Don Sellin, Roy Vumbaca, David Gardiner and Todd Harper. Thank you all for your match day support throughout the year. From helping with warm-ups, to scoring, to setting up the ground, to running drinks for the players, your efforts didn't go unnoticed and thank you for your continuous passion for the Green shield group and all you gentlemen continue to do for our great club. To the parents. As a rookie coach with little prior experience in any sort of coaching role, I can't express enough how grateful I am for the support you all showed me throughout the season. As well as this, your commitment as a group to each and every match of the season, despite our long trips out west, you all still made an effort to come and support the team. This was something I was personally stoked to see, and hopefully it continues for years to come. To Scott Osborne, thank you for organising the team bonding event at Royal Far West. This played a massive role in developing the relationships between the players. The afternoon teas were the best in the country and a big thank you to the mums especially for their fantastic work during home games. The umpires and opposition coaches were constantly astounded by your efforts, as were the players and other supporters. Thank you again.

To Mike. Thank you for your leadership and guidance of not only the group, but also myself in a new role. The lessons and experience you passed on to me about coaching I am extremely appreciative of. Your challenging nature and passion is infectious and it was a pleasure to spend quality time with you over the summer.

Cheers,

Tom Kaye 2016/17 Green Shield Assistant Coach





Green Shield Batting Stats

Position	Name	Matches	Inn	N/O	100 s	50 s	HS	Runs	Avg	Ct/St
1	Jake Osborne	6	6	1	0	2	93*	195	39.00	0
2	Kyle Martin	5	4	0	0	1	56	79	19.75	2
3	Ned Barnet	6	6	2	0	0	20	77	19.25	1
4	Oliver Davies	2	2	0	0	1	71	76	38.00	2
5	Harry Kantor-Smith	6	5	0	0	0	36	53	10.60	0
6	Byron Bates	5	4	0	0	0	28	42	10.50	2
7	William Greenland	6	5	3	0	0	16*	33	16.50	4
8	Aiden Bennett	6	3	0	0	0	10	28	9.33	0
9	Jarrod Colyer	5	4	1	0	0	15*	26	8.67	1
10	Luka Franks	5	3	0	0	0	9	21	7.00	1
11	Jordan Brewster	5	4	2	0	0	8*	14	7.00	1
12	Brynn Mendel	5	3	1	0	0	4	5	2.50	1
13	Bailey Kenzie	5	2	0	0	0	3	3	1.50	1
14	Ben Watts	6	2	1	0	0	1	1	1.00	2

Green Shield Bowling Stats

Position	Name	Matches	Overs	Mdns	Runs	Wkts	Avg	5 WI	BB
1	Luca Franks	5	29	2	109	11	9.91	0	4 for 28
2	Ben Watts	6	44.5	6	150	11	13.64	1	5 for 8
3	Aiden Bennett	6	32.1	4	92	5	18.40	0	2 for 7
4	Jordan Brewster	5	31	3	122	5	24.40	0	2 for 23
5	William Greenland	6	35	3	157	5	31.40	0	2 for 33
6	Bailey Kenzie	5	27	4	80	4	20.00	0	2 for 27
7	Jake Osborne	6	6.3	0	23	3	7.67	0	3 for 23
8	Kyle Martin	5	2	0	11	1	11.00	0	1 for 11
9	Oliver Davies	2	13	2	37	1	37.00	0	1 for 27
10	Harry Kantor-Smith	6	4	0	17	0	N/A	0	0 for 17
11	Ned Barnett	6	23	2	101	0	N/A	0	0 for 6





Green Shield Match Results

RND	Dates	Scores	Result	Scores	Venue
1	15 th Dec 16	Gordon	drew	Manly-Warringah	Killara Oval
2	20 th Dec 16	Manly-Warringah 9-176 O Davies 71, H Kantor-Smith 36	def	Campbelltown-Camden 174 B Watts 2-32, W Greenland 2-39	Manly Oval
3	22 nd Dec 16	Blacktown 5-46 L Franks 3-11, A Bennett 2-7	def	Manly-Warringah 45	Joe McAleer Oval
4	3rd Jan 17	Manly-Warringah 4-169 J Osborne 93*	def	Sydney University 168 L Franks 4-28, J Osborne 3-23	Manly Oval
5	5 th Jan 17	Manly-Warringah 4-128 J Osborne 54, B Bates 28	def	Fairfield-Liverpool 123 B Watts 5-8, L Franks 2-12, J Brewster 2-23	Manly Oval
6	10 th Jan 17	Hawkesbury 173 B Watts 3-31, B Kenzie 2-27, W Greenland 2-33	def by	Manly-Warringah 5-176 K Martin 56, J Osborne 27	Owen Earle Oval
7	12 th Jan 17	Manly-Warringah 85	def by	Sydney 7-227 J Brewster 2-42	Manly Oval





STAY A LITTLE LONGER AT QUEST MANLY

Overlooking beautiful Sydney Harbour, Quest Manly is your ideal home away from home. Whether staying for a night or a week, our stylish newly refurbished apartments provide the space and convenience to unwind and relax.

We offer studio, one and two bedroom apartments to accommodate the whole family. We also offer complimentary Foxtel iQ2, WiFi internet and luxury toiletries.

Come and stay a night and see why our guests don't want to leave.



Visit **questmanly.com.au** or call 02 9976 4600

2016/17 Consolidated Statistics

Player	Μ	Inn	NO	100s	50s	HS	Runs	Ave	CT / ST	0	Μ	R	W	Avg	5W	BB
Will Akhurst	15	12	1	0	1	54	269	24.45	6	62	12	184	10	18.40	0	2 for 14
Sam Alexander	13	5	0	0	0	16	33	6.60	4	128	21	522	19	27.47	0	3 for 22
Matthew Alexander	16	11	8	0	0	18	71	23.67	5	160.2	21	567	27	21.00	2	6 for 68
Jonah Anderson	11	10	0	0	0	29	138	13.80	4	102	24	310	10	31.00	0	3 for 28
Glyn Archer	13	7	4	0	0	18	49	16.33	5	120.1	20	378	25	15.12	1	5 for 44
Alexander Bain	14	9	4	0	0	33	58	11.60	4	97.1	27	219	16	13.69	0	4 for 15
Aidan Baker	2	2	0	0	2	87	160	80.00	1	17	1	59	3	19.67	0	2 for 30
Aiden Bariol	14	14	2	1	2	144	419	34.92	23/6	0	0	0	0	N/A	0	N/A
Ahillen Beadle	17	15	4	1	2	109	567	51.55	8	126.4	15	541	29	18.66	2	5 for 60
Taylor Beatty	17	8	4	0	0	30	68	17.00	7	134	19	600	19	31.58	1	5 for 43
Ryan Bishop-Perrett	15	8	4	0	0	12	36	9.00	5	144.5	20	497	18	27.61	1	5 for 20
James Boyer	9	11	2	0	0	47	230	25.56	9/2	0	0	0	0	N/A	0	N/A
Matthew Brewster	12	11	0	1	1	113	252	22.91	7/1	0	0	0	0	N/A	0	N/A
Hayden Brown	7	6	3	0	0	49	78	26.00	1	49.5	4	185	8	23.13	0	3 for 15
Max Burgess	14	13	1	0	0	45	197	16.42	5	45.3	3	136	7	19.43	0	3 for 28
Jake Carden	15	8	0	0	0	24	68	8.50	4	141	33	429	19	22.58	0	3 for 16
Nick Cohen	14	16	1	0	0	46	275	18.33	1	10	0	31	4	7.75	0	4 for 24
Michael Counsell	14	4	1	0	0	26	55	18.33	6	140.4	23	483	15	32.20	2	5 for 15
James Crombie	16	15	1	0	1	53	276	19.71	9	63	6	188	13	14.46	0	3 for 20
James Crosthwaite	18	19	2	1	5	103	686	40.35	16/1	2	0	10	0	N/A	0	0 for 10
Adam Crosthwaite	18	19	1	2	2	195	717	39.83	11	1	0	2	1	2.00	0	1 for 2
Tim Cruickshank	2	2	0	0	0	14	22	11.00	0	0	0	0	0	N/A	0	N/A
Jordan Daly	15	13	0	0	2	77	268	20.62	11	1	0	13	0	N/A	0	0 for 13
Billy D'Arcy	16	18	3	2	3	120	545	36.33	1/1	0	0	0	0	N/A	0	N/A
Ollie Davies	13	10	2	1	1	112	331	41.38	7	17.2	5	65	2	32.50	0	1 for 1
Luke Edgell	5	6	0	0	1	50	132	22.00	2	19	2	74	2	37.00	0	1 for 34
Jack Edwards	15	12	1	0	1	52	163	14.82	7	86.5	15	336	7	48.00	0	2 for 20
Mickey Edwards	9	8	3	1	1	103	237	47.40	4	24.2	3	85	2	42.50	0	2 for 33
Warren Evans	15	13	3	0	0	24	98	9.80	3	105	33	265	21	12.62	0	4 for 12
Ben Falconer	16	8	4	0	0	20	30	7.50	9	111.1	14	374	22	17.00	0	4 for 43
Ryan Farrell	18	14	3	1	0	105	302	27.45	8	35.5	1	214	4	53.50	0	3 for 35
Sam Gainsford	19	16	3	0	2	54	279	21.46	5	99	17	363	15	24.20	1	5 for 23
Joseph Graham	13	13	3	0	1	76	160	16.00	3	109	22	263	18	14.61	0	4 for 29
Jacob Graham	18	7	3	0	0	4	26	6.50	5	228.3	28	924	37	24.97	3	7 for 148
Adam Gummer	13	14	1	0	2	80	338	26.00	4/1	8	1	33	2	16.50	0	2 for 32
Todd Harper	1	1	0	0	0	3	3	3.00	0	0	0	0	0	N/A	0	N/A
Ned Hole		13	2	0	1	53	170	15.45	5	43	7	163	7	23.29	0	2 for 15
Sam Hole	4	4	0	0	0	35	94	23.50	1	0	0	0	0	N/A	0	N/A



Manly Warringah District Cricket Club – 2016/17 Annual Report

travelsin

Player	М	Inn	NO	100s	50s	HS	Runs	Ave	CT / ST	0	Μ	R	W	Avg	5W	BB
Andrew Jamieson	12	8	1	0	0	18	35	5.00	3	100.3	34	244	13	18.77	0	3 for 26
Thomas Kaye	15	16	1	0	4	76	412	27.47	4	100	22	288	18	16.00	0	4 for 24
Lachie Kerr	5	6	1	0	0	37	90	18.00	1	0	0	0	0	N/A	0	N/A
Jay Lenton	14	12	2	1	5	110	446	44.60	15/6	0	0	0	0	N/A	0	N/A
Dylan Marshall	14	11	2	0	0	25	66	7.33	3	171.4	47	568	28	20.29	0	4 for 45
Joel Mason	2	2	1	0	0	23	41	41.00	1	0	0	0	0	N/A	0	N/A
Daniel McKenna	13	11	2	1	1	100	240	26.67	5	115.4	21	392	16	24.50	0	3 for 12
Nick McLachlan	9	7	0	0	0	17	62	8.86	2	32	8	86	4	21.50	0	2 for 16
Brynn Mendel	1	1	0	0	0	4	1	1.00	0	0	0	0	0	N/A	0	N/A
Cameron Merchant	13	12	4	1	0	111	316	39.50	6	0	0	0	0	N/A	0	N/A
Tully Moffat	1	1	1	0	0	1	1	N/A	0	4	1	24	0	N/A	0	0 for 24
Stephen O'Keefe	3	1	1	0	0	39	39	N/A	2	65.5	20	128	15	8.53	1	9 for 54
Jake Osborne	2	2	0	0	0	93	32	16.00	0	2	0	15	0	N/A	0	0 for 15
Jacob O'Sullivan	10	9	0	0	1	58	200	22.22	3	55	16	167	7	23.86	0	3 for 15
William Outred	13	15	2	1	2	100	434	33.38	8	59.2	9	219	9	24.33	0	3 for 45
Jack Pickering	9	7	1	0	2	96	196	32.67	2	0	0	0	0	N/A	0	N/A
Toby Poole	8	8	1	0	0	44	99	14.14	2	0	0	0	0	N/A	0	N/A
Jarrod Rawlings	15	16	2	1	2	154	605	43.21	10	0	0	0	0	N/A	0	N/A
Jack Ritchie	15	16	3	0	3	67	264	20.31	10	8	0	50	0	N/A	0	0 for 11
Ross Trewartha	4	4	0	0	1	70	133	33.25	0	0	0	0	0	N/A	0	N/A
Zach Trewartha	15	16	1	0	0	30	138	9.20	4	46.5	13	153	8	19.13	0	3 for 27
Abhijeet Virdi	2	2	1	0	0	13	15	15.00	1	17	6	29	1	29.00	0	1 for 16
Arshdeep Virdi	15	15	4	0	1	62	291	26.45	5	34.4	3	187	4	46.75	0	2 for 19
Michael Visser	14	8	3	0	0	39	70	14.00	2	190	31	751	29	25.90	3	5 for 31
Isaiah Vumbaca	15	15	3	0	0	49	262	21.83	4	133	17	501	17	29.47	0	3 for 25
Simon Waddington	10	8	3	0	0	19	70	14.00	7	16	2	46	1	46.00	0	1 for 5
Jarrod Walter	2	2	0	0	0	16	26	13.00	2	0	0	0	0	N/A	0	N/A
Ben Watts	8	2	2	0	0	10	12	N/A	1	94	26	246	13	18.92	2	5 for 36
Sam Webber	14	14	2	0	1	62	239	19.92	24/2	0	0	0	0	N/A	0	N/A
Logan Weston	19	16	3	1	2	101	457	35.15	8	10.1	0	50	2	25.00	0	2 for 3
Dom Wheeler	14	15	2	0	3	73	365	28.08	17/4	0	0	0	0	N/A	0	N/A
Matt White	2	1	0	0	0	16	16	16.00	1	5	1	14	2	7.00	0	2 for 14
Matty White	18	6	1	0	0	19	20	4.00	3	141	15	673	19	35.42	0	4 for 47
Josh Wigney	15	7	6	0	0	7	26	26.00	3	132.5	28	414	20	20.70	0	3 for 9
Brad Wilson	15	8	3	0	0	12	37	7.40	3	147.2	36	416	23	18.09	2	5 for 11
Will Wolter	14	15	0	0	5	95	476	31.73	4	100	0	0	0	N/A	0	N/A

Note: Stats include all 1st Grade one day and T20 matches, but do not include PG's or Green Shield stats.



travelsim

Club Records 1878 - 2016

FIRST GRADE			
Category	Name	Record	Year
Highest Individual Score	M Phelps	233*	1999-00
Highest Season Aggregate	A Crosthwaite	1,225	2014-15
Highest Season Average	J Burke	80.75	1947-48
Most Wickets in a Season	J Randall	78	1909-10
Best Bowling Average	J Burke	6.13	1952-53
Best Bowling Figures	J.M Gregory	9 for 24	1923-24
Most Dismissal by a Wicketkeeper	M Atkinson	56 (52ct/4st)	2005-06
SECOND GRADE	Mauro	Deserved	Veer
Category	Name	Record	Year
Highest Individual Score	C A Glassock	261	2001-02
Highest Season Aggregate	D Gee	843	1904-05
Highest Season Average	A Lowe	86.70	2012-13
Most Wickets in a Season	J Randall	88	1904-05
Best Bowling Average	R Walton	6.54	1972-73
Best Bowling Figures	R Bennett	9 for 30	1948-49
Most Dismissal by a Wicketkeeper	A Dignan	45 (36ct/9st)	1996-97
THIRD GRADE			
Category	Name	Record	Year
Highest Individual Score	B Clemow	287*	1992-93
Highest Season Aggregate	G Lowe	973	1930-31
Highest Season Average	R Farnell	84.33	1920-21
Most Wickets in a Season	F Brand	79	1922-23
Best Bowling Average	F Lawler	5.81	1899-00
Best Bowling Figures	F Ames	10 for 33	1920-21
Most Dismissal by a Wicketkeeper	B Bilton	38 (34ct/4st)	1986-87
, 1	R Holmes	38 (32ct/6st)	1979-80
FOURTH GRADE			
Category	Name	Record	Year
Highest Individual Score	J Gurd	202	1953-54
Highest Season Aggregate	R Hamman	672	2013-14
Highest Season Average	D Patterson	62.80	1982-83
Most Wickets in a Season	W Bassett	97	1936-37
Best Bowling Average	G Tucker	5.53	1991-92
Best Bowling Figures	G Blades	10 for 27	1959-60
Most Dismissal by a Wicketkeeper	J Petersen	38 (37ct/1st)	2013-14
FIFTH GRADE			
Category	Name	Record	Year
Highest Individual Score	L Anderson	201	2011-12
Highest Season Aggregate	J Stewart	694	1981-82
Highest Season Average	R Trewartha	81.75	2011-12
Most Wickets in a Season	J Maher	55	1981-82
Best Bowling Average	S Hole	7.20	2011-12
Best Bowling Figures	M Youell	9 for 37	1995-96
Most Dismissal by a Wicketkeeper	S Webber	35 (27ct/8st)	2009-10
, , , , , , , , , , , , , , , , , , , ,			



travelsim

POIDEVIN-GRAY SHIELD

Category	Name	Record	Year
Highest Individual Score	T Parsonage	178	1930-31
Highest Season Aggregate	W Athey	465	1977-78
Highest Season Average	I Howell	198.00	1965-66
Most Wickets in a Season	P Philpott	38	1950-51
Best Bowling Average	G Juul	5.80	1995-96
Best Bowling Figures	P Proudfoot	10 for 88	1953-54
Most Dismissal by a Wicketkeeper	A Lowe	16 (13ct/3st)	2012-13

Please Note: PG's Keeper dismissals stats have only been completed back to 1977-78.

AW GREEN SHIELD			
Category	Name	Record	Year
Highest Individual Score	B Shoebridge	169	1988-89
Highest Season Aggregate	J Walter	445	2006-07
Highest Season Average	C Merchant	219.00	1999-00
Most Wickets in a Season	J Barnes	41	1956-57
Best Bowling Average	D Hanlin	5.68	1944-45
Best Bowling Figures	G Blades	10 for 14	1959-60
Most Dismissal by a Wicketkeeper	S Webber	24 (10ct/14st)	2009-10





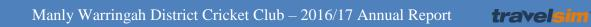
Club Record Partnership

1ST GRADE

MUCKET	DUNC	DATENAEN & THEID COORES	OPPONENT	CEACON
UICKET	RUNS	BATSMEN & THEIR SCORES	OPPONENT	SEASON
-	271	R Fry (159) & G Bush (125)	North Sydney	1990-91
2 ND	319	M Bevan (227) & R Fry (114)	Balmain	1997-98
3 RD	301	T Cruickshank (175) & C Merchant (125)	Sydney University	2006-07
4 TH	231*	M Bevan (152*) & S Bradstreet (107*)	Sutherland	1995-96
5 TH	221	M Phelps (196) & M Faraday (95)	Sutherland	2001-02
6 TH	208	B Adrian (123) & J Gwynne (82)	Mosman	1945-46
7 TH	188	Jack Ritchie (128) & Aidan Baker (62)	Northern Districts	2012-13
8 TH	186*	L Gwynne (147*) & R Freeman (94*)	St George	1924-25
9 TH	127	W Rogers (70) & R Bubb (61)	Northern District	1925-26
10 TH	105	C Harris (65) & G Dunlop (55*)	North Sydney	1925-26
2 nd GRADI	E			
WICKET	RUNS	BATSMEN & THEIR SCORES	OPPONENT	SEASON
1 ST	219	A Turner (137) & N Travers (81)	Glebe	1963-64
1 2 ND	219	I Howell (114) & S Mesite (107)	Sutherland	1976-77
2 3 RD	195	C A Glassock (261) & P Brenner (89)	Sutherland	2001-02
5 4 TH	210*	S Patterson (129*) & J Badyari (106*)	Campbelltown-Camden	2001-02
4 5 TH	177*		Mosman	
5 ^{тн}		D Felton (101*) & J Stewart (75*)		1972-73
5 ^{тн}	223	C A Glassock (261) & R Fry (87)	Sutherland	2001-02
	196	K Pitcher (119*) & G Boyer (108)	Hawkesbury	1989-90
8 TH	189	G Evans (135) & G Boyer (84*)	Mosman	1994-95
9 TH	137	T Beatty (98) & L Diserens (43)	Gordon	2013-14
10 TH	101	D Ogilvy (67*) & J Ferguson (34)	Glebe	1904-05
	_			
3 RD GRAD	E			
WICKET	RUNS	BATSMEN & THEIR SCORES	OPPONENT	SEASON
1 ST	232	A Baker (170*) & J Cox (100)	University of NSW	2007-08
2 ND	176	A Gummer (115*) & M Cole (66*)	North Sydney	2014-15
3 RD	266	R Parker (158) & R Hamman (143)	North Sydney	2006-07
4 TH	222	G Juul (134*) & J Castrisos (119)	Mosman	2002-03
5 ^{тн}	190*	B Clemow (287*) & P Procopis (48*)	Bankstown	1992-93
5 6 ^{тн}	142	D Stevenson (116) & J Castrisos (90)	Balmain	2001-02
7 TH	120	G Beard (88) & P Stabback (30)	Waverley	1968-69
8 TH	133*	B Clemow (71*) & J Warn (58*)`	University of NSW	2002-03
9 TH	223	C Woods (135) & A Freeman (112*)	St George	1899-1900
э 10 ^{тн}	91	C Hughes (69*) & G Holmes (18)	Campbelltown	1988-89
TO	JT	C HURLES (03) & G HOILIES (10)	Campbentown	1200-02

4TH GRADE

WICKET	RUNS	BATSMEN & THEIR SCORES	OPPONENT	SEASON
1 ST	273	B D'Arcy (114*) & L Edgell (152)	Campbelltown-Camden	2015-16
2 ND	173	S Hole (117) & W Wolter (68)	Gordon	2015-16
3 RD	158	J Cox (95) & C M Glassock (73)	Balmain	2002-03
4 TH	225	J Baker (151) & A Baker (123)	Sydney University	2006-07
5 TH	173	A Ward (114) & G Hill (71*)	Petersham	1973-74
6 TH	260	A Parkinson (141) & C Mueller (128)	Hawkesbury	2001-02
7 TH	142	W Evans (132) & M Ferguson (58)	Randwick-Petersham	2007-08
8 TH	151	S Waddington (130*) & S Griffiths (68)	Bankstown	2004-05





WICKET	RUNS	BATSMEN & THEIR SCORES	OPPONENT	SEASON
9 TH	114*	J Pitt (67*) & W Hawkins (50*)	North Sydney	1935-36
10 TH	85	R Woodford (59) & B Murray (42)	North Sydney	1967-68
5 th GRAD	Ε			
WICKET	RUNS	BATSMEN & THEIR SCORES	OPPONENT	SEASON
1 ST	138	J Rawlings (58) & V Rehaan (73)	UNSW	2010-11
2 ND	139	B D'Arcy (72) & H Ferguson (60)	Gordon	2013-14
3 RD	150*	D Tabrett (53*) & L Weston (100*)	Bankstown	2007-08
4 TH	198	W Outred (100) & M Edwards (103)	Randwick-Petersham	2016-17
5 TH	130	R Trewartha (121) & J Garay (43)	Parramatta	2012-13
6 TH	120	M Butcher (96) & T Kaye (45)	Gordon	2010-11
7 TH	63	C Bruce (32) & M Cole (67)	Sutherland	2011-12
8 th	125	L Anderson (201) & D Farrell (50)	Eastern Suburbs	2008-09
9 TH	73	A Virdi (37) & J Boyer (36)	Campbelltown-Camden	2010-11
10 TH	80	R Trewartha (156*) & B Wilson (35)	Randwick-Petersham	2011-12

Please Note: 5th Grade partnership stats were only recorded from 2003-04 onwards.





Career Records of Current Players

Player	Inn	NO	100s	50s	HS	R	Avg	CT / ST	0	Μ	R	W	Avg	5WI	BB
Will Akhurst	24	2	0	1	54	336	15.27	10	96	14	326	15	21.73	0	4 for 47
Sam Alexander	59	29	0	0	21*	300	10.00	23	866.2	149	2,954	156	18.94	10	6 for 68
Matthew Alexander	85	18	0	0	46	1,036	15.46	30	1,083.4	230	3,773	189	19.96	3	6 for 54
Jonah Anderson	23	1	0	0	29	255	11.59	6	245.5	62	674	29	23.24	0	3 for 15
Glyn Archer	7	4	0	0	18*	49	16.33	5	120.1	20	378	25	15.12	1	5 for 44
Alexander Bain	29	10	0	0	33	218	11.47	10	307.1	67	797	46	17.33	0	4 for 14
Aidan Baker	171	14	6	29	172	5,000	31.85	49	828.4	168	2,900	128	22.66	4	8 for 77
Aiden Bariol	47	4	1	4	144	869	20.21	82/10	0.00	0	0	0	N/A	0	N/A
Ahillen Beadle	96	16	5	20	157	3,286	41.08	30	943.1	154	3,386	153	22.13	3	5 for 11
Taylor Beatty	76	15	0	5	98	1,324	21.70	38	795.4	140	2,897	117	24.76	3	7 for 16
Ryan Bishop-Perrett	31	13	0	0	31	235	13.06	11	484.1	109	1,425	65	21.92	2	6 for 15
James Boyer	95	21	0	3	69	1,363	18.42	149/33	0.00	0	0	0	N/A	0	N/A
Matthew Brewster	11	0	1	1	113	252	22.91	7/1	0	0	0	0	N/A	0	N/A
Hayden Brown	6	3	0	0	49*	78	26.00	1	60.5	7	206	10	20.60	0	3 for 15
Max Burgess	135	20	1	8	117	2,214	19.25	52	667.3	116	2,038	99	20.59	4	7 for 83
Jake Carden	53	6	0	5	59	895	19.04	21	501.5	120	1,406	85	16.54	1	6 for 20
Nick Cohen	16	1	0	0	46	275	18.33	1	10	0	31	4	7.75	0	4 for 24
Michael Counsell	4	1	0	0	26	55	18.33	6	140.4	23	483	15	32.20	2	5 for 15
James Crombie	36	5	0	3	57	518	16.71	23	110.1	15	349	18	19.39	0	3 for 20
James Crosthwaite	35	1	5	5	195	1,462	43.00	14/4	1.00	0	2	1	2.00	0	1 for 2
Adam Crosthwaite	152	9	13	34	201*	5,935	41.50	164/13	2.2	0	13	0	0.00	0	0 for 3
Tim Cruickshank	354	35	14	67	203	10,502	32.92	169	44.1	6	200	5	40.00	0	2 for 21
Jordan Daly	95	19	2	9	150	2,211	29.09	72/1	14	2	62	1	62.00	0	1 for 27
Billy D'Arcy	90	6	4	15	120	2,302	27.40	17/1	1	0	10	0	0.00	0	0 for 10
Ollie Davies	16	3	1	1	112	421	32.38	10	34	7	116	3	38.67	0	1 for 1
Luke Edgell	203	27	4	20	152	4,604	26.16	50	1,095	223	3,577	147	24.33	1	5 for 25
Jack Edwards	34	2	0	7	71	817	25.53	17	206	52	609	24	25.38	0	3 for 17
Mickey Edwards	52	23	1	1	103*	447	15.41	19	804	129	2,619	113	23.18	1	5 for 19
Warren Evans	369	66	1	19	132	5,354	17.67	104/2	5,551.3	1,486	15,011	769	19.52	26	8 for 39
Ben Falconer	55	14	0	0	37*	274	6.68	16	608.5	169	1,880	100	18.80	1	6 for 36
Ryan Farrell	97	13	2	7	105	1,865	22.20	43	654.2	80	2,446	92	26.59	2	5 for 22
Sam Gainsford	84	12	0	5	78*	1,403	19.49	29	663	121	2,019	80	25.24	1	5 for 23
Joseph Graham	49	4	0	3	89	764	16.98	22	544.5	88	1,981	94	21.07	4	7 for 148
Jacob Graham	86	14	0	2	76	1,173	16.29	25	679.2	153	1,889	111	17.02	2	6 for 56
Adam Gummer	147	15	4	9	115	2,977	22.55	70/2	311.1	60	966	49	19.71	0	4 for 28
Todd Harper	1	1	0	0	3	3	3.00	0	0	0	0	0	N/A	0	N/A
Ned Hole	28	3	0	3	65	419	16.76	10	86	19	283	15	18.87	0	2 for 13
Sam Hole	86	7	2	10	118*	1,669	21.13	27	284.1	53	980	52	18.85	1	6 for 28
Andrew Jamieson	8	1	0	0	18*	35	5.00	3	100.3	34	244	13	18.77	0	3 for 26
Thomas Kaye	104	12	2	14	140*	2,454	26.67	25	264.5	47	890	45	19.78	1	5 for 39



travelsin

Player	Inn	NO	100s	50s	HS	R	Avg	CT / ST	0	Μ	R	W	Avg	5WI	BB
Lachie Kerr	10	1	0	0	37	105	11.67	2	45	16	120	7	17.14	1	5 for 11
Jay Lenton	57	16	6	11	125	2,107	51.39	75/12	0.0	0	0	0	N/A	0	N/A
Dylan Marshall	100	39	0	0	28*	682	11.18	30	1412.2	308	4,632	206	22.49	4	5 for 48
Joel Mason	234	12	4	23	150	5,563	25.06	106/2	63.2	5	266	9	29.56	0	3 for 6
Daniel McKenna	23	4	1	1	100*	384	20.21	6	273.1	50	874	40	21.85	1	5 for 25
Nick McLachlan	102	44	0	0	32	655	11.29	34	1749.2	324	5,885	286	20.58	10	7 for 37
Brynn Mendel	1	0	0	0	4	1	1.00	0	0.0	0	0	0	N/A	0	N/A
Cameron Merchant	192	29	12	28	146	5,666	34.76	57	108.5	13	431	25	17.24	0	4 for 3
Tully Moffat	1	1	0	0	1*	1	N/A	0	4	1	24	0	N/A	0	0 for 24
Stephen O'Keefe	40	9	2	5	158	1,100	35.48	17	578.1	135	1,566	87	18.00	1	9 for 54
Jake Osborne	2	0	0	0	23	32	16.00	0	2	0	15	0	N/A	0	0 for 15
Jacob O'Sullivan	16	0	0	1	58	240	15.00	3	70.4	17	220	7	31.43	0	3 for 15
William Outred	64	8	1	4	100*	1,123	20.05	20	517.5	70	1,899	80	23.74	2	7 for 20
Jack Pickering	36	3	0	5	96	731	22.15	18	14	2	50	0	N/A	0	0 for 7
Toby Poole	64	9	0	7	98	1,169	21.25	18	15	0	79	1	79.00	0	1 for 33
Jarrod Rawlings	135	10	5	11	169*	3,326	26.61	44	7	1	35	0	N/A	0	0 for 8
Jack Ritchie	227	26	8	27	128	5,438	27.05	95	574.3	65	2,523	94	26.84	0	4 for 17
Ross Trewartha	102	12	5	11	156*	3,021	33.57	33	36	4	156	6	26.00	0	3 for 43
Zach Trewartha	77	7	1	4	102*	1,353	19.33	21	469.3	87	1,488	66	22.55	1	5 for 8
Arshdeep Virdi	83	20	0	4	72*	1,279	20.30	42	591.2	104	2,092	97	21.57	2	6 for 20
Abhijeet Virdi	3	1	0	0	13*	25	12.50	1	43	10	104	4	26.00	0	2 for 19
Michael Visser	108	29	0	2	87	1,031	13.05	32	1862.1	412	5,941	291	20.42	8	8 for 44
Isaiah Vumbaca	41	12	0	3	86*	807	27.83	11	370.4	52	1,307	54	24.20	0	4 for 46
Simon Waddington	133	19	2	14	131	2,948	25.86	77	1174.5	218	3,897	145	26.88	0	4 for 11
Jarrod Walter	101	10	1	8	116	2,061	22.65	30	119	13	447	18	24.83	1	5 for 33
Ben Watts	2	2	0	0	10*	12	N/A	1	94	26	246	13	18.92	2	5 for 36
Sam Webber	111	21	0	7	87	1,796	19.96	175/28	5	0	27	5	5.40	1	5 for 27
Logan Weston	98	11	4	10	133	2,436	28.00	47	66.1	7	302	6	50.33	0	2 for 3
Dom Wheeler	15	2	0	3	73	365	28.08	17/4	0.0	0	0	0	N/A	0	N/A
Matty White	14	5	0	0	19	55	6.11	9	313.2	36	1,327	51	26.02	0	4 for 23
Matt White	1	0	0	0	16	16	16.00	1	5	1	14	2	7.00	0	2 for 14
Joshua Wigney	34	20	0	0	10*	100	7.14	10	537	107	1,559	79	19.73	2	5 for 25
Brad Wilson	40	17	0	0	42*	385	16.74	14	501.1	105	1,528	80	19.10	3	6 for 35
Will Wolter	28	0	0	8	95	775	27.68	7	0.0	0	0	0	N/A	0	N/A

Please Note: Above numbers include all 1st Grade One Day stats from 1992-93 onwards, as well as all T20 stats.



Players Who Have Scored Over 5,000 Grade Runs

Position	Name	Years	Innings	N/O	Runs	100s	50 s	HS	Average
1	Tim Cruickshank	1997-2017	354	35	10,502	14	67	203	32.92
2	Eddie Robinson	1938-1966	395	34	9,343	5	55	137	25.88
3	Richard Fry	1982-2000	343	33	8,536	8	45	159	27.54
4	Bruce Cook	1929-1960	345	21	7,526	6	37	134	23.23
5	Terry Lee	1954-1977	254	39	7,504	15	37	127*	34.90
6	Jim Burke	1943-1974	227	58	7,404	14	42	165*	43.81
7	Greg Hill	1972-1996	335	41	7,238	8	29	134*	24.62
8	Bruce Adrian	1929-1964	411	55	7,193	4	28	146	20.21
9	Andrew Fraser	1978-2009	333	49	7,012	6	35	183	24.69
10	Ian Howell	1965-1996	293	24	6,565	7	27	178*	24.41
11	Sam Mesite	1971-1992	313	22	6,546	7	30	127	22.49
12	Shawn Bradstreet	1988-2008	233	50	6,326	8	30	142	34.57
13	George Lowe	1906-1937	235	27	6,286	10	36	210*	30.22
14	Matthew Cranney	1992-2012	255	29	6,214	5	29	145	27.50
15	Gary Flowers	1971-1995	311	22	6,134	2	29	123	21.22
16	Les Gwynne	1923-1945	241	21	6,029	9	19	175*	27.40
17	Ken Turner	1962-1984	316	33	5,994	1	26	100	21.18
18	Cliff Searle	1921-1943	377	34	5,957	1	7	110	17.37
19	Graeme Beard	1966-1986	228	31	5,939	9	28	187	30.15
20	Adam Crosthwaite	2009-	152	9	5,935	13	34	201*	41.50
21	Jim Stewart	1972-1992	245	37	5,914	4	32	153	28.43
22	Dan Gee	1904-0924	204	4	5,904	9	24	165	29.52
23	Barry Rothwell	1952-1983	254	64	5,851	6	25	126	30.79
24	Cameron Merchant	1999-	192	29	5,666	12	28	146	34.76
25	Paul Brenner	1990-2006	214	11	5,625	9	23	202*	27.71
26	Joel Mason	1995-2017	234	12	5,563	4	23	150	25.06
27	Vic Brown	1939-1957	244	7	5,559	3	25	136	23.46
28	Phil Marks	1979-1993	184	22	5,556	9	30	173*	34.30
29	Peter Philpott	1948-1970	210	35	5,535	6	33	154	31.63
30	Ken Pitcher	1976-1997	268	33	5,504	3	25	119*	23.42
31	Brian Clemow	1991-2004	167	9	5,477	11	29	287*	34.66
32	Jack Ritchie	2003-	227	26	5,438	8	27	128	27.05
33	Craig Glassock	1988-2006	207	33	5,428	6	26	261	31.20
34	Matthew Phelps	1996-2003	139	12	5,391	15	23	233*	42.45
35	Warren Evans	1986-	369	66	5,354	1	19	132	17.67
36	Don Frazer	1934-1954	303	28	5,349	4	22	104	19.45
37	Craig Little	1999-2014	232	32	5,298	7	25	122	26.49
38	David Ford	1984-2000	221	41	5,281	2	27	138	29.34
39	Tim Blank	1982-1997	216	38	5,217	2	30	137	29.31
40	Aidan Baker	2002-2017	171	14	5,000	6	29	172	31.85

Please Note: The above numbers include all 1st Grade One Day stats from 1992-93 onwards, as well as all T20 stats.



Players Who Have Taken Over 300 Grade Wickets

1 Jim Randall 1900-1935 3,495.6 293 15,188 851 17.85 2 Warren Evans 1986- 5,551.3 1,486 15,011 769 19.52 3 Ron Watkins 1942-1967 3,100.2 329 11,914 696 17.12 4 Brian Kinsey 1964-1992 3,241.2 721 9,648 669 14.42 5 Tom Spencer 1962-1978 3,860.2 771 12,343 634 19.47 6 Bruce Adrian 1929-1964 1,998.6 70 11,347 514 22.08 7 Jeff MacPherson 1969-1988 2,844.9 565 9,108 506 18.00 8 Peter Philpott 1948-1970 2,241.3 238 9,456 499 18.95 9 Mike Pawley 1957-1986 2,627 270 10,382 483 21.49 11 Ken Nichol 1963-1977 2,256.1 292 8,964 445 </th <th>Position</th> <th>Name</th> <th>Years</th> <th>Overs</th> <th>Maidens</th> <th>Runs</th> <th>Wickets</th> <th>Average</th>	Position	Name	Years	Overs	Maidens	Runs	Wickets	Average
3Ron Watkins1942-19673,100.232911,91469617.124Brian Kinsey1964-19923,241.27219,64866914.425Tom Spencer1962-19783,860.277112,34363419.476Bruce Adrian1929-19641,998.67011,34751422.087Jeff MacPherson1969-19882,844.95659,10850618.008Peter Philpott1948-19702,241.32389,45649918.959Mike Pawley1957-19862,546.45287,61248415.7310Eddie Robinson1938-19662,62727010,38248321.4911Ken Nichol1963-19772,256.12928,96444520.1412Tom Brooks1944-19652,237.32299,10043820.7813Andrew Lindsay1999-20122,531.65158,03643418.5214Shawn Bradstreet1988-20083,046.68347,51142017.8815Morgan Youell1990-20053,187.88138,21741719.7116Gavin Fletcher1979-19942,899.78107,35140718.0617Glen Evans1969-19781,980.43576,49837917.1519Richard Woodfield1962-19741,783.33465,56036515.23	1	Jim Randall	1900-1935	3,495.6	293	15,188	851	17.85
4 Brian Kinsey 1964-1992 3,241.2 721 9,648 669 14.42 5 Tom Spencer 1962-1978 3,860.2 771 12,343 634 19.47 6 Bruce Adrian 1929-1964 1,998.6 70 11,347 514 22.08 7 Jeff MacPherson 1969-1988 2,844.9 565 9,108 506 18.00 8 Peter Philpott 1948-1970 2,241.3 238 9,456 499 18.95 9 Mike Pawley 1957-1986 2,546.4 528 7,612 484 15.73 10 Eddie Robinson 1938-1966 2,627 270 10,382 483 21.49 11 Ken Nichol 1963-1977 2,256.1 292 8,964 445 20.14 12 Tom Brooks 1944-1965 2,237.3 229 9,100 438 20.78 13 Andrew Lindsay 1999-2012 2,531.6 515 8,036 434 18.52 14 Shawn Bradstreet 1988-2008 3,046.6	2	Warren Evans	1986-	5,551.3	1,486	15,011	769	19.52
5Tom Spencer1962-19783,860.277112,34363419.476Bruce Adrian1929-19641,998.67011,34751422.087Jeff MacPherson1969-19882,844.95659,10850618.008Peter Philpott1948-19702,241.32389,45649918.959Mike Pawley1957-19862,546.45287,61248415.7310Eddie Robinson1938-19662,62727010,38248321.4911Ken Nichol1963-19772,256.12928,96444520.1412Tom Brooks1944-19652,237.32299,10043820.7813Andrew Lindsay1999-20122,531.65158,03643418.5214Shawn Bradstreet1988-20083,046.68347,51142017.8815Morgan Youell1990-20053,187.88138,21741719.7116Gavin Fletcher1979-19942,899.78107,35140718.0617Glen Evans1983-20023,295.277910,32839426.2118Des Hartman1969-19781,980.43576,49837917.1519Richard Woodfield1962-19741,783.33465,56036515.2320Paul Stephenson1967-19801,8892986,98334720.12 </td <td>3</td> <td>Ron Watkins</td> <td>1942-1967</td> <td>3,100.2</td> <td>329</td> <td>11,914</td> <td>696</td> <td>17.12</td>	3	Ron Watkins	1942-1967	3,100.2	329	11,914	696	17.12
6Bruce Adrian1929-19641,998.67011,34751422.087Jeff MacPherson1969-19882,844.95659,10850618.008Peter Philpott1948-19702,241.32389,45649918.959Mike Pawley1957-19862,546.45287,61248415.7310Eddie Robinson1938-19662,62727010,38248321.4911Ken Nichol1963-19772,256.12928,96444520.1412Tom Brooks1944-19652,237.32299,10043820.7813Andrew Lindsay1999-20122,531.65158,03643418.5214Shawn Bradstreet1988-20083,046.68347,51142017.8815Morgan Youell1990-20053,187.88138,21741719.7116Gavin Fletcher1979-19942,899.78107,35140718.0617Glen Evans1983-20023,295.277910,32839426.2118Des Hartman1969-19781,980.43576,49837917.1519Richard Woodfield1962-19741,783.33465,56036515.2320Paul Stephenson1967-19801,8892986,98334720.1221Charlie Hayman1932-19461,202.6945,64833716.76	4	Brian Kinsey	1964-1992	3,241.2	721	9,648	669	14.42
7Jeff MacPherson1969-19882,844.95659,10850618.008Peter Philpott1948-19702,241.32389,45649918.959Mike Pawley1957-19862,546.45287,61248415.7310Eddie Robinson1938-19662,62727010,38248321.4911Ken Nichol1963-19772,256.12928,96444520.1412Tom Brooks1944-19652,237.32299,10043820.7813Andrew Lindsay1999-20122,531.65158,03643418.5214Shawn Bradstreet1988-20083,046.68347,51142017.8815Morgan Youell1990-20053,187.88138,21741719.7116Gavin Fletcher1979-19942,899.78107,35140718.0617Glen Evans1983-20023,295.277910,32839426.2118Des Hartman1969-19781,980.43576,49837917.1519Richard Woodfield1962-19741,783.33465,56036515.2320Paul Stephenson1967-19801,8892986,98334720.1221Charlie Hayman1932-19461,202.6945,64833716.7622Ian Macdonald1967-19831,995.83436,38331920.01 <td>5</td> <td>Tom Spencer</td> <td>1962-1978</td> <td>3,860.2</td> <td>771</td> <td>12,343</td> <td>634</td> <td>19.47</td>	5	Tom Spencer	1962-1978	3,860.2	771	12,343	634	19.47
8Peter Philpott1948-19702,241.32389,45649918.959Mike Pawley1957-19862,546.45287,61248415.7310Eddie Robinson1938-19662,62727010,38248321.4911Ken Nichol1963-19772,256.12928,96444520.1412Tom Brooks1944-19652,237.32299,10043820.7813Andrew Lindsay1999-20122,531.65158,03643418.5214Shawn Bradstreet1988-20083,046.68347,51142017.8815Morgan Youell1990-20053,187.88138,21741719.7116Gavin Fletcher1979-19942,899.78107,35140718.0617Glen Evans1983-20023,295.277910,32839426.2118Des Hartman1969-19781,980.43576,49837917.1519Richard Woodfield1967-19801,8892986,98334720.1221Charlie Hayman1932-19461,202.6945,64833716.7622Ian Macdonald1967-19831,995.83436,38331920.0123Ken Waterhouse1950-19621,476.22374,80931715.1724Craig Little1999-20141,9224085,86731718.51 <td>6</td> <td>Bruce Adrian</td> <td>1929-1964</td> <td>1,998.6</td> <td>70</td> <td>11,347</td> <td>514</td> <td>22.08</td>	6	Bruce Adrian	1929-1964	1,998.6	70	11,347	514	22.08
9Mike Pawley1957-19862,546.45287,61248415.7310Eddie Robinson1938-19662,62727010,38248321.4911Ken Nichol1963-19772,256.12928,96444520.1412Tom Brooks1944-19652,237.32299,10043820.7813Andrew Lindsay1999-20122,531.65158,03643418.5214Shawn Bradstreet1988-20083,046.68347,51142017.8815Morgan Youell1990-20053,187.88138,21741719.7116Gavin Fletcher1979-19942,899.78107,35140718.0617Glen Evans1983-20023,295.277910,32839426.2118Des Hartman1969-19781,980.43576,49837917.1519Richard Woodfield1962-19741,783.33465,56036515.2320Paul Stephenson1967-19801,8892986,98334720.1221Charlie Hayman1932-19461,202.6945,64833716.7622Ian Macdonald1967-19831,995.83436,38331920.0123Ken Waterhouse1950-19621,476.22374,80931715.1724Craig Little1999-20141,9224085,86731718.51<	7	Jeff MacPherson	1969-1988	2,844.9	565	9,108	506	18.00
10Eddie Robinson1938-19662,62727010,38248321.4911Ken Nichol1963-19772,256.12928,96444520.1412Tom Brooks1944-19652,237.32299,10043820.7813Andrew Lindsay1999-20122,531.65158,03643418.5214Shawn Bradstreet1988-20083,046.68347,51142017.8815Morgan Youell1990-20053,187.88138,21741719.7116Gavin Fletcher1979-19942,899.78107,35140718.0617Glen Evans1983-20023,295.277910,32839426.2118Des Hartman1969-19781,980.43576,49837917.1519Richard Woodfield1967-19801,8892986,98334720.1221Charlie Hayman1932-19461,202.6945,64833716.7622Ian Macdonald1967-19831,995.83436,38331920.0123Ken Waterhouse1950-19621,476.22374,80931715.1724Craig Little1999-20141,9224085,86731718.5125Shane Cleary2001-20112,134.23417,59231124.4126Rudi Burattini1989-20012,317.45006,35230520.83	8	Peter Philpott	1948-1970	2,241.3	238	9,456	499	18.95
11Ken Nichol1963-19772,256.12928,96444520.1412Tom Brooks1944-19652,237.32299,10043820.7813Andrew Lindsay1999-20122,531.65158,03643418.5214Shawn Bradstreet1988-20083,046.68347,51142017.8815Morgan Youell1990-20053,187.88138,21741719.7116Gavin Fletcher1979-19942,899.78107,35140718.0617Glen Evans1983-20023,295.277910,32839426.2118Des Hartman1969-19781,980.43576,49837917.1519Richard Woodfield1962-19741,783.33465,56036515.2320Paul Stephenson1967-19801,8892986,98334720.1221Charlie Hayman1932-19461,202.6945,64833716.7622Ian Macdonald1967-19831,995.83436,38331920.0123Ken Waterhouse1950-19621,476.22374,80931715.1724Craig Little1999-20141,9224085,86731718.5125Shane Cleary2001-20112,134.23417,59231124.4126Rudi Burattini1989-20012,317.45006,35230520.83 <td>9</td> <td>Mike Pawley</td> <td>1957-1986</td> <td>2,546.4</td> <td>528</td> <td>7,612</td> <td>484</td> <td>15.73</td>	9	Mike Pawley	1957-1986	2,546.4	528	7,612	484	15.73
12Tom Brooks1944-19652,237.32299,10043820.7813Andrew Lindsay1999-20122,531.65158,03643418.5214Shawn Bradstreet1988-20083,046.68347,51142017.8815Morgan Youell1990-20053,187.88138,21741719.7116Gavin Fletcher1979-19942,899.78107,35140718.0617Glen Evans1983-20023,295.277910,32839426.2118Des Hartman1969-19781,980.43576,49837917.1519Richard Woodfield1962-19741,783.33465,56036515.2320Paul Stephenson1967-19801,8892986,98334720.1221Charlie Hayman1932-19461,202.6945,64833716.7622Ian Macdonald1967-19831,995.83436,38331920.0123Ken Waterhouse1950-19621,476.22374,80931715.1724Craig Little1999-20141,9224085,86731718.5125Shane Cleary2001-20112,134.23417,59231124.4126Rudi Burattini1989-20012,317.45006,35230520.83	10	Eddie Robinson	1938-1966	2,627	270	10,382	483	21.49
13Andrew Lindsay1999-20122,531.65158,03643418.5214Shawn Bradstreet1988-20083,046.68347,51142017.8815Morgan Youell1990-20053,187.88138,21741719.7116Gavin Fletcher1979-19942,899.78107,35140718.0617Glen Evans1983-20023,295.277910,32839426.2118Des Hartman1969-19781,980.43576,49837917.1519Richard Woodfield1962-19741,783.33465,56036515.2320Paul Stephenson1967-19801,8892986,98334720.1221Charlie Hayman1932-19461,202.6945,64833716.7622Ian Macdonald1967-19831,995.83436,38331920.0123Ken Waterhouse1950-19621,476.22374,80931715.1724Craig Little1999-20141,9224085,86731718.5125Shane Cleary2001-20112,134.23417,59231124.4126Rudi Burattini1989-20012,317.45006,35230520.83	11	Ken Nichol	1963-1977	2,256.1	292	8,964	445	20.14
14Shawn Bradstreet1988-20083,046.68347,51142017.8815Morgan Youell1990-20053,187.88138,21741719.7116Gavin Fletcher1979-19942,899.78107,35140718.0617Glen Evans1983-20023,295.277910,32839426.2118Des Hartman1969-19781,980.43576,49837917.1519Richard Woodfield1962-19741,783.33465,56036515.2320Paul Stephenson1967-19801,8892986,98334720.1221Charlie Hayman1932-19461,202.6945,64833716.7622Ian Macdonald1967-19831,995.83436,38331920.0123Ken Waterhouse1950-19621,476.22374,80931715.1724Craig Little1999-20141,9224085,86731718.5125Shane Cleary2001-20112,134.23417,59231124.4126Rudi Burattini1989-20012,317.45006,35230520.83	12	Tom Brooks	1944-1965	2,237.3	229	9,100	438	20.78
15Morgan Youell1990-20053,187.88138,21741719.7116Gavin Fletcher1979-19942,899.78107,35140718.0617Glen Evans1983-20023,295.277910,32839426.2118Des Hartman1969-19781,980.43576,49837917.1519Richard Woodfield1962-19741,783.33465,56036515.2320Paul Stephenson1967-19801,8892986,98334720.1221Charlie Hayman1932-19461,202.6945,64833716.7622Ian Macdonald1967-19831,995.83436,38331920.0123Ken Waterhouse1950-19621,476.22374,80931715.1724Craig Little1999-20141,9224085,86731718.5125Shane Cleary2001-20112,134.23417,59231124.4126Rudi Burattini1989-20012,317.45006,35230520.83	13	Andrew Lindsay	1999-2012	2,531.6	515	8,036	434	18.52
16Gavin Fletcher1979-19942,899.78107,35140718.0617Glen Evans1983-20023,295.277910,32839426.2118Des Hartman1969-19781,980.43576,49837917.1519Richard Woodfield1962-19741,783.33465,56036515.2320Paul Stephenson1967-19801,8892986,98334720.1221Charlie Hayman1932-19461,202.6945,64833716.7622Ian Macdonald1967-19831,995.83436,38331920.0123Ken Waterhouse1950-19621,476.22374,80931715.1724Craig Little1999-20141,9224085,86731718.5125Shane Cleary2001-20112,134.23417,59231124.4126Rudi Burattini1989-20012,317.45006,35230520.83	14	Shawn Bradstreet	1988-2008	3,046.6	834	7,511	420	17.88
17Glen Evans1983-20023,295.277910,32839426.2118Des Hartman1969-19781,980.43576,49837917.1519Richard Woodfield1962-19741,783.33465,56036515.2320Paul Stephenson1967-19801,8892986,98334720.1221Charlie Hayman1932-19461,202.6945,64833716.7622Ian Macdonald1967-19831,995.83436,38331920.0123Ken Waterhouse1950-19621,476.22374,80931715.1724Craig Little1999-20141,9224085,86731718.5125Shane Cleary2001-20112,134.23417,59231124.4126Rudi Burattini1989-20012,317.45006,35230520.83	15	Morgan Youell	1990-2005	3,187.8	813	8,217	417	19.71
18Des Hartman1969-19781,980.43576,49837917.1519Richard Woodfield1962-19741,783.33465,56036515.2320Paul Stephenson1967-19801,8892986,98334720.1221Charlie Hayman1932-19461,202.6945,64833716.7622Ian Macdonald1967-19831,995.83436,38331920.0123Ken Waterhouse1950-19621,476.22374,80931715.1724Craig Little1999-20141,9224085,86731718.5125Shane Cleary2001-20112,134.23417,59231124.4126Rudi Burattini1989-20012,317.45006,35230520.83	16	Gavin Fletcher	1979-1994	2,899.7	810	7,351	407	18.06
19Richard Woodfield1962-19741,783.33465,56036515.2320Paul Stephenson1967-19801,8892986,98334720.1221Charlie Hayman1932-19461,202.6945,64833716.7622Ian Macdonald1967-19831,995.83436,38331920.0123Ken Waterhouse1950-19621,476.22374,80931715.1724Craig Little1999-20141,9224085,86731718.5125Shane Cleary2001-20112,134.23417,59231124.4126Rudi Burattini1989-20012,317.45006,35230520.83	17	Glen Evans	1983-2002	3,295.2	779	10,328	394	26.21
20Paul Stephenson1967-19801,8892986,98334720.1221Charlie Hayman1932-19461,202.6945,64833716.7622Ian Macdonald1967-19831,995.83436,38331920.0123Ken Waterhouse1950-19621,476.22374,80931715.1724Craig Little1999-20141,9224085,86731718.5125Shane Cleary2001-20112,134.23417,59231124.4126Rudi Burattini1989-20012,317.45006,35230520.83	18	Des Hartman	1969-1978	1,980.4	357	6,498	379	17.15
21Charlie Hayman1932-19461,202.6945,64833716.7622Ian Macdonald1967-19831,995.83436,38331920.0123Ken Waterhouse1950-19621,476.22374,80931715.1724Craig Little1999-20141,9224085,86731718.5125Shane Cleary2001-20112,134.23417,59231124.4126Rudi Burattini1989-20012,317.45006,35230520.83	19	Richard Woodfield	1962-1974	1,783.3	346	5,560	365	15.23
22Ian Macdonald1967-19831,995.83436,38331920.0123Ken Waterhouse1950-19621,476.22374,80931715.1724Craig Little1999-20141,9224085,86731718.5125Shane Cleary2001-20112,134.23417,59231124.4126Rudi Burattini1989-20012,317.45006,35230520.83	20	Paul Stephenson	1967-1980	1,889	298	6,983	347	20.12
23Ken Waterhouse1950-19621,476.22374,80931715.1724Craig Little1999-20141,9224085,86731718.5125Shane Cleary2001-20112,134.23417,59231124.4126Rudi Burattini1989-20012,317.45006,35230520.83	21	Charlie Hayman	1932-1946	1,202.6	94	5,648	337	16.76
24Craig Little1999-20141,9224085,86731718.5125Shane Cleary2001-20112,134.23417,59231124.4126Rudi Burattini1989-20012,317.45006,35230520.83	22	Ian Macdonald	1967-1983	1,995.8	343	6,383	319	20.01
25Shane Cleary2001-20112,134.23417,59231124.4126Rudi Burattini1989-20012,317.45006,35230520.83	23	Ken Waterhouse	1950-1962	1,476.2	237	4,809	317	15.17
26 Rudi Burattini 1989-2001 2,317.4 500 6,352 305 20.83	24	Craig Little	1999-2014	1,922	408	5,867	317	18.51
, , ,	25	Shane Cleary	2001-2011	2,134.2	341	7,592	311	24.41
27 Jamie Heath 1996-2004 1,981 446 5,602 300 18.67	26	Rudi Burattini	1989-2001	2,317.4	500	6,352	305	20.83
	27	Jamie Heath	1996-2004	1,981	446	5,602	300	18.67

Please Note: The above numbers include all 1st Grade One Day stats from 1992-93 onwards, as well as all T20 stats.





travelsim

Best Performances Last 10 Years

CategoryNameRecordYearHighest Season AggregateA Crosthwaite1,4552014-2015Highest Season AggregateA Crosthwaite1,4552014-2015Highest Season AggregateJ Lenton67,642015-2016Most Wickets in a SeasonN Muctachlan592014-2015Best Bowling AverageJ Munting14.692010-2011Best Bowling AverageA Crosthwaite40 (35ct/2st)2010-2011Most Dismissal by a WicketkeeperA Crosthwaite40 (35ct/2st)2010-2011I'Wheeler40 (35ct/2st)2010-2011100-2011Most Dismissal by a WicketkeeperA Crosthwaite4035ct/2st)2010-2011Highest Individual ScoreJ Sullivan1992009-2010Highest Season AverageA Lowe86.702012-2013Most Dismissal by a WicketkeeperS Wober32 (20ct/2st)2010-2011Highest Season AverageA Lowe86.702012-2012Best Bowling AverageA Lindsay11.262014-2015Most Dismissal by a WicketkeeperS Webber32 (20ct/2st)2010-2011S Webber32 (20ct/2st)2010-20112014-2015Most Dismissal by a WicketkeeperA Baker170*2007-2008Highest Season AgeregateM Morris8.382007-2008Highest Season AgeregateM Baker1522014-2015Most Dismissal by a WicketkeeperA Baker170*2002-2001Highest Season AgeregateM Baring66.75 <td< th=""><th>FIRST GRADE</th><th></th><th></th><th></th></td<>	FIRST GRADE			
Highest Season Ageregate A Crosthwaite 1.455 2014-2015 Highest Season Average J Lenton 67.64 2015-2016 Most Wickets in a Season N McLachlan 59 2014-2015 Best Bowling Average J Munting 14.69 2010-2011 Most Dismissal by a Wicketkeeper A Crosthwaite 40 (38ct/2st) 2010-2011 Most Dismissal by a Wicketkeeper A Crosthwaite 40 (36ct/4st) 2008-2009 SECOND GRADE Category Name Record Year Highest Season Average M Cleary 522 2010-2011 Highest Season Average A Lowe 86.70 2012-2013 Most Wickets in a Season C Boss 45 2014-2015 Best Bowling Average A Lindsay 11.26 2011-2012 Best Bowling Average A Lindsay 11.26 2014-2015 Most Dismissal by a Wicketkeeper S Webber 32 (30ct/2st) 2014-2015 Most Dismissal by a Wicketkeeper A Baker 170* 2007-2008 Highest Season Average J Rawlings <td>Category</td> <td>Name</td> <td>Record</td> <td>Year</td>	Category	Name	Record	Year
Highest Season Average J Lenton 67.64 2015-2016 Most Wickets in a Season N McLachlan 59 2014-2015 Best Bowling Average J Munting 14.69 2010-2011 Best Bowling Figures S O'Keefe 9 for 54 2016-2017 Most Dismissal by a Wicketkeeper A Crosthwaite 40 (38ct/2st) 2008-2019 Highest Individual Score J Sullivan 199 2009-2010 Highest Season Aggregate M Cleary 522 2010-2011 Highest Season Aggregate M Cleary 522 2010-2011 Highest Season Average A Lowe 86.70 2012-2013 Most Wickets in a Season C Boss 45 2008-2009 M Visser 45 2014-2015 Best Bowling Figures M Visser 8 for 44 2014-2015 Best Bowling Figures M Visser 8 for 44 2014-2015 Most Dismissal by a Wicketkeeper S Webber 32 (30ct/2st) 2010-2011 S Webber 32 (30ct/2st) 2017-2012 S Webber 32 (20-2014-2015 Most Dis	Highest Individual Score	B Davis	212	2010-2011
Most Wickets in a SeasonN McLachlan592014-2015Best Bowling FiguresS O'Keefe9 for 542016-2017Most Dismissal by a WicketkeeperA Crosthwaite40 (38ct/2st)2008-2009SECOND GRADEUiteler40 (38ct/2st)2008-2009CategoryNameRecordYearHighest Individual ScoreJ Sullivan1992009-2010Highest Season AgergateM Cleary5222010-2011Highest Season AgergateM Cleary5222010-2011Highest Season AgergateM Cleary5222010-2011Highest Season AgergateM Cleary5222012-2033Most Wickets in a SeasonC Boss452014-2015Best Bowling AverageA Lindsay11.262011-2012Best Bowling AverageA Lindsay11.262011-2012Best Bowling AverageA Lindsay11.262011-2015THIRD GRADEC2007-20082007-2008Highest Season AgergateC Little5942008-2009Highest Season AgergateC Little5942008-2009Highest Season AgergateC Little5942008-2009Highest Season AgergateC Little5942008-2008Highest Season AgergateC Little512011-2012Most Dismissal by a WicketkeeperA Baker170*2007-2008Best Bowling FiguresT Beatry7 for 162011-2012Most Dismissal by a WicketkeeperA Bariol28 (26ct/2st)2015-2016	Highest Season Aggregate	A Crosthwaite	1,455	2014-2015
Best Bowling AverageJ Munting14.692010-2011Best Bowling FiguresS O'Keefe9 for 542016-2017Most Dismissal by a WicketkeeperA Crosthwaite40 (38ct/2st)2010-2011I Wheeler40 (36ct/4st)2008-2009SECOND GRADE2008-2009CategoryNameRecordYearHighest Individual ScoreJ Sullivan1992009-2010Highest Individual ScoreJ Sullivan1992009-2010Mist Kickts in a SeasonC Boss452008-2009Most Wickets in a SeasonC Boss452008-2009Most Wickets in a SeasonC Boss452008-2009Most Wickets in a SeasonC Boss452014-2015Best Bowling RyerageA Lindsay11.262011-2012Best Bowling FiguresM Visser8 for 442014-2015Most Dismissal by a WicketkeeperS Webber32 (30ct/2st)2010-2011S Webber32 (30ct/2st)2010-2011SU08-2009Highest Individual ScoreA Baker170*2007-2008Highest Season AgergeateC Little5412008-2009Most Wickets in a SeasonC Little4112010-2011Best Bowling FiguresT Beatry7 for 162011-2012Most Wickets in a SeasonC Little412010-2011Best Bowling FiguresT Beatry7 for 162013-2014Highest Season AgergeateR Hamman61.092013-2014Highest Season Ager	Highest Season Average	J Lenton	67.64	2015-2016
Best Bowling FiguresS O'Keefe9 for 542016-2017Most Dismissal by a WicketkeeperA Crosthwaite40 (38ct/2st)2010-2011I Wheeler40 (36ct/4st)2008-2009SECOND GRADECategoryNameRecordYearHighest Season AgergateM Cleary5222010-2011Highest Season AgergateM Cleary5222010-2011Highest Season AgergateM Cleary5222010-2011Highest Season AgergateM Cleary5222010-2011Best Bowling AverageA Lindsay11.262011-2012Best Bowling AverageA Lindsay11.262011-2012Best Bowling FiguresM Visser8 for 442014-2015Most Dismissal by a WicketkeeperS Webber32 (30ct/2st)2010-2011S Webber32 (29ct/3st)2010-20112012-2013THRD GRADECategoryNameRecordYearCategoryNameRecordYearHighest Individual ScoreA Baker170*2007-2008Highest Season AgergateC Little5942008-2009Highest Individual ScoreA Barlol28 (26ct/2st)2014-2015FOURTH GRADECategoryNameRecordYearHighest Individual ScoreL Bagell1522015-2016Highest Season AgergateC Little5942008-2009Highest Season AgergateR Barnol28 (26ct/2st)2015-2016FOURTH GRADECategoryNameRecordYear<	Most Wickets in a Season	N McLachlan	59	2014-2015
Most Dismissal by a WicketkeeperA Crosthwaite I Wheeler40 (38ct/2st) 40 (36ct/4st)2010-2011 2008-2009SECOND GRADECategoryNameRecordYearHighest Individual ScoreJ Sullivan1992009-2010Highest Season AverageA Lowe86.702012-2013Most Wickets in a SeasonC Boss452008-2009Most Wickets in a SeasonC Boss452014-2015Best Bowling AverageA Lindsay11.262011-2012Best Bowling FiguresM Visser8 for 442014-2015Most Dismissal by a WicketkeeperS Webber32 (30ct/2st)2010-2011S Webber32 (30ct/2st)2010-2011STHIRD GRADECCategoryNameRecordYearCategoryNameRecordYearHighest Season AverageJ Rawlings66.752014-2015Mighest Season AverageJ Rawlings66.752014-2015Most Wickets in a SeasonC Little412010-2011Best Bowling FiguresT Beatty7 for 162011-2012Most Wickets in a SeasonC Little412010-2011Best Bowling FiguresT Beatty7 for 162011-2012Most Dismissal by a WicketkeeperA Bariol28 (26ct/2st)2015-2016FOURTH GRADECategoryNameRecordYearHighest Individual ScoreL Edgell1522013-2014Highest Season AverageR Hamman61.092013-20	Best Bowling Average	J Munting	14.69	2010-2011
I Wheeler40 (36ct/4st)2008-2009SECOND GRADECategoryNameRecordYearHighest Individual ScoreJ Sullivan1992009-2010Highest Individual ScoreJ Sullivan1992009-2010Highest Season AggregateM Cleary5222010-2011Highest Season AggregateA Lowe865.702012-2013Most Wickets in a SeasonC Boss452008-2009Best Bowling AverageA Lindsay11.262011-2012Best Bowling FiguresM Visser8 for 442014-2015Most Dismissal by a WicketkeeperS Webber32 (30ct/2st)2010-2011S Webber32 (30ct/2st)2014-20152014-2015THIRD GRADECategoryNameRecordYearHighest Season AverageJ Rawlings66.752014-2015Most Wickets in a SeasonC Little5942009-2009Highest Season AverageJ Rawlings66.752014-2015Most Wickets in a SeasonC Little412010-2011Best Bowling FiguresT Beatty7 for 162011-2012Most Dismissal by a WicketkeeperA Bariol28 (26ct/2st)2015-2016FOURTH GRADECategoryNameRecordYearHighest Season AverageR Hamman6722013-2014Highest Season AverageR Hamman6722013-2014Highest Season AverageR Hamman6722013-2014Highest Season AverageR Hamman6712008-20	Best Bowling Figures	S O'Keefe	9 for 54	2016-2017
SECOND GRADECategoryNameRecordYearHighest Season AgergateM Cleary5222010-2011Highest Season AyergateM Cleary5222010-2011Highest Season AverageA Lowe86.702012-2013Mott Wickets in a SeasonC Boss452008-2009M Visser452014-2015Best Bowling AverageA Lindsay11.262011-2012Best Bowling FiguresM Visser8 for 442014-2015Most Dismissal by a WicketkeeperS Webber32 (30ct/2st)2010-2011THIRD GRADEE2008-20092007-2008CategoryNameRecordYearHighest Season AgergateC Little5942008-2009Highest Season AgergateC Little5942008-2009Highest Season AgergateG Little412010-2011Best Bowling AverageJ Rawlings66.752014-2015Most Wickets in a SeasonC Little412010-2011Best Bowling AverageM Morris8.382007-2008Best Bowling AverageM Bariol28 (26ct/2st)2015-2016FOURTH GRADECategoryNameRecordYearHighest Season AverageR Hamman6722013-2014Highest Season AgergateR Hamman61.092013-2014Highest Individual ScoreL Edgell1522015-2016Highest Season AgergateR Hamman61.092013-2014Highest Season AgergateR Ham	Most Dismissal by a Wicketkeeper	A Crosthwaite	40 (38ct/2st)	2010-2011
CategoryNameRecordYearHighest Individual ScoreJ Sullivan1992009-2010Highest Season AgergateM Cleary5222010-2011Highest Season AverageA Lowe86.702012-2013Mot Wickets in a SeasonC Boss452008-2009Best Bowling AverageA Lindsay11.262011-2012Best Bowling FiguresM Visser8 for 442014-2015Mot Dismissal by a WicketkeeperS Webber32 (30ct/2st)2010-2011S Webber32 (30ct/2st)2010-20112012-2015THIRD GRADET2007-20082007-2008CategoryNameRecordYearHighest Season AgergateC Little5942008-2009Highest Season AgergateC Little412010-2011Best Bowling AverageJ Rawlings66.752014-2015Most Wickets in a SeasonC Little412010-2011Best Bowling AverageM Morris8.382007-2008Best Bowling FiguresT Beatty7 for 162011-2012Most Uickets in a SeasonL Edgell1522015-2016FOURTH GRADEEdgell1522013-2014Highest Season AgergateR Hamman61.092013-2014Highest Season AgergateR Hamman61.092013-2014Highest Individual ScoreL Edgell1522013-2014Highest Season AgergateR Hamman61.092013-2014Highest Season AgergateR Hamman61		I Wheeler	40 (36ct/4st)	2008-2009
CategoryNameRecordYearHighest Individual ScoreJ Sullivan1992009-2010Highest Season AgergateM Cleary5222010-2011Highest Season AverageA Lowe86.702012-2013Mot Wickets in a SeasonC Boss452008-2009Best Bowling AverageA Lindsay11.262011-2012Best Bowling FiguresM Visser8 for 442014-2015Mot Dismissal by a WicketkeeperS Webber32 (30ct/2st)2010-2011S Webber32 (30ct/2st)2010-20112012-2015THIRD GRADET2007-20082007-2008CategoryNameRecordYearHighest Season AgergateC Little5942008-2009Highest Season AgergateC Little412010-2011Best Bowling AverageJ Rawlings66.752014-2015Most Wickets in a SeasonC Little412010-2011Best Bowling AverageM Morris8.382007-2008Best Bowling FiguresT Beatty7 for 162011-2012Most Uickets in a SeasonL Edgell1522015-2016FOURTH GRADEEdgell1522013-2014Highest Season AgergateR Hamman61.092013-2014Highest Season AgergateR Hamman61.092013-2014Highest Individual ScoreL Edgell1522013-2014Highest Season AgergateR Hamman61.092013-2014Highest Season AgergateR Hamman61				
Highest Individual ScoreJ Sullivan1992009-2010Highest Season AggregateM Cleary5222010-2011Highest Season AverageA Lowe86.702012-2013Most Wickets in a SeasonC Boss452008-2009M Visser452014-2015Best Bowling AverageA Lindsay11.262011-2012Best Bowling FiguresM Visser8 for 442014-2015Most Dismissal by a WicketkeeperS Webber32 (30ct/2st)2010-2011S Webber32 (29ct/3st)2014-2015THIRD GRADECategoryNameRecordYearHighest Individual ScoreA Baker170*2007-2008Highest Season AggregateC Little5942008-2009Most Wickets in a SeasonC Little412010-2011Best Bowling AverageJ Rawlings66.752014-2015Most Wickets in a SeasonC Little412010-2011Best Bowling FiguresT Beatty7 for 162011-2012Most Dismissal by a WicketkeeperA Bariol28 (26ct/2st)2015-2016FOURTH GRADECategoryNameRecordYearHighest Individual ScoreL Edgell1522013-2014Highest Season AyerageR Hamman61.092013-2014Highest Season AyerageR Hamman61.092013-2014Highest Season AyerageR Hamman61.092013-2014Highest Season AyerageR Hamman61.092013-2014Highest Sea		Namo	Pacard	Voor
Highest Season AggregateM Cleary5222010-2011Highest Season AverageA Lowe86.702012-2013Most Wickets in a SeasonC Boss452004-2015Best Bowling AverageA Lindsay11.262011-2012Best Bowling FiguresM Visser8 for 442014-2015Most Dismissal by a WicketkeeperS Webber32 (30ct/2st)2010-2011S Webber32 (30ct/2st)2014-2015THIRD GRADEE2008-2009CategoryNameRecordYearHighest Season AggregateC Little5942008-2009Highest Season AggregateC Little5942008-2009Highest Season AverageJ Rawlings66.752014-2015Most Wickets in a SeasonC Little412010-2011Best Bowling FiguresT Beatty7 for 162011-2012Most Dismissal by a WicketkeeperA Bariol28 (26ct/2st)2015-2016FOURTH GRADEC2015-20161522015-2016FOURTH GRADEC2013-20141522015-2016Fourth GradeK Hamman6722013-2014Highest Season AggregateR Hamman61.092013-2014Highest Season AverageR Hamman				
Highest Season AverageA Lowe86.702012-2013Most Wickets in a SeasonC Boss452008-2009M Visser452014-2015Best Bowling AverageA Lindsay11.262011-2012Best Bowling FiguresM Visser8 for 442014-2015Most Dismissal by a WicketkeeperS Webber32 (30ct/2st)2010-2011S Webber32 (29ct/3st)2014-20152014-2015THIRD GRADECSVebber32 (29ct/3st)CategoryNameRecordYearHighest Individual ScoreA Baker170*2007-2008Highest Season AgeregateC Little5942008-2009Highest Season AverageJ Rawlings66.752014-2015Most Wickets in a SeasonC Little412010-2011Best Bowling FiguresT Beatty7 for 162011-2012Most Dismissal by a WicketkeeperA Bariol28 (26ct/2st)2015-2016FOURTH GRADEC2013-2014Moortis8.382007-2008Lighest Season AverageR Hamman6722013-2014Most Wickets in a SeasonYearHighest Season AverageR Hamman61.092013-2014Highest Season AverageR Hamman <td>-</td> <td></td> <td></td> <td></td>	-			
Most Wickets in a SeasonC Boss452008-2009M Visser452014-2015Best Bowling AverageA Lindsay11.262011-2012Best Bowling FiguresM Visser8 for 442014-2015Most Dismissal by a WicketkeeperS Webber32 (30ct/2st)2010-2011S Webber32 (29ct/3st)2014-2015THIRD GRADEEECategoryNameRecordYearHighest Individual ScoreA Baker170*2007-2008Highest Season AggregateC Little5942008-2009Highest Season AverageJ Rawlings66.752014-2015Most Wickets in a SeasonC Little412010-2011Best Bowling AverageM Morris8.382007-2008Best Bowling FiguresT Beatty7 for 162011-2012Most Dismissal by a WicketkeeperA Bariol28 (26ct/2st)2015-2016FOURTH GRADEEC2013-2014Highest Individual ScoreL Edgell1522013-2014Highest Individual ScoreL Edgell1522013-2014Highest Season AverageR Hamman61.092013-2014Most Wickets in a SeasonW Evans332013-2014Highest Season AverageV Rehaan8 for 172008-2009Best Bowling AverageV Rehaan8 for 172008-2009Most Wickets in a SeasonW Evans332013-2014Highest Season AverageV Rehaan8 for 172008-2009 <td< td=""><td></td><td>,</td><td></td><td></td></td<>		,		
M Visser452014-2015Best Bowling AverageA Lindsay11.262011-2012Best Bowling FiguresM Visser8 for 442014-2015Most Dismissal by a WicketkeeperS Webber32 (30ct/2st)2010-2011S Webber32 (29ct/3st)2014-20152014-2015THIRD GRADESS Webber32 (29ct/3st)2014-2015CategoryNameRecordYearHighest Season AggregateC Little5942008-2009Highest Season AverageJ Rawlings666.752014-2015Most Wickets in a SeasonC Little412010-2011Best Bowling AverageM Morris8.382007-2008Best Bowling AverageM Morris8.382007-2008Best Bowling FiguresT Beatty7 for 162011-2012Most Dismissal by a WicketkeeperA Bariol28 (26ct/2st)2015-2016FOURTH GRADEE2013-201411522013-2014Highest Season AggregateR Hamman6722013-2014Highest Season AggregateR Hamman61.092013-2014Highest Season AggregateV Rehaan8 for 172008-2009Most Dismissal by a WicketkeeperJ Petersen38 (37ct/1st)2013-2014Highest Season AggregateR Hamman61.092013-2014Highest Season AggregateR Hamman61.092013-2014Highest Season AggregateR Hamman61.092013-2014Highest Season AggregateR Terwartha81.07 </td <td>0</td> <td></td> <td></td> <td></td>	0			
Best Bowling AverageA Lindsay11.262011-2012Best Bowling FiguresM Visser8 for 442014-2015Most Dismissal by a WicketkeeperS Webber32 (30ct/2st)2010-2011S Webber32 (30ct/2st)2014-2015THIRD GRADES2007-2008CategoryNameRecordYearHighest Individual ScoreA Baker170*2007-2008Highest Season AggregateC Little5942008-2009Highest Season AverageJ Rawlings66.752014-2015Most Wickets in a SeasonC Little412010-2011Best Bowling AverageM Morris8.382007-2008Best Bowling AverageM Morris8.382007-2008Best Bowling AverageT Beatty7 for 162011-2012Most Dismissal by a WicketkeeperA Bariol28 (26ct/2st)2015-2016FOURTH GRADELEdgell1522015-2016Highest Individual ScoreL Edgell1522013-2014Highest Season AverageR Hamman6.722013-2014Highest Season AverageR Hamman6.1092013-2014Highest Season AverageV Rehaan8.912008-2009Best Bowling AverageV Rehaan8.172008-2009Most Dismissal by a WicketkeeperJ Petersen38 (37ct/1st)2013-2014Highest Individual ScoreL Anderson2012013-2014Highest Individual ScoreL Anderson2012013-2014Highest Individual Sco	WOSt WICKELS III a Season			
Best Bowling FiguresM Visser8 for 442014-2015Most Dismissal by a WicketkeeperS Webber32 (30ct/2st)2010-2011S Webber32 (29ct/3st)2014-2015THIRD GRADECategoryNameRecordYearHighest Individual ScoreA Baker170*2007-2008Highest Season AggregateC Little5942008-2009Highest Season AverageJ Rawlings66.752014-2015Most Wickets in a SeasonC Little412010-2011Best Bowling AverageM Morris8.382007-2008Best Bowling FiguresT Beatty7 for 162011-2012Most Dismissal by a WicketkeeperA Bariol28 (26ct/2st)2015-2016FOURTH GRADE1522015-2016Highest Season AggregateR Hamman67.22013-2014Highest Season AggregateR Hamman61.092013-2014Most Wickets in a SeasonW Evans332013-2014Best Bowling AverageV Rehaan8.912008-2009Best Bowling AverageV Rehaan8.912008-2009Most Uickets in a SeasonV Evans332013-2014Best Bowling AverageV Rehaan8.912008-2009Most Dismissal by a WicketkeeperJ Petersen38 (37ct/1st)2013-2014Most Wickets in a SeasonV Evans332013-2014Highest Individual ScoreL Anderson2012011-2012Highest Individual ScoreL Anderson<	Post Powling Average			
Most Dismissal by a WicketkeeperS Webber32 (30ct/2st)2010-2011S Webber32 (29ct/3st)2014-2015THIRD GRADECategoryNameRecordHighest Individual ScoreA Baker170*19982008-2009Highest Season AgeregateC Little5405942008-2009Highest Season AverageJ Rawlings66.752014-2015Most Wickets in a SeasonC Little4112010-2011Best Bowling AverageM Morris8.38Bost Bowling FiguresT Beatty7 for 162015-201670162011-2012Most Dismissal by a WicketkeeperA Bariol28 (26ct/2st)2015-2016FOURTH GRADEVearCategoryNameRecordCategoryNameRecordHighest Season AggregateR Hamman61.092013-2014Most Wickets in a SeasonW EvansHighest Season AggregateR Hamman61.092013-2014Highest Season AggregateV Rehaan8.912008-2009Best Bowling AverageV Rehaan8 for 172008-2009Most Dismissal by a WicketkeeperJ Petersen38 (37ct/1st)2011-2012Highest Individual ScoreL Anderson2012011-2012Highest Season AggregateR Trewartha61.82012-2013Highest Individual ScoreL Anderson2012011-2012Highest Individual Scor		,		
S Webber32 (29ct/3st)2014-2015THIRD GRADECategoryNameRecordYearHighest Individual ScoreA Baker170*2007-2008Highest Season AggregateC Little5942008-2009Highest Season AverageJ Rawlings66.752014-2015Most Wickets in a SeasonC Little412010-2011Best Bowling AverageM Morris8.382007-2008Best Bowling FiguresT Beatty7 for 162011-2012Most Dismissal by a WicketkeeperA Bariol28 (26ct/2st)2015-2016FOURTH GRADEYearCategoryNameRecordYearHighest Individual ScoreL Edgell1522015-2016Highest Season AverageR Hamman61.092013-2014Highest Season AverageR Hamman61.092013-2014Highest Season AverageV Rehaan8.912008-2009Most Wickets in a SeasonW Evans332013-2014Best Bowling FiguresV Rehaan8 for 172008-2009Most Dismissal by a WicketkeeperJ Petersen38 (37t/1st)2013-2014FIFTH GRADE2012011-2012CategoryNameRecordYearHighest Individual ScoreL Anderson2012011-2012Highest Season AverageR Trewartha61.82012-2013Highest Season AverageR Trewartha61.82012-2013Highest Season AverageR Trewartha<	0 0			
THIRD GRADECategoryNameRecordYearHighest Individual ScoreA Baker170*2007-2008Highest Season AggregateC Little5942008-2009Highest Season AverageJ Rawlings66.752014-2015Most Wickets in a SeasonC Little412010-2011Best Bowling AverageM Morris8.382007-2008Best Bowling FiguresT Beatty7 for 162011-2012Most Dismissal by a WicketkeeperA Bariol28 (26ct/2st)2015-2016FOURTH GRADECategoryNameRecordYearHighest Individual ScoreL Edgell1522013-2014Highest Season AverageR Hamman6722013-2014Highest Season AverageR Hamman6722013-2014Highest Season AverageV Rehaan8.912008-2009Most Dismissal by a WicketkeeperJ Petersen38 (37ct/1st)2013-2014Highest Season AverageV Rehaan8.912008-2009Most Dismissal by a WicketkeeperJ Petersen38 (37ct/1st)2013-2014Hiff GRADECategoryNameRecordYearHighest Individual ScoreL Anderson2012011-2012Highest Season AggregateR Trewartha6182012-2013Highest Individual ScoreL Anderson2012011-2012Highest Season AggregateR Trewartha6182012-2013Highest Season AverageR Trewartha6182012-2013 <tr< td=""><td>wost Dismissal by a wicketkeeper</td><td></td><td></td><td></td></tr<>	wost Dismissal by a wicketkeeper			
CategoryNameRecordYearHighest Individual ScoreA Baker170*2007-2008Highest Season AggregateC Little5942008-2009Highest Season AverageJ Rawlings66.752014-2015Most Wickets in a SeasonC Little412010-2011Best Bowling AverageM Morris8.382007-2008Best Bowling FiguresT Beatty7 for 162011-2012Most Dismissal by a WicketkeeperA Bariol28 (26ct/2st)2015-2016FOURTH GRADE		S Webber	32 (2901/351)	2014-2015
Highest Individual ScoreA Baker170*2007-2008Highest Season AggregateC Little5942008-2009Highest Season AverageJ Rawlings66.752014-2015Most Wickets in a SeasonC Little412010-2011Best Bowling AverageM Morris8.382007-2008Best Bowling FiguresT Beatty7 for 162011-2012Most Dismissal by a WicketkeeperA Bariol28 (26ct/2st)2015-2016FOURTH GRADE1522015-2016CategoryNameRecordYearHighest Season AggregateR Hamman6722013-2014Highest Season AggregateR Hamman61.092013-2014Highest Season AggregateV Rehaan8.912008-2009Best Bowling FiguresV Rehaan8 for 172008-2009Best Bowling FiguresV Rehaan8 for 172008-2009Most Dismissal by a WicketkeeperJ Petersen38 (37ct/1st)2013-2014FIFTH GRADE2011-2012CategoryNameRecordYearHighest Individual ScoreL Anderson2012011-2012Highest Season AggregateR Trewartha6182012-2013Highest Dismissal by a WicketkeeperJ Petersen342010-2011Highest Season AggregateR Trewartha6182012-2013Highest Season AggregateR Trewartha6182012-2013Highest Season AverageR Trewartha6182012-2011	THIRD GRADE			
Highest Season AggregateC Little5942008-2009Highest Season AverageJ Rawlings66.752014-2015Most Wickets in a SeasonC Little412010-2011Best Bowling AverageM Morris8.382007-2008Best Bowling FiguresT Beatty7 for 162011-2012Most Dismissal by a WicketkeeperA Bariol28 (26ct/2st)2015-2016FOURTH GRADEYearCategoryNameRecordYearHighest Season AggregateR Hamman61.092013-2014Highest Season AverageR Hamman61.092013-2014Most Wickets in a SeasonW Evans332013-2014Best Bowling AverageV Rehaan8.912008-2009Best Bowling FiguresV Rehaan8 for 172008-2009Most Dismissal by a WicketkeeperJ Petersen38 (37ct/1st)2013-2014FIFTH GRADE2013-2014112008-2009CategoryNameRecordYearHighest Individual ScoreL Anderson2012011-2012Highest Season AggregateR Trewartha6182012-2013Highest Season AggregateR Trewartha6182012-2013Highest Season AverageR Trewartha6182012-2013Highest Season AverageR Trewartha6182012-2013Highest Season AverageR Trewartha6182012-2013Highest Season AverageR Trewartha6182012-2013Highest Seas	Category	Name	Record	Year
Highest Season AverageJ Rawlings66.752014-2015Most Wickets in a SeasonC Little412010-2011Best Bowling AverageM Morris8.382007-2008Best Bowling FiguresT Beatty7 for 162011-2012Most Dismissal by a WicketkeeperA Bariol28 (26ct/2st)2015-2016FOURTH GRADECategoryNameRecordYearHighest Individual ScoreL Edgell1522015-2016Highest Season AggregateR Hamman6722013-2014Highest Season AverageR Hamman61.092013-2014Most Wickets in a SeasonW Evans332013-2014Best Bowling AverageV Rehaan8.912008-2009Best Bowling FiguresV Rehaan8 for 172008-2009Most Dismissal by a WicketkeeperJ Petersen38 (37ct/1st)2013-2014FIFTH GRADECategoryNameRecordYearHighest Individual ScoreL Anderson2012011-2012Highest Season AggregateR Trewartha6182012-2013Highest Season AggregateR Trewartha6182012-2013Highest Season AggregateR Trewartha81.752011-2012Most Wickets in a SeasonD Farrell342010-2011Best Bowling AverageS Hole7.202011-2012Most Wickets in a SeasonD Farrell342010-2011Best Bowling FiguresM Burgess7 for 832007-2008	Highest Individual Score	A Baker	170*	2007-2008
Most Wickets in a SeasonC Little412010-2011Best Bowling AverageM Morris8.382007-2008Best Bowling FiguresT Beatty7 for 162011-2012Most Dismissal by a WicketkeeperA Bariol28 (26ct/2st)2015-2016FOURTH GRADECategoryNameRecordYearHighest Individual ScoreL Edgell1522015-2016Highest Season AggregateR Hamman6722013-2014Highest Season AverageR Hamman61.092013-2014Most Wickets in a SeasonW Evans332013-2014Best Bowling AverageV Rehaan8.912008-2009Best Bowling FiguresV Rehaan8 for 172008-2009Most Dismissal by a WicketkeeperJ Petersen38 (37ct/1st)2013-2014FIFTH GRADEEEECategoryNameRecordYearHighest Individual ScoreL Anderson2012011-201211-2012Highest Season AggregateR Trewartha6182012-2013Highest Season AggregateR Trewartha6182012-2013Highest Season AggregateR Trewartha81.752011-2012Highest Season AverageR Trewartha81.752011-2012Highest Season AverageR Trewartha81.752011-2012Most Wickets in a SeasonD Farrell342010-2011Best Bowling AverageS Hole7.202011-2012Most Wickets in a SeasonD Farrell342010-2011 </td <td>Highest Season Aggregate</td> <td>C Little</td> <td>594</td> <td>2008-2009</td>	Highest Season Aggregate	C Little	594	2008-2009
Best Bowling AverageM Morris8.382007-2008Best Bowling FiguresT Beatty7 for 162011-2012Most Dismissal by a WicketkeeperA Bariol28 (26ct/2st)2015-2016FOURTH GRADE2015-2016CategoryNameRecordYearHighest Individual ScoreL Edgell1522015-2016Highest Season AggregateR Hamman6722013-2014Most Wickets in a SeasonW Evans332013-2014Best Bowling AverageV Rehaan8.912008-2009Best Bowling FiguresV Rehaan8 for 172008-2009Most Dismissal by a WicketkeeperJ Petersen38 (37ct/1st)2013-2014FIFTH GRADE2011-2012Highest Season AggregateR Trewartha6182012-2013Highest Season AggregateR Trewartha6182012-2013Highest Season AggregateR Trewartha81.752011-2012Highest Season AverageR Trewartha81.752011-2012Highest Season AverageR Trewartha81.752011-2012Highest Season AverageS Hole7.202011-2012Most Wickets in a SeasonD Farrell342010-2011Best Bowling AverageS Hole7.202011-2012Most Wickets in a SeasonD Farrell342007-2008Best Bowling FiguresM Burgess7 for 832007-2008	Highest Season Average	J Rawlings	66.75	2014-2015
Best Bowling FiguresT Beatty7 for 162011-2012Most Dismissal by a WicketkeeperA Bariol28 (26ct/2st)2015-2016FOURTH GRADECategoryNameRecordYearHighest Individual ScoreL Edgell1522015-2016Highest Season AggregateR Hamman6722013-2014Highest Season AverageR Hamman61.092013-2014Most Wickets in a SeasonW Evans332013-2014Best Bowling AverageV Rehaan8.912008-2009Best Bowling FiguresV Rehaan8 for 172008-2009Most Dismissal by a WicketkeeperJ Petersen38 (37ct/1st)2013-2014FIFTH GRADEEEEECategoryNameRecordYearHighest Season AggregateR Trewartha6182012-2013Highest Season AverageR Trewartha6182012-2013Highest Season AverageR Trewartha81.752011-2012Most Wickets in a SeasonD Farrell342010-2011Best Bowling AverageS Hole7.202011-2012	Most Wickets in a Season	C Little	41	2010-2011
Most Dismissal by a WicketkeeperA Bariol28 (26ct/2st)2015-2016FOURTH GRADECategoryNameRecordYearHighest Individual ScoreL Edgell1522015-2016Highest Season AggregateR Hamman6722013-2014Highest Season AverageR Hamman61.092013-2014Most Wickets in a SeasonW Evans332013-2014Best Bowling AverageV Rehaan8.912008-2009Best Bowling FiguresV Rehaan8 for 172008-2009Most Dismissal by a WicketkeeperJ Petersen38 (37ct/1st)2013-2014FIFTH GRADECategoryNameRecordYearHighest Individual ScoreL Anderson2012011-2012Highest Season AggregateR Trewartha6182012-2013Highest Season AverageR Trewartha6182012-2013Highest Season AverageR Trewartha81.752011-2012Highest Season AverageS Hole7.202011-2012Most Wickets in a SeasonD Farrell342010-2011Best Bowling AverageS Hole7.202011-2012	Best Bowling Average	M Morris		2007-2008
FOURTH GRADECategoryNameRecordYearHighest Individual ScoreL Edgell1522015-2016Highest Season AggregateR Hamman6722013-2014Highest Season AverageR Hamman61.092013-2014Most Wickets in a SeasonW Evans332013-2014Best Bowling AverageV Rehaan8.912008-2009Best Bowling FiguresV Rehaan8 for 172008-2009Most Dismissal by a WicketkeeperJ Petersen38 (37ct/1st)2013-2014FIFTH GRADECategoryNameRecordYearHighest Individual ScoreL Anderson2012011-2012Highest Season AggregateR Trewartha6182012-2013Highest Season AggregateR Trewartha81.752011-2012Most Wickets in a SeasonD Farrell342010-2011Best Bowling AverageS Hole7.202011-2012	Best Bowling Figures	T Beatty	7 for 16	
CategoryNameRecordYearHighest Individual ScoreL Edgell1522015-2016Highest Season AggregateR Hamman6722013-2014Highest Season AverageR Hamman61.092013-2014Most Wickets in a SeasonW Evans332013-2014Best Bowling AverageV Rehaan8.912008-2009Best Bowling FiguresV Rehaan8 for 172008-2009Most Dismissal by a WicketkeeperJ Petersen38 (37ct/1st)2013-2014FIFTH GRADEYearCategoryNameRecordYearHighest Individual ScoreL Anderson2012011-2012Highest Season AggregateR Trewartha6182012-2013Highest Season AverageR Trewartha81.752011-2012Most Wickets in a SeasonD Farrell342010-2011Best Bowling AverageS Hole7.202011-2012Best Bowling AverageS Hole7.202011-2012	Most Dismissal by a Wicketkeeper	A Bariol	28 (26ct/2st)	2015-2016
CategoryNameRecordYearHighest Individual ScoreL Edgell1522015-2016Highest Season AggregateR Hamman6722013-2014Highest Season AverageR Hamman61.092013-2014Most Wickets in a SeasonW Evans332013-2014Best Bowling AverageV Rehaan8.912008-2009Best Bowling FiguresV Rehaan8 for 172008-2009Most Dismissal by a WicketkeeperJ Petersen38 (37ct/1st)2013-2014FIFTH GRADEYearCategoryNameRecordYearHighest Individual ScoreL Anderson2012011-2012Highest Season AggregateR Trewartha6182012-2013Highest Season AverageR Trewartha81.752011-2012Most Wickets in a SeasonD Farrell342010-2011Best Bowling AverageS Hole7.202011-2012Best Bowling AverageS Hole7.202011-2012	FOURTH GRADE			
Highest Individual ScoreL Edgell1522015-2016Highest Season AggregateR Hamman6722013-2014Highest Season AverageR Hamman61.092013-2014Most Wickets in a SeasonW Evans332013-2014Best Bowling AverageV Rehaan8.912008-2009Best Bowling FiguresV Rehaan8 for 172008-2009Most Dismissal by a WicketkeeperJ Petersen38 (37ct/1st)2013-2014FIFTH GRADEEEEECategoryNameRecordYearHighest Season AggregateR Trewartha6182012-2013Highest Season AggregateR Trewartha6182012-2013Highest Season AverageR Trewartha81.752011-2012Most Wickets in a SeasonD Farrell342010-2011Best Bowling AverageS Hole7.202011-2012Most Wickets in a SeasonD Farrell342010-2011Best Bowling AverageS Hole7.202011-2012Best Bowling FiguresM Burgess7 for 832007-2008		Name	Record	Year
Highest Season AggregateR Hamman6722013-2014Highest Season AverageR Hamman61.092013-2014Most Wickets in a SeasonW Evans332013-2014Best Bowling AverageV Rehaan8.912008-2009Best Bowling FiguresV Rehaan8 for 172008-2009Most Dismissal by a WicketkeeperJ Petersen38 (37ct/1st)2013-2014FIFTH GRADECategoryNameRecordYearHighest Individual ScoreL Anderson2012011-2012Highest Season AggregateR Trewartha6182012-2013Highest Season AverageR Trewartha81.752011-2012Most Wickets in a SeasonD Farrell342010-2011Best Bowling AverageS Hole7.202011-2012Best Bowling FiguresM Burgess7 for 832007-2008				
Highest Season AverageR Hamman61.092013-2014Most Wickets in a SeasonW Evans332013-2014Best Bowling AverageV Rehaan8.912008-2009Best Bowling FiguresV Rehaan8 for 172008-2009Most Dismissal by a WicketkeeperJ Petersen38 (37ct/1st)2013-2014FIFTH GRADEVCategoryNameRecordYearHighest Individual ScoreL Anderson2012011-2012Highest Season AggregateR Trewartha6182012-2013Highest Season AverageR Trewartha81.752011-2012Most Wickets in a SeasonD Farrell342010-2011Best Bowling AverageS Hole7.202011-2012Best Bowling FiguresM Burgess7 for 832007-2008	-	÷		
Most Wickets in a SeasonW Evans332013-2014Best Bowling AverageV Rehaan8.912008-2009Best Bowling FiguresV Rehaan8 for 172008-2009Most Dismissal by a WicketkeeperJ Petersen38 (37ct/1st)2013-2014FIFTH GRADEYearCategoryNameRecordYearHighest Individual ScoreL Anderson2012012-2012Highest Season AggregateR Trewartha6182012-2013Highest Season AverageR Trewartha81.752011-2012Most Wickets in a SeasonD Farrell342010-2011Best Bowling AverageS Hole7.202011-2012Best Bowling FiguresM Burgess7 for 832007-2008	0 00 0			
Best Bowling AverageV Rehaan8.912008-2009Best Bowling FiguresV Rehaan8 for 172008-2009Most Dismissal by a WicketkeeperJ Petersen38 (37ct/1st)2013-2014FIFTH GRADEYearCategoryNameRecordYearHighest Individual ScoreL Anderson2012011-2012Highest Season AggregateR Trewartha6182012-2013Highest Season AverageR Trewartha81.752011-2012Most Wickets in a SeasonD Farrell342010-2011Best Bowling AverageS Hole7.202011-2012Best Bowling FiguresM Burgess7 for 832007-2008	0			
Best Bowling FiguresV Rehaan8 for 172008-2009Most Dismissal by a WicketkeeperJ Petersen38 (37ct/1st)2013-2014FIFTH GRADEVameRecordYearCategoryNameRecordYearHighest Individual ScoreL Anderson2012011-2012Highest Season AggregateR Trewartha6182012-2013Highest Season AverageR Trewartha81.752011-2012Most Wickets in a SeasonD Farrell342010-2011Best Bowling AverageS Hole7.202011-2012Best Bowling FiguresM Burgess7 for 832007-2008				
Most Dismissal by a WicketkeeperJ Petersen38 (37ct/1st)2013-2014FIFTH GRADEKameRecordYearCategoryNameRecordYearHighest Individual ScoreL Anderson2012011-2012Highest Season AggregateR Trewartha6182012-2013Highest Season AverageR Trewartha81.752011-2012Most Wickets in a SeasonD Farrell342010-2011Best Bowling AverageS Hole7.202011-2012Best Bowling FiguresM Burgess7 for 832007-2008				
FIFTH GRADECategoryNameRecordYearHighest Individual ScoreL Anderson2012011-2012Highest Season AggregateR Trewartha6182012-2013Highest Season AverageR Trewartha81.752011-2012Most Wickets in a SeasonD Farrell342010-2011Best Bowling AverageS Hole7.202011-2012Best Bowling FiguresM Burgess7 for 832007-2008				
CategoryNameRecordYearHighest Individual ScoreL Anderson2012011-2012Highest Season AggregateR Trewartha6182012-2013Highest Season AverageR Trewartha81.752011-2012Most Wickets in a SeasonD Farrell342010-2011Best Bowling AverageS Hole7.202011-2012Best Bowling FiguresM Burgess7 for 832007-2008				
Highest Individual ScoreL Anderson2012011-2012Highest Season AggregateR Trewartha6182012-2013Highest Season AverageR Trewartha81.752011-2012Most Wickets in a SeasonD Farrell342010-2011Best Bowling AverageS Hole7.202011-2012Best Bowling FiguresM Burgess7 for 832007-2008				
Highest Season AggregateR Trewartha6182012-2013Highest Season AverageR Trewartha81.752011-2012Most Wickets in a SeasonD Farrell342010-2011Best Bowling AverageS Hole7.202011-2012Best Bowling FiguresM Burgess7 for 832007-2008				
Highest Season AverageR Trewartha81.752011-2012Most Wickets in a SeasonD Farrell342010-2011Best Bowling AverageS Hole7.202011-2012Best Bowling FiguresM Burgess7 for 832007-2008	-			
Most Wickets in a SeasonD Farrell342010-2011Best Bowling AverageS Hole7.202011-2012Best Bowling FiguresM Burgess7 for 832007-2008				
Best Bowling AverageS Hole7.202011-2012Best Bowling FiguresM Burgess7 for 832007-2008				
Best Bowling FiguresM Burgess7 for 832007-2008				
Most Dismissal by a WicketkeeperS Webber35 (27ct/8st)2009-2010		÷		
	Most Dismissal by a Wicketkeeper	S Webber	35 (27ct/8st)	2009-2010



travelsim[®]

POIDEVIN-GRAY SHIELD

Category	Name	Record	Year
Highest Individual Score	L Weston	123	2010-2011
Highest Season Aggregate	J Ritchie	327	2009-2010
Highest Season Average	J Ritchie	46.71	2009-2010
Most Wickets in a Season	L Grant	14	2012-2013
	M Mee	14	2009-2010
Best Bowling Average	J Edwards	12.00	2016-2017
Best Bowling Figures	L Grant	5 for 23	2013-2014
Most Dismissal by a Wicketkeeper	A Lowe	16 (13ct/3st)	2012-2013
AW GREEN SHIELD			
Category	Name	Record	Year
Highest Individual Score	O Davies	102*	2015-2016
Highest Season Aggregate	J Rawlings	305	2009-2010
Highest Season Average	A Bariol	49.33	2014-2015
Most Wickets in a Season	R Hodge	18	2009-2010
Best Bowling Average	M Levene	8.07	2011-2012
Best Bowling Figures	B Watts	5 for 8	2016-2017
Most Dismissal by a Wicketkeeper	S Webber	25 (11ct/14st)	2009-2010





Proudly supporting the TravelSIM[®] Manly Warringah Waratahs

tavelsim 1 travelsim

TravelSIM[®] are once again honoured to be the major sponsor of the Manly Warringah District Cricket Club.

We are proud of the history we share and look forward to continuing to support the club and the community.

Pick up an international roaming TravelSIM[®] for your next overseas adventure

www.travelsim.net.au 1300 851 676



Making travel better

Great Roaming Rates | Prepaid Control | 24/7 Customer Support