# Manly Warringah District Cricket Club 2022/23



# 145th Annual Report and Balance Sheet





02 8065 7651 0452 377 724 ganesh@gps.sydney

Unit 2/91-93 Old Pittwater Road, Brookvale NSW 2100

# **BOOKS. BROCHURES.**

## BRANDED MERCHANDISE.

# CARDS . STICKERS . SIGNAGE .

How are you building your brand?
Print connects like no other media



## **BEST PRICE**

Very Competitive Pricing. Best printing Rates in Sydney.



## **BEST QUALITY**

Quality is guaranteed with the use of modern equipement in print production & printing.



## BEST SPEED

Quick Turnaround on all jobs from design to delivery.



## 100% SATISFACTION

If the product is not as per the quoted specifications, they will be replaced. 100% free of charge. (T&C Apply)



# **SAVE 15%**

on your first order. Mention Manly Cricket Club



www.gps.sydney

# DESTINATION DIGGERS

Set on top of its iconic headland location, Harbord Diggers is a haven for friends and families with a range of unique spaces to keep everyone entertained.

Enjoy one of our world class restaurants complimented by alfresco dining, order a drink at the architecturally stunning main bar that simulates the curves of the Northern Beaches coastline, or focus on yourself at our state of the art fitness, aquatic, health and wellbeing centres. It is easy to see why Harbord Diggers has become the Northern Beaches favourite destination.

Become a member for just \$12 for 5 years.



RESTAURANTS | CAFÉS | BARS | LIVE ENTERTAINMENT CHILDREN'S PLAY CENTRE | EVENTS | FITNESS | BEAUTY AQUATIC | WELLNESS | RETIREMENT LIVING







## **Table of Contents**

Office Bearers	6
Life Members	6
Previous Administration	
Non Playing Blue Blood Members	7
Board Member Attendance	8
Performance Last 15 Years	8
Premierships	9
Thank You to our Wonderful Volunteers	10
Charity Partners	11
Club Sponsors	11
Player Sponsors	13
Tim Cruickshank – Life Member #53	17
President's Report	18
Secretary's Report	20
Treasurer's Report	21
International and First Class Representatives	28
Champagne Cricketers	29
2022/23 Major Award Winners	30
Player Milestones and Records	32
Leading Batting Averages 2022/23	33
Leading Bowling Averages 2022/23	33
Club Coaches Report	34
1st Grade Report	36
1st Grade Batting Statistics	39
1st Grade Bowling Statistics	40
1st Grade Career of Current Players	
2nd Grade Report	42
2nd Grade Batting Statistics	46
2nd Grade Bowling Statistics	47
3rd Grade Report	48
3rd Grade Batting Statistics	51
3rd Grade Bowling Statistics	52
4th Grade Report	53
4th Grade Batting Statistics	57
4th Grade Bowling Statistics	58
5th Grade Report	60
5th Grade Batting Statistics	62
5th Grade Bowling Statistics	63
Poidevin-Gray Report	64
Poidevin-Gray Batting Statistics	
Poidevin-Gray Bowling Statistics	68
Green Shield Report	69
Green Shield Batting Statistics	
Green Shield Bowling Statistics	70
Women's Head of Cricket Report	
1st Grade Women's Report	77





1st Grade Women's Batting Statistics	79
1st Grade Women's Bowling Statistics	79
2nd Grade Women's Report	80
2nd Grade Women's Batting Statistics	82
2nd Grade Women's Bowling Statistics	83
3rd Grade Women's Report	84
3rd Grade Women's Batting Statistics	86
3rd Grade Women's Bowling Statistics	87
Brewer Shield Report	88
Brewer Shield Batting Statistics	90
Brewer Shield Bowling Statistics	90
2022/23 Consolidated Statistics	91
Club Records 1878 - 2023	94
Club Record Partnerships	96
Career Records of Current Players	98
Players Who Have Scored Over 5,000 Grade Runs	102
Players Who Have Taken Over 300 Grade Wickets	103
Rest Performances Last 10 Years	10/



A huge thank you to Ian Bird Photography for the use of their photos in this Annual Report. Ian Bird is an amazing supporter of Manly Cricket, and undoubtedly the best photographer in Sydney. We encourage all club members, sponsors, players, parents and supporters to use his services. Whether it is a corporate shoot, wedding, or personal family portraits, Ian Bird is your man — check out his website at <a href="https://www.ianbirdphotography.com">www.ianbirdphotography.com</a> for more of his exceptional work.





## **Office Bearers**

#### **PATRONS**

Mike Baird AO – Former NSW Premier Michael Regan – Wakehurst Member of Parliament James Griffin – Manly Member of Parliament

#### HONORARY PRESIDENT

Andrew Fraser

## HONORARY DEPUTY PRESIDENT

**David Gainsford** 

#### HONORARY SECRETARY

Steve Beatty

## ASSISTANT HONORARY SECRETARY

Joel Mason

#### HONORARY TREASURER

Scott McLachlan

#### ASSISTANT HONORARY TREASURER

Andrew Jamieson

#### **GENERAL BOARD**

Ross Denny Andrew Rochford Phill Edwards Sam Hole Mikaela Turik

#### **SELECTION COMMITTEE**

Michael Visser – Chairman of Selectors Jay Lenton – 1st Grade captain Andrew Jamieson – 2nd Grade captain Sam Hole – 3rd Grade captain Andrew Rochford – 4th Grade captain Simon Waddington – 5th Grade captain

#### **MENS COACHES**

David Gainsford – Director of Cricket
Roy Vumbaca – Club Coach
Morne Morkel – Assistant Club & Fast bowling Coach
Steve O'Keefe – Spin Bowling Coach
Sam Mesite – Assistant Batting Coach
Bobby Rollins – Assistant Batting Coach
David Gardiner – Fielding Coach
Mike O'Neill – Throwing Coach
Aidan Baker – Poidevin-Gray Coach
Simon Couch – Club Chiro

#### **GREEN SHIELD COACHES**

Kevin Davies Andrew Rochford Geoff Tucker

#### **WOMENS COACHES**

Duncan Kerr Dom Wheeler Mechelle Hare
David Gainsford Bill McLerie Matt White
Bobby Rollins Steve O'Keefe Will Gustafson
Mike O'Neill Jay Lenton
Ross Denny – Chairman of Selectors

## **Life Members**

#### HONORARY LIFE MEMBERS

Barry Rothwell	Greg Hill
Jim Stewart	Gary Flowers
Sam Mesite	Don Sellin
Mike Pawley OAM	Gavin Fletcher
Andrew Fraser	Mal Elliot
Ron Holmes	David Patterson
Bob Brenner	Richard Fry
Frank Turner	Keith Fitzpatrick
Shawn Bradstreet	Terry Lee OAM
Brian Kinsey	John Warn
Graeme Beard	Geoff Rogers
David Gainsford	Joel Mason
Warren Evans	Gordon Currie

Tim Cruickshank

#### HONORARY LIFE MEMBERS (DECEASED)

Bruce Adrian	Alex Anderson
Jim Burke	Les Gwynne
C Cochrane	Bruce Cook
H Dunlop	C Hayes
C Hayman	W Hoy
C Laurence	W S Mitchell
Robert Aubrey Oxlade CBE	George Lowe MBE
Cliff Searle	L A Soman
R Pitt	John Hodgson
M Hayman	Alan Turner
John Stephenson	Eddie Robinson
Tom Brooks OAM	Peter Philpott OAM
Michael Shepheard	Tom Spencer





## **Previous Administration**

## **HONORARY PRESIDENTS (12)**

DATES	NAME	YEARS
1878-1896	Alfred Hilder	18
1897-1922	Dr David Thomas	25
1922-1955	Robert Aubrey Oxlade CBE	33
1955-1966	George Lowe MBE	11
1966-1976	John Hodgson	10
1976-1980	John Stephenson	4
1980-1984	Barry Rothwell	4
1984-1991	Jim Stewart	8
1991-1999	Gary Flowers	8
1999-2000	Ron Holmes	1
2000-2004	Tim Farriss	4
2004-Present	Andrew Fraser	19*

## **EXECUTIVE ADMINISTRATION – LAST 10 YEARS**

YEAR	HON PRESIDENT	HON SECRETARY	<b>HON TREASURER</b>
2013-14	Andrew Fraser	Steve Beatty	Scott McLachlan
2014-15	Andrew Fraser	Steve Beatty	Scott McLachlan
2015-16	Andrew Fraser	Steve Beatty	Scott McLachlan
2016-17	Andrew Fraser	Steve Beatty	Scott McLachlan
2017-18	Andrew Fraser	Steve Beatty	Scott McLachlan
2018-19	Andrew Fraser	Steve Beatty	Scott McLachlan
2019-20	Andrew Fraser	Steve Beatty	Scott McLachlan
2020-21	Andrew Fraser	Steve Beatty	Scott McLachlan
2021-22	Andrew Fraser	Steve Beatty	Scott McLachlan
2022-23	Andrew Fraser	Steve Beatty	Scott McLachlan

## **Non Playing Blue Blood Members**

Joel Mason	Bob Rickey	Cameron Lawes	Ash Virdi
Tony Pitcher	Frank Turner	Andrew Luxton	Alex Boulton
Michael Osbourne	Ben King	John Borzi	Clark Vickery
Elvis Jurcevic	Simon Waddington	Stephen Shepherd	Kylie Trewartha
Matthew Balch	John Griffiths	Andrew Black	Craig Glassock
Phillip Alldis	Phil Marks	Scott Wagstaff	Chris Glassock
Eddie Meth	Peter Jamieson	Adam Parkinson	Nathan Horley
Jamie Turmanis	Brian Keating	Bob Brenner	Dave Farrell
Sam Mesite	Paul Hartmann	Paul Brenner	Peter Procopis
Nathan Austin	Ron Holmes	Sharon Porter	Russell Pearce
Forrester Leahey	Russell Merchant	Russell Hole	John Shepheard
Nick McLachlan	Tim Ashelford	Paul Wilson	David Ford
Andrew Stewart	Neil Morgan	Dean Abbey	John Peters
Brad Pamp	Darren Goodger	Gareth Youell	Luke Peters
Harjinder Dhillon	Greg Hill	Ross Webb	Luke Pryke
Richard Booth	Barry Barnes	Elliot Leahey	Matthew Phelps





## **Board Member Attendance**

TITLE	NAME	% ATTENDANCE
Hon. President	Andrew Fraser	80%
Hon. Vice President	David Gainsford	80%
Hon. Secretary	Steve Beatty	100%
Hon. Treasurer	Scott McLachlan	100%
Hon. Assistant Secretary	Joel Mason	100%
Hon. Assistant Treasurer	Andrew Jamieson	100%
Board Member	Ross Denny	100%
Board Member	Andrew Rochford	40%
Board Member	Sam Hole	60%
Board Member	Phill Edwards	100%
Board Member	Mikaela Turik	100%

## **Performance Last 15 Years**

YEAR	CLUB CHAMPIONSHIP	1ST GRADE	2ND GRADE	3RD GRADE	4TH GRADE	5TH GRADE	PG's	Green Shield
2022-23	1 <sup>st</sup>	3 <sup>rd</sup>	1 <sup>st</sup>	2 <sup>nd</sup>	1 <sup>st</sup>	2 <sup>nd</sup>	4 <sup>th</sup>	6 <sup>th</sup>
2021-22	3 <sup>rd</sup>	4 <sup>th</sup>	2 <sup>nd</sup>	7 <sup>th</sup>	1 <sup>st</sup>	5 <sup>th</sup>	6 <sup>th</sup>	5 <sup>th</sup>
2020-21	2 <sup>nd</sup>	3 <sup>rd</sup>	1 <sup>st</sup>	5 <sup>th</sup>	15 <sup>th</sup>	8 <sup>th</sup>	3 <sup>rd</sup>	3 <sup>rd</sup>
2019-20	5 <sup>th</sup>	11 <sup>th</sup>	7 <sup>th</sup>	6 <sup>th</sup>	5 <sup>th</sup>	6 <sup>th</sup>	14 <sup>th</sup>	4 <sup>th</sup>
2018-19	6 <sup>th</sup>	14 <sup>th</sup>	9 <sup>th</sup>	3 <sup>rd</sup>	2 <sup>nd</sup>	8 <sup>th</sup>	13 <sup>th</sup>	2 <sup>nd</sup>
2017-18	1 <sup>st</sup>	8 <sup>th</sup>	2 <sup>nd</sup>	8 <sup>th</sup>	1 <sup>st</sup>	1 st	5 <sup>th</sup>	2 <sup>nd</sup>
2016-17	6 <sup>th</sup>	9 <sup>th</sup>	5 <sup>th</sup>	7 <sup>th</sup>	6 <sup>th</sup>	10 <sup>th</sup>	5 <sup>th</sup>	9 <sup>th</sup>
2015-16	9 <sup>th</sup>	8 <sup>th</sup>	12 <sup>th</sup>	5 <sup>th</sup>	6 <sup>th</sup>	11 <sup>th</sup>	16 <sup>th</sup>	4 <sup>th</sup>
2014-15	<b>1</b> st	1 <sup>st</sup>	2 <sup>nd</sup>	1 <sup>st</sup>	4 <sup>th</sup>	2 <sup>nd</sup>	8 <sup>th</sup>	3 <sup>rd</sup>
2013-14	8 <sup>th</sup>	5 <sup>th</sup>	16 <sup>th</sup>	4 <sup>th</sup>	2 <sup>nd</sup>	2 <sup>nd</sup>	15 <sup>th</sup>	16 <sup>th</sup>
2012-13	15 <sup>th</sup>	17 <sup>th</sup>	16 <sup>th</sup>	10 <sup>th</sup>	9 <sup>th</sup>	16 <sup>th</sup>	10 <sup>th</sup>	13 <sup>th</sup>
2011-12	1 <sup>st</sup>	5 <sup>th</sup>	2 <sup>nd</sup>	3 <sup>rd</sup>	2 <sup>nd</sup>	7 <sup>th</sup>	4 <sup>th</sup>	10 <sup>th</sup>
2010-11	8 <sup>th</sup>	10 <sup>th</sup>	7 <sup>th</sup>	1 <sup>st</sup>	10 <sup>th</sup>	<b>1</b> st	12 <sup>th</sup>	18 <sup>th</sup>
2009-10	3 <sup>rd</sup>	5 <sup>th</sup>	7 <sup>th</sup>	3 <sup>rd</sup>	7 <sup>th</sup>	12 <sup>th</sup>	14 <sup>th</sup>	4 <sup>th</sup>
2008-09	8 <sup>th</sup>	14 <sup>th</sup>	5 <sup>th</sup>	3 <sup>rd</sup>	15 <sup>th</sup>	4 <sup>th</sup>	15 <sup>th</sup>	5 <sup>th</sup>



harbord diggers


piv

YDEL



## **Premierships**

GRADE	<u>YEARS</u>
Club Championship	1976-77, 1988-89, 1999-00, 2002-03, 2005-06, 2011-12, 2014-15, 2017-18, <b>2022-23</b>
1st Grade	1949-50, 1957-58, 1973-74, 1988-89, 2014-15
1st Grade L/O	1974-75, 2000-01, 2005-06
1st Grade T20	2009-10
2nd Grade	1904-05, 1989-90, 2020-21, <b>2022-23</b>
2nd Grade Women	1982-83, 2020-21
3rd Grade	1902-03, 1920-21, 1958-59, 1969-70, 1974-75, 1987-88 (undefeated), 2004-05, 2010-11, 2014-15
4th Grade	1972-73, 2017-18, 2021-22, <b>2022-23</b>
5th Grade	2010-11, 2017-18
Poidevin-Gray	1949-50, 1955-56, 1968-69, 1977-78, 1985-86
Green Shield	1941-42, 1942-43, 1944-45, 1952-53, 1953-54, 1959-60, 1991-92





**pivot** 

pivot creative signs





# THANK YOU TO ALL OUR MWDCC VOLUNTEERS!

Manly Warringah District Cricket Club has an amazing group of dedicated volunteers who give up countless hours to ensure the club runs smoothly. We would like to take this opportunity to thank each and every one of them for their commitment to our great club!

	Boar	·d		
Andrew Fraser Joel Mason	David Gainsford Andrew Jamieson	Steve Beatty Phill Edwards	Scott McLachlan Andrew Rochford	
Sam Hole	Mikaela Turik	Ross Denny		
	Team Manage	ers/Scorers		
Gary Holmes	Will Harding	Noah Vumbaca	Will Gustafson	
Doug McGrath Louis Nel	Geoff Rogers Toby Horstead	Gordon Currie	Mark Judson Carolyn Whiteley	
Fiona Brewster	Jono Seward	Kylie du Preez Dom Hatfield	Helen Horley	
Paula Robinson	Shane Guyot	Nerralyn Loh		
	Ground Ma	anagers		
Henry Lucius	Will Gustafson	Danny LeMoy	Ray Bain	
	Coaches/Sup	port Staff		
Roy Vumbaca	Morne Morkel	Bobby Rollins	Sam Mesite	
Duncan Kerr Dom Wheeler	Ross Denny David Gardiner	Steve O'Keefe Aidan Baker	David Gainsford Mechelle Hare	
Mike O'Neill	Bill McLerie	Kevin Davies	Geoff Tucker	
Matt White	Jay Lenton	Will Gustafson	Michael Visser	
Player Welfare/Fitness				
	Simon Couch	Duncan Kerr		
	Media T	eam		
Sam Webber	Andrew Hicks	Dom Wheeler	Ian Bird	

Matt Brewster

Gary Holmes

Jake Carden

Sallie Molyneux

Ben Bryant

Ned Hole

Isaiah Vumbaca

Will Gustafson

Lachlan Coyte

Annabel Hutt

Tom Carden

Liam Dinan

Josh Wigney

Ollie Melville

Zach Trewartha

Adam Lucius

Taylor Beatty

Ryan Hadley

Michael Counsell

Nat Guyot





## **Charity Partners**







The Burdekin Association

Happy Days Cambodian Charity

National Breast Cancer Foundation

## **Club Sponsors**

**MAJOR SPONSOR** 



**GOLD SPONSOR** 







## **CLUB SPONSORS**
































## **Player Sponsors**






























































































## Tim Cruickshank - Life Member #53

At our 145<sup>th</sup> Annual Presentation night, Tim Cruickshank was inducted as our Club's 53<sup>rd</sup> Life Member. Tim made his debut for Manly in 1997 as a 15 year old and played for 20 seasons until retiring in 2017.

Tim batted in 354 innings across his career with a high score of 203. He scored 14 centuries and 67 half centuries (not a great conversation rate Timmy!).

Tim played for NSW making his First-Class debut in 2011. He played 6 First-Class matches and 8 One Day Domestic games for NSW, plus 3 games for the Sydney Thunder in the BBL.

After completing his playing career, Tim joined the coaching staff at Manly and worked his way up to Club Coach during the 2017/18 season. He has also been a Board Member.

But undoubtedly his highlight at the Club was captaining 1st Grade to a thrilling Premiership victory in 2015, breaking a 26 year drought – that tense final day at North Sydney Oval is one we will never forget!

Tim is a part of Manly's DNA and Manly is a part of Tim's DNA. He has now been involved with the Club for over 25 years. He is now a very highly respected member of the cricket community both at club level and at the professional level.

Tim very much deserved this prestigious accolade, and we all congratulate him as our MWDCC Life Member #53.

Andrew Fraser







## **President's Report**

Yet again, what another outstanding season 2022/23 was for our Club!

Firstly on the Women's side – all our teams were highly competitive throughout the season and finished 4<sup>th</sup> in the Club Championship.

Our 3rd grade made the Grand Final, capping a great year. A big thanks to Matty White who was outstanding in his first year as Coach of the 3's - I'm sure he is keen to go one better next season.

Thanks to all our other coaches in the Women's program – Duncan Kerr, Dom Wheeler, Mechelle Hare, Billy McLerie in Brewer Shield and of course Bobby Rollins. Plus our Director of Cricket David Gainsford for his valuable input.

Congrats to Shivani Mehta who made her debut for NSW this season, and to Saskia Horley who again represented NSW and did us proud.

And thank you to all our captains; Mikaela, Mia, Renee and Caitlin, our club captains Sal and Zara, plus all our scorers, managers and other volunteers right across the Women's program. And finally, a big thank you to our Women's Chairman of Selectors/Pathway Manager Ross Denny for all the work he does behind the scenes.

To our Men – what an incredible year it has been for them! In our Club's 145 years, we had never won 3 trophies in the same season until 2015. We did it again in 2018 and now again in 2023. That's three in 8 years which is quite a remarkable feat – let's go for 4 next year boys!

We were Club Champions for the 9<sup>th</sup> time, and the 7<sup>th</sup> time since the year 2000, which is a long way ahead of any other club.

#### We were also:

- Green Shield Quarter finalists
- PG's Quarter finalists

- First grade
   Semi finalists
- Second grade PREMIERS
- Third grade
   Grand finalists
- Fourth grade PREMIERS
- Fifth grade Grand finalists



And what about the old timer Jamo, playing one of the great Grand final knocks under all sorts of pressure, to guide his team to a much deserved Premiership as they were the best team all season. We were all stoked to see you win your first title after missing the 2020/21 GF win due to injury.

Of course the only team missing from the Grand Finals was First Grade. There was no one more disappointed than our First Grade skipper Jay Lenton in missing out on the GF. One ordinary hour was all it took to end their season. But the manner in which Jay conducted himself after this deserves a special mention. He was at all the Grand Final training sessions throughout the week supporting the lower grade teams. He took super soppers out to Parramatta on the Sunday to try and help the 3's boys get on. And he was the first one to rock up to Manly Oval the Monday after the GF to help pack up Manly Oval. He really does set a great example for everyone!

Well done to everyone else involved – our Coaches, Scorers, Volunteers, Ground Managers, Sponsors and the entire playing group. This success is the result of a collective effort from all of you!







Thanks also to Micky Visser who did a terrific job this year as Chairman of Selectors.

Congrats to Ryan Hadley and Ollie Davies on making their First Class debuts for NSW. We had three Manly boys playing for NSW in the last Shield round, with Jack Edwards scoring an epic 138 vs South Australia.

I'd like to extend a special congratulations to Club Coach Roy Vumbaca who was an integral part of our success in the Men's program this year. His work ethic is outstanding and you are so highly respected by the entire playing group Roy. You deserve this success mate!

Thanks to our wonderful Board who again all put in a mountain of work behind the scenes — I am not sure too many people are really aware how much effort the Board puts in towards the Management of this Club, but let me assure you, it is a ridiculous amount of hours from a wonderful group of dedicated volunteers.

We all work really well together as a team. I've had the pleasure of working together with 4 fellow members of the Executive Board; David Gainsford, Steve Beatty, Scott McLachlan and Joel Mason for 10 years now. These gentlemen never seek any accolades, despite contributing ridiculous amounts of hours towards the management and promotion of our Club each year, to provide the best possible environment and structures for our entire playing group. Thank you gents!

We are equally well supported by our other six Board members and a huge thank you for your respective contributions this past year, namely Mikaela Turik, Phill Edwards, Ross Denny, Andrew Jamieson, Andrew Rochford and Sammy Hole.

Thank you to RAYDEL who have been our major sponsor for the past two seasons. They have been

wonderful supporters of our Club. I would also like to thank the Mounties Group for their continued support. We have now enjoyed a 27-year partnership with the Mounties/Harbord Diggers, who came on board way back in 1996. It is believed to be the longest running sponsorship of any club in Sydney and the longest sporting partnership on the Northern Beaches. An alliance we are very proud of!

And to all our other sponsors, you have all been integral in this success, so thanks for your support.

Thank you to Dom Wheeler once again for putting together this annual report – it is a huge task, so we are all very appreciative of your efforts Dom!

Last but not least, I am really pleased to be able to share a significant development in our Club's history. For over 30 years now, we have been trying desperately to find an indoor training centre on the Northern Beaches. It is the one piece of the puzzle that our Club has struggled to fill, as every potential option we have had over this time has never evolved.

However, as fate would have it, we have managed to secure a site in Cromer and if all goes according to schedule, we will be opening a modern 4 x lane facility in mid-2024, with the proposed name being the Manly Warringah Cricket Academy! It is going to be a wonderful new asset for cricket here on the Peninsula once it is up and running next year!

I hope you all enjoy the off-season and are looking forward to another big season in 2023/24.

All the best.

Andrew Fraser Honorary President 2022/23





## Secretary's Report

To the wider cricket community involved with Manly Warringah District Cricket Club, the Board has the pleasure in submitting the 145<sup>th</sup> Annual Report, including the financial statements, covering the 2022/23 cricket season.

Phenomenal year. That just about sums it up. 5 Grand Final appearances, 2 Premierships and the Men's Club Championship. Congratulations to all of our players, coaches, support staff and volunteers. The club stands proud.

This success comes down to leadership and in our captains and coaches we have outstanding individuals. Key contributors on game day and carrying a massive workload throughout the year, the club is in great hands and thank you for all the hard work. Winning the Club Championship is a reward to the collective.

Congratulations to the 2nd grade and 4th grade Men's Premiership winning teams and also to those individuals who were acknowledged and honored by the SCA. Simon Waddington and Renee Hough as Captains of the Year, and Shivani Mehta and Jay Lenton for being named in the SCA Teams of the Year.

To all the volunteers, in every team, every grade, every match and every training – thank you all very much. You are a crucial part of the Manly Cricket family.

We thank our Patrons Michael Regan, James Griffin and Mike Baird for their support during the season.

Green Options are contracted by Council to prepare and maintain our grounds and their expertise and dedication was vital to our success.

MWDCC had 8 players in 2022/23 that represented either NSW or a BBL side. As a club we are extremely proud of each one of you.

One hundred and forty-eight players donned the Waratah's Cap in 2022/23. 88 men



and 60 women. Twelve Men's players and twenty Women's players qualified for their official MWDCC playing number. The new playing numbers are listed below.

We had 2 Men's players earn their Baggy Blue debuting in First grade. In our second season in Women's First grade, we had 7 players who were presented with their Baggy Blue First grade cap.

It has been a pleasure to serve on our Board for another season. As I often say, this is an outstanding group of people.

## Men's Player Numbers

1556 Jack Donnan, 1557 Matthew Evans, 1558 Chris Halloran, 1559 Reuben Kapoor, 1560 Beau Kelley, 1561 Jayden Kennedy, 1562 Preston Lee, 1563 Fraser Noack, 1564 Nick Rigg, 1565 Will Skinner, 1566 Matthew Sunshine, 1567 Hayden Williams

## Women's Player Numbers

95 Lauren Kua, 96 Katie Letcher, 97 Sophie Morris, 98 Emma Thatcher, 99 Mia Phelps, 100 Chloe-Amanda Bailey, 101 Eve Burke, 102 Kelly Castle, 103 Olivia Champion, 104 Sophia Chick, 105 Annabelle Croll, 106 Charlotte Croll, 107 Saoirse Ford, 108 Arabella Handley, 109 Lara Hughes, 110 Molly Kidd, 111 Jaime Loh, 112 Hannah Moss, 113 Kaya Punter, 114 Isabella Zovi

<u>First Grade Debutants</u> Ned Hole, Brynn Mendel

Kelly Castle, Lauren Kua, Katie Letcher, Sophie Morris, Emma Thatcher, Mia Phelps, Eliza Henry

> Steve Beatty Honorary Secretary 2022/23





## **Treasurer's Report**

I am pleased to present the audited financial statements of the Manly Warringah District Cricket Club for the year ended 30<sup>th</sup> April 2023.

While the club had some wonderful successes on the field this year it has also been an excellent season financially. We were able to deliver an operating surplus of \$53,922 compared to \$5,029 in the previous year due to a substantial uplift in sponsorship as well as having the benefit of fundraising from our Golf Day which we had been unable to host last year.

Our overall revenue for the year increased by 20% over the previous season. We welcomed a number of new sponsors as well as retaining a majority of the existing ones. Credit must go to Joel Mason as well as our President Andrew Fraser who are able to drive an extremely strong sponsorship base for the Club. We also hosted our annual Golf Day which was extremely well organised by Sam Hole and was our most successful to date. Overall costs were down 1% over the previous year, with an increase in hiring costs and marketing expenses more than offset by savings in clothing as we utilised stock from the previous year, as well as lower coaching expenses.

The Balance Sheet shows the Club ended the year in a strong financial position with net liquidity

(cash at bank less amounts owed) increasing to \$406,301 versus \$345,740 at the



end of last year. There are a number of maintenance and improvement projects to be addressed in the next few years, particularly the Grahams Reserve Training Nets, Mike Pawley Oval change rooms and Seaforth Oval development. The Board will also be considering other initiatives to help improve and support cricket in the area.

A big thank you to all our wonderful sponsors who continued to support us and to those new ones that came on board through the season. Thanks also to Cricket NSW who continue to invest in and support community cricket.

I would like to acknowledge the support I received during the year from Steve Cole and Patricia Yap at Enspira Financial who act as our tax agent and Doug Wood from Foster Raffan who is our Auditor. Both organisations provide their services on an Honorary basis, and we appreciate their support.

See you all again next season.

Scott McLachlan Honorary Treasurer 2022/23





## MANLY WARRINGAH DISTRICT CRICKET CLUB INC.

ABN 45 469 858 207

ANNUAL FINANCIAL REPORT FOR THE YEAR ENDED 30 APRIL 2023





#### MANLY WARRINGAH DISTRICT CRICKET CLUB

#### Detailed Profit and Loss Statement For the year ended 30th April 2023

	i or the year chaca sour April 2020		
		2023	2022
		\$	\$
Income			
Revenue			
Playing Fees		18,825	25,045
Members Fees		5,706	1,432
Sponsorship		134,909	105,780
Grants		88,096	87,435
Other income			
Canteen Takings		1,033	1,487
Fundraising		11,119	950
Donations		1,350	470
Interest Received		2,893	185
Other income		12,401	6,866
		276,331	229,651
Expenses			
Accounting Fees		3125	582
Bank Fees and Charges		726	668
Blue Blood Members Expenses		446	0
Canteen Expenses		3805	4487
Coaching Expenses		42071	53581
Clothing Purchases		24891	50784
Depreciation - Equipment		12864	16539
Depreciation - Leasehold		450	750
Playing and Training Supplies		19287	19670
Grants/Donations		23076	14753
Hiring Costs		32056	17442
Insurance		0	727
Loss on Disposal Fixed Assets		945	0
Marketing		22037	9309
Miscellaneous Expense		80	77
Players Expenses		24882	28939
Postage		176	131
Repairs and Cleaning		1083	1326
Telephone and Internet		1186	994
Trophies and Awards		8737	3840
Twenty20 Function Expenses		487	23
		222,409	224,622
Surplus for the year		53,922	5,029





# MANLY WARRINGAH DISTRICT CRICKET CLUB Detailed Balance Sheet As at 30th April 2023

		2023	2022
		\$	\$
Current Assets			
Cash at BOQ - 20743076		47,035	67,639
Cash at BOQ - 21478556		145,481	312,100
BOQ Term Deposit 1		250,000	0
BOQ Term Deposit 2		100,555	0
Receivables		0	6,477
		543,071	386,215
Non-Current Assets			
Club Equipment		137,878	148,796
Less: Accumulated Depreciation		-115,718	-120,447
Leasehold Equipment		18,641	18,641
Less: Accumulated Depreciation		-17,967	-17,517
		22,834	29,474
Total Assets		565,906	415,689
Current Liabilities			
Trade Creditors		37,001	11,815
Accruals		25,765	18,360
Advances Received		57,500	0
GST Liability		16,503	10,300
		136,770	40,475
Net assets		429,136	375,214
Capital & Reserves			
Opening Balance		375,214	370,185
Current Year surplus		53,922	5,029
Total Equity		429,136	375,214
	•		







Principal. Douglas Wood, FCA, RCA Associate: George Vourantonis RCA Consultants George Raffan, RCA Simon Joyce RCA

ABN 70 766 560 849 PO Box 601 North Sydney NSW 2059 Level 6. 8 West St North Sydney NSW 2060 Tel (02) 8350 5850 www.fosterraffan.com.au

## AUDITOR'S INDEPENDENCE DECLARATION UNDER SECTION 307C OF THE CORPORATIONS ACT 2001 TO THE BOARD OF MANLY WARRINGAH DISTRICT CRICKET CLUB INC

I declare that, to the best of my knowledge and belief, during the audit of Manly Warringah District Cricket Club Inc for the year ended 30 April 2023 there have been:

- no contraventions of the auditor independence requirements of the Corporation Act 2001 in relation to the audit; and
- no contraventions of any applicable code of professional conduct in relation to the audit.

FOSTER RAFFAN

Chartered Accountants

G D Wood, FCA. RCA (#4479)

Principal/

North Sydney

17 May 2023







Principal Douglas Wood, FCA, RCA Associate George Vourantonis, RCA Consultants George Raffan RCA Simon Joyce RCA

ABN 70 766 580 849 PO Box 601 North Sydney NSW 2059 Leval 6 8 West St North Sydney NSW 2060 Tel (02) 8350 5850 www.fosterraffan.com.au

## INDEPENDENT AUDITOR'S REPORT TO THE MEMBERS OF MANLY WARRINGAH DISTRICT CRICKET CLUB INC

I have audited the accompanying financial reports of Manly Warringah District Cricket Club Inc which comprise the detailed balance sheet as at 30 April 2023 and the detailed profit and loss statement for the year then ended both attached hereto as pages 1 and 2.

## Directors' Responsibility for the Financial Report

The Board are responsible for the preparation and fair presentation of the financial reports . This responsibility includes establishing and maintaining internal controls relevant to the preparation and fair presentation of the financial report that is free from material misstatement, whether due to fraud or error; selecting and applying appropriate accounting policies; and making accounting estimates that are reasonable in the circumstances.

#### Auditor's Responsibility

My responsibility is to express an opinion on the financial reports based on my audit. I conducted my audit in accordance with Australian Auditing Standards. These Auditing Standards require that I comply with relevant ethical requirements relating to audit engagements and plan and perform the audit to obtain reasonable assurance whether the financial report is free from material misstatement.

An audit involves performing procedures to obtain audit evidence about the amounts and disclosures in the financial reports. The procedures selected depend on the auditor's judgement, including the assessment of the risks of material misstatement of the financial report, whether due to fraud or error. In making those risk assessments, the auditor considers internal control relevant to the entity's preparation and fair presentation of the financial report in order to design audit procedures that are appropriate in the circumstances, but not for the purpose of expressing an opinion on the effectiveness of the entity's internal control. An audit also includes evaluating the appropriateness of accounting policies used and the reasonableness of accounting estimates made by the directors, as well as evaluating the overall presentation of the financial reports.

I believe that the audit evidence I have obtained is sufficient and appropriate to provide a basis for my audit opinion.





#### Independence

In conducting my audit I have complied with the independence requirements of the Australian professional ethical requirements.

## **Auditor's Opinion**

In my opinion the financial reports of Many Warringah District Cricket Club Inc present fairly in all material respects the financial position as at 30 April 2023 and of its financial performance for the year ended at that date.

FOSTER RAFFAN

Chartered Accountants

GD Wood, FCA, RCA (#4479)

Principal

Level 6, 8 West Street, North Sydney, NSW, 2060

17 May 2023





## **International and First Class Representatives**

	TEST PLAYERS		NSW	Name	Debut
			118	P C Charlton	21/12/1888
	Australia		161	F M Ridge	14/12/1895
1	S M J Woods	11 G Thomas	216	W R McIntyre	15/12/1905
2	P C Charlton	12 P M Toohey	217	F S Middleton	15/12/1905
3	R B Minnett	13 K J Wright	223	H Whiddon	06/12/1907
4	J M Gregory	14 G R Beard	233	J E Hodgkinson	12/12/1908
5	A Mailey	15 M G Bevan	243	R V Minnett	11/12/1909
6	K R Miller	16 G R Robertson	244	J A Randell	11/12/1909
7	R A Saggers	17 P Wilson	267	A Mailey	08/11/1912
8	J W Burke	18 S Clark	278	E A Bull	06/02/1914
9	G F Rorke	19 J Bird**	304	J M Gregory	19/11/1920
10	P I Philpott	20 S O'Keefe	326	R A Bubb	22/11/1924
	1		328	L W Gwynne	22/11/1924
	England		344	F S Cummins	26/12/1925
1	C W J Athey		438	R A Saggers	13/01/1940
2	P Jarvis		441	B A Cook	15/11/1940
3	D V Lawrence		442	V Trumper (Jnr)	15/12/1940
4	J E R Gallian**		464	T F Brooks	01/01/1947
-			467	K R Miller	24/10/1947
	South Africa		471	A K Walker	26/11/1948
1	M Morkel		472	J W Burke	10/12/1948
_	W W W		497	P I Philpott	01/01/1955
	New Zealand		507	G F Rorke	22/11/1957
1	B Martin		508	G Thomas	22/11/1957
_	D WIGH CITY		515	R S Taylor	29/01/1960
	West Indies		521	T H Lee	29/12/1962
1	A L Kallicharran		525	B A Rothwell	01/01/1964
_	A E Kamenarran		551	M B Pawley	08/11/1969
	T20 International		569	P M Toohey	25/10/1974
1	S O'Keefe (Australia)		571	G R Beard	14/11/1975
2	M Morkel (South Africa		602	M D O'Neill	22/10/1982
3	M Turik (Canada)	A )	612	P H Marks	17/02/1984
9	W rank (canada)		626	G R Robertson	12/02/1988
	Test Umpires		631	S B J Whitfield	09/02/1989
1	T F Brooks OAM – 24 To	octs	636	M G Bevan	16/11/1990
_	TI DIOOKS OAM 24 IV	CStS	649	C A Glassock	02/11/1994
	Interstate and Oversed	ns First Class Players	667	M J Phelps	20/10/1998
1	Kevin Wright (SA & WA	-	670	S D Bradstreet	11/12/1998
2	Adam Crosthwaite (VIC		678	J M Heath	17/12/1999
3	Steve Herzberg (TAS &		691	M A Cameron	23/01/2003
4	Nathan Buck (Leicester		698	S N J O'Keefe	18/11/2005
5	Jackson Bird (TAS)**	silie ok)	721	T Cruickshank	29/10/2010
6	James Munting (SA)**		726	N Bills	10/03/2011
7	Cameron Merchant (Nt	h Districts N171**	737	J Lenton	06/11/2015
8	Logan Weston (Leeds/E		743	M Edwards	08/02/2018
9	Aaron Beard (Essex UK)		746	J Edwards	16/10/2018
9 10	Mikaela Turik (Canada)		740 <b>764</b>	O Davies	02/03/2023
			765	R Hadley	14/03/2023
11 12	Tom Lammonby (Some	iset UNJ	703	it itauley	17/03/2023
TZ	Kelly Castle (Essex UK)  ** Note: Manly Junior	Interstate / Overseas	213	S Horley	22/09/2019
	Note. Wally Julior	initerstate/OVEISEdS	213 <b>267</b>	S Mehta	19/01/2023
			207	J Wichtu	15/01/2023





## **Champagne Cricketers**

Score	Name	Grade	Round	Opponent
157	Matt Brewster	2nd Grade	Round 3	Blacktown
115	Brynn Mendel	3rd Grade	Round 3	Blacktown
111	Ollie Davies	1st Grade	Round 4	Bankstown
104	Sam Hole	3rd Grade	Round 4	Bankstown
157	Brynn Mendel	3rd Grade	Round 4	Bankstown
126*	Jake Hutchings	4th Grade	Round 4	Bankstown
100	Josh Cooper	4th Grade	Round 4	Bankstown
102*	Keelan Mendel	5th Grade	Round 4	Bankstown
118*	Keelan Mendel	5th Grade	Round 5	Hawkesbury
104*	Dom Wheeler	4th Grade	Round 6	Mosman
124	Joel Foster	1st Grade	Round 7	Eastern Suburbs
100*	Ahillen Beadle	1st Grade	Round 11	Parramatta
150*	Ben Bryant	2nd Grade	Round 12	Sydney
105	Matt Brewster	1st Grade	Round 15	Sydney University
107	Jack Edwards	1st Grade	Round 15	Sydney University
104*	Saskia Horley	W 1st Grade	Round 19	Northern District
105	Sam Hole	3rd Grade	Semi Final	Penrith

## **BOWLING**

BOWLING				
Figures	Name	Grade	Round	Opponent
6 for 13	Andrew Hicks	3rd Grade	Round 3	Blacktown
5 for 26	Hayden Williams	4th Grade	Round 3	Blacktown
5 for 26	Michael Counsell	3rd Grade	Round 3	Blacktown
6 for 59	Mickey Edwards	1st Grade	Round 4	Bankstown
7 for 38	Josh Seward	2nd Grade	Round 4	Bankstown
5 for 45	Jack Edwards	1st Grade	Round 5	Hawkesbury
6 for 46	Ryan Hadley	1st Grade	Round 5	Hawkesbury
5 for 43	Andrew Jamieson	2nd Grade	Round 5	Hawkesbury
8 for 48	Ryan Hadley	1st Grade	Round 6	Mosman, 1 <sup>st</sup> innings
6 for 74	Ryan Hadley	1st Grade	Round 6	Mosman, 2 <sup>nd</sup> innings
5 for 30	Andrew Jamieson	2nd Grade	Round 6	Mosman
5 for 42	Andrew Rochford	4th Grade	Round 6	Mosman
5 for 48	Elliott Herd	1st Grade	Round 7	Eastern Suburbs
5 for 14	Robbie Tipton	Green Shield	Round 1	Fairfield-Liverpool
5 for 19	Mickey Edwards	1st Grade	Round 9	St George
7 for 30	Andrew Jamieson	2nd Grade	Round 10	Sutherland
5 for 28	George Cumming	4th Grade	Round 10	Sutherland
5 for 23	Beau Kelley	5th Grade	Round 10	Sutherland
5 for 41	Josh Seward	2nd Grade	Round 12	Sydney
5 for 11	Joel Foster	1st Grade	Round 13	Northern District
5 for 27	Matt Sunshine	3rd Grade	Round 13	Northern District
6 for 9	Sallie Molyneux	W 3rd Grade	Round 15	Sydney
5 for 18	Brooke Frew	W 2nd Grade	Round 15	St George-Sutherland
5 for 10	Chloe-Amanda Bailey	W 3rd Grade	Round 16	Bankstown
5 for 31	Ryan Hadley	1st Grade	Round 14	UNSW
6 for 32	Tom Kaye	2nd Grade	Round 14	UNSW
6 for 40	Jack Edwards	1st Grade	Qualifying Final	Northern District





Figures	Name	Grade	Round	Opponent
6 for 19	Josh Seward	2nd Grade	<b>Qualifying Final</b>	St George
5 for 61	Josh Seward	2nd Grade	Semi Final	Gordon
5 for 71	Josh Wigney	3rd Grade	Semi Final	Penrith
5 for 54	Roop Dhillon	3rd Grade	Semi Final	Penrith
7 for 36	Josh Seward	2nd Grade	Grand Final	Northern District

#### **FIELDING**

Figures	Name	Grade	Round	Opponent
6 catches	Brynn Mendel	3rd Grade	Round 5	Hawkesbury
5 catches	Sam Webber	3rd Grade	Round 12	Sydney
5 catches	Sam Webber	3rd Grade	Round 15	Sydney University
5 catches	Dom Wheeler	4th Grade	Qualifying Final	Sydney

## 2022/23 Major Award Winners

**1st Grade:** Batting Award: Joel Davies – 440 runs @ 33.85

(Min 300 runs and 20 wkts) Bowling Award: Mickey Edwards – 30 wickets @ 13.80

**1st Grade Women:**Batting Award: Shivani Mehta – 404 runs @ 40.40

(Min 200 runs and 10 wkts)
Bowling Award: Kelly Castle – 12 wickets @ 13.50

**2nd Grade:** Batting Award: Ben Bryant – 384 runs @ 38.40 (Min 300 runs and 20 wkts) Bowling Award: Josh Seward – 38 wickets @ 10.39

**2nd Grade Women:**Batting Award: Eliza Henry – 266 runs @ 38.00
(Min 200 runs and 10 wkts)
Bowling Award: Brooke Frew – 13 wickets @ 14.70

**3rd Grade:** Batting Award: Andrew Boulton – 341 runs @ 37.89 (Min 300 runs and 20 wkts) Bowling Award: Andrew Boulton – 22 wickets @ 9.14

**3rd Grade Women:**Batting Award: Renee Hough – 347 runs @ 34.70

(Min 200 runs and 10 wkts)
Bowling Award: Sallie Molyneux – 21 wickets @ 12.50

4th Grade:Batting Award: Jake Hutchings – 342 runs @ 48.86(Min 300 runs and 20 wkts)Bowling Award: Hayden Williams – 25 wickets @ 11.12

**5th Grade:** Batting Award: Matt Evans – 400 runs @ 26.67

(Min 300 runs and 20 wkts) Bowling Award: James Waddington – 30 wickets @ 12.10

**Poidevin-Gray:** Batting Award: Joel Davies – 276 runs @ 55.20 (Min 125 runs and 8 wkts) Bowling Award: Joel Davies – 12 wickets @ 11.33

Green Shield: Batting Award: Preston Lee – 283 runs @ 40.43

(Min 125 runs and 8 wkts) Bowling Award: Archie Rochford – 10 wickets @ 16.70

**Brewer Shield:**Batting Award: Hannah Moss – 361 runs @ 36.10
(Min 200 runs and 10 wkts)
Bowling Award: Lara Hughes – 30 wickets @ 7.10







Male Players' Player: Tom Kaye

Female Players' Player: Lara Hughes

**Bob Lind Junior Player of the Year:** Josh Seward

Junior Female Player of the Year: Eliza Henry

Senior Male Player of the Year: Ryan Hadley

Senior Female Player of the Year: Shivani Mehta

Langdon Gould Scholarship: Preston Lee

**President's Award:** Andrew Jamieson

Gary Flowers Most Improved Male: Matt Brewster

Most Improved Female: Isabella Zovi

George Lowe Medal: Darcey Whiteley

**Keith Marks Memorial Trophy:** 

(Clubman of the Year)

David Gainsford







## **Player Milestones and Records**

## 1st Grade

Jay Lenton 250 dismissals

Ryan Hadley 150 wickets Stephen O'Keefe 150 wickets

## **All Grades**

Jack Ritchie	6,000 runs	Josh Wigney	200 wickets
Jordan Daly	4,000 runs	Andrew Jamieson	150 wickets
Tom Kaye	4,000 runs	Ryan Hadley	150 wickets
		Michael Counsell	150 wickets
Sam Webber	3,000 runs	Tom Kaye	150 wickets
Zach Trewartha	3,000 runs	Stephen O'Keefe	150 wickets
Ned Hole	2,000 runs	Jack Edwards	100 wickets
		Josh Seward	100 wickets
Ben Bryant	1,000 runs	Elliott Herd	100 wickets
Renee Hough	1,000 runs		
Mikaela Turik	1,000 runs	Mikaela Turik	50 wickets
Mia Nel	1,000 runs	Evan Dunnachie	50 wickets
		Lachlan Kerr	50 wickets
Jay Lenton	250 dismissals	Sallie Molyneux	50 wickets
Matt Brewster	150 dismissals	James Waddington	50 wickets
Brynn Mendel	50 dismissals	Jasmin Wilson	50 wickets
Stephanie Hughes	50 dismissals		
Ollie Davies	50 catches		

2nd grade 7<sup>th</sup> wicket partnership record: 210\* – Ben Bryant (150\*) & Tom Kaye (84\*) 3rd grade 1<sup>st</sup> wicket partnership record: 253 – Sam Hole (104) & Brynn Mendel (157) 4th grade 10<sup>th</sup> wicket partnership record: 120 – Fraser Noack (58\*) & George Cumming (57)





## **Leading Batting Averages 2022/23**

Men	Name	Matches	Inn	N/O	<b>100</b> s	<b>50</b> s	HS	Runs	Avg
1	Keelan Mendel	18	16	4	2	1	118*	575	47.92
2	Nick Rigg	8	8	0	0	3	79	331	41.38
3	Brynn Mendel	18	17	3	2	1	157	576	41.14
4	Jake Hutchings	18	17	4	1	2	126*	497	38.23
5	Dom Wheeler	18	18	4	1	4	104*	515	36.79
6	Ben Bryant	21	17	3	1	3	150*	512	36.57
7	Sam Hole	18	19	1	2	3	105	618	34.33
8	Matt Brewster	22	22	3	2	1	157	644	33.89
9	Joel Davies	17	17	4	0	3	78*	440	33.85
10	Jordan Daly	17	15	4	0	3	84*	360	32.73
Women	Name	Matches	Inn	N/O	<b>100</b> s	<b>50</b> s	HS	Runs	Avg
Women 1	Name Saskia Horley	<b>Matches</b> 6	Inn 5	N/O 1	<b>100</b> s	<b>50</b> s	HS 104*	Runs 210	<b>Avg</b> 52.50
									_
1	Saskia Horley	6	5	1	1	0	104*	210	52.50
1 2	Saskia Horley Shivani Mehta	6 15	5 11	1	1 0	0 4	104* 75*	210 404	52.50 40.40
1 2 3	Saskia Horley Shivani Mehta Isabella Zovi	6 15 26	5 11 18	1 1 4	1 0 0	0 4 4	104* 75* 87*	210 404 470	52.50 40.40 33.57
1 2 3 4	Saskia Horley Shivani Mehta Isabella Zovi Hannah Moss	6 15 26 18	5 11 18 15	1 1 4 4	1 0 0 0	0 4 4 1	104* 75* 87* 72*	210 404 470 364	52.50 40.40 33.57 33.09
1 2 3 4 5	Saskia Horley Shivani Mehta Isabella Zovi Hannah Moss Lauren Kua	6 15 26 18 13	5 11 18 15 9	1 1 4 4 0	1 0 0 0 0	0 4 4 1 2	104* 75* 87* 72* 86	210 404 470 364 293	52.50 40.40 33.57 33.09 32.56
1 2 3 4 5	Saskia Horley Shivani Mehta Isabella Zovi Hannah Moss Lauren Kua Eliza Henry	6 15 26 18 13	5 11 18 15 9 14	1 1 4 4 0 2	1 0 0 0 0	0 4 4 1 2 2	104* 75* 87* 72* 86 64*	210 404 470 364 293 364	52.50 40.40 33.57 33.09 32.56 30.33
1 2 3 4 5 6 7	Saskia Horley Shivani Mehta Isabella Zovi Hannah Moss Lauren Kua Eliza Henry Renee Hough	6 15 26 18 13 17 28	5 11 18 15 9 14 24	1 1 4 4 0 2 8	1 0 0 0 0 0	0 4 4 1 2 2	104* 75* 87* 72* 86 64* 50*	210 404 470 364 293 364 429	52.50 40.40 33.57 33.09 32.56 30.33 26.81

## **Leading Bowling Averages 2022/23**

Men	Name	Matches	Overs	Mdns	Runs	Wkts	Avg	5 WI	ВВ
1	Andrew Boulton	15	104.5	31	224	24	9.33	0	4 for 15
2	Hayden Williams	16	154.0	27	452	37	12.22	1	5 for 26
3	Josh Lawson	13	113.0	34	290	23	12.61	0	4 for 20
4	Lachlan Kerr	15	148.2	46	388	30	12.93	0	4 for 18
5	Mickey Edwards	14	178.5	48	414	30	13.80	2	6 for 59
6	George Cumming	18	133.3	29	399	28	14.25	1	5 for 28
7	Matthew Sunshine	16	147.2	26	462	32	14.44	1	5 for 27
8	James Waddington	18	190.5	34	549	38	14.45	0	4 for 47
9	Jack Edwards	14	172.0	35	450	31	14.52	2	6 for 40
10	Andrew Jamieson	17	216.2	67	601	41	14.66	3	7 for 30
Women	Name	Matches	Overs	Mdns	Runs	Wkts	Avg	5 WI	ВВ
Women 1	Name Lara Hughes	Matches 18	<b>Overs</b> 105.0	Mdns 31	Runs 213	Wkts 30	<b>Avg</b> 7.10	<b>5 WI</b>	<b>BB</b> 4 for 7
1	Lara Hughes	18	105.0	31	213	30	7.10	0	4 for 7
1 2	Lara Hughes Kaya Punter	18 5	105.0 39.0	31 5	213 127	30 12	7.10 10.58	0	4 for 7 3 for 17
1 2 3	Lara Hughes Kaya Punter Kelly Castle	18 5 9	105.0 39.0 65.0	31 5 9	213 127 182	30 12 14	7.10 10.58 13.00	0 0	4 for 7 3 for 17 4 for 8
1 2 3 4	Lara Hughes Kaya Punter Kelly Castle Sallie Molyneux	18 5 9 18	105.0 39.0 65.0 102.3	31 5 9 13	213 127 182 328	30 12 14 25	7.10 10.58 13.00 13.12	0 0 0 1	4 for 7 3 for 17 4 for 8 6 for 9
1 2 3 4 5	Lara Hughes Kaya Punter Kelly Castle Sallie Molyneux Emma Thatcher	18 5 9 18 25	105.0 39.0 65.0 102.3 94.5	31 5 9 13	213 127 182 328 324	30 12 14 25 23	7.10 10.58 13.00 13.12 14.09	0 0 0 1	4 for 7 3 for 17 4 for 8 6 for 9 4 for 22
1 2 3 4 5	Lara Hughes Kaya Punter Kelly Castle Sallie Molyneux Emma Thatcher Darcey Whiteley	18 5 9 18 25 21	105.0 39.0 65.0 102.3 94.5 92.5	31 5 9 13 13	213 127 182 328 324 241	30 12 14 25 23 17	7.10 10.58 13.00 13.12 14.09 14.18	0 0 0 1 0	4 for 7 3 for 17 4 for 8 6 for 9 4 for 22 4 for 3
1 2 3 4 5 6	Lara Hughes Kaya Punter Kelly Castle Sallie Molyneux Emma Thatcher Darcey Whiteley Sophia Chick	18 5 9 18 25 21	105.0 39.0 65.0 102.3 94.5 92.5 89.0	31 5 9 13 13 18	213 127 182 328 324 241 270	30 12 14 25 23 17	7.10 10.58 13.00 13.12 14.09 14.18 14.21	0 0 0 1 0 0	4 for 7 3 for 17 4 for 8 6 for 9 4 for 22 4 for 3 4 for 11

Please Note: Above stats include T20 stats but do not include PG's or Green Shield stats.





## **Club Coaches Report**

Club Champions, 2nd and 4th Grade premiers, 3rd and 5th Grade runners up, 1st Grade Semi finalists, PGs and Green Shield Quarter finalists. A tremendous season, certainly not easy to achieve this level of success and one which we should be immensely proud of as a Club.

So how was this level of success achieved? In my opinion, there were two main contributing factors. The first is best characterised by much of our last eight weeks of cricket. Around 3:00pm most Saturdays, in most grades, we were either behind the game or in a very deep hole. But by 5:30pm, we were singing the club song. This playing group consistently showed a level of resilience to just get the job done. This sort of character cannot be manufactured and there is nothing in a coaching manual to easily develop it. Although, the second factor has a lot to do with it – connectedness. Our success has been the product of being a tightly bonded group, working together for a common purpose and driven by leaders who set and maintain high standards.

Character and connectedness; it is pleasing to have the opportunity to formally acknowledge and thank those who have contributed so much to shaping these two driving forces of our success.

- The buy in and participation of players in the Toronto pre-season trips. Much of what was to come started there and the connections made off the field were as valuable as the cricketing gains made on the field.
- Player standards seminar. Whilst other clubs enjoyed a Round 2 washout free Saturday, our Club Captains seized the opportunity to get the entire playing group together to establish the standards and expectations we were going to hold each other accountable to.
- Team Captains: Jay Lenton, Andrew Jamieson, Sam Hole, Andrew Rochford and Simon Waddington. You are all quality cricketers, and as leaders, you encouraged your teams to play with confidence, be aggressive and tenacious, and have a lot of fun along the way. The character and connectedness across our teams stems from your leadership. Congratulations on being the catalysts for the impressive achievements of your teams.
- Character is such an important aspect of what we are as a club, and this is best tested during tough

times. In the hours and days after the 1st grade Semi final loss, Jay proved his class,



leadership, club commitment and character by dedicating his time and energy to the success of the other four grades. Truly admirable.

- Members of the Board. Thank you for the tireless work you did to support what happens on the field. It did not go unnoticed and was so integral in allowing coaches and players to focus on their roles.
- The coaching and training support staff. It should never be taken for granted how blessed our players are to be guided, skilled and developed by this remarkable group of people: Aidan Baker, Ahillen Beadle, Simon Couch, David Gainsford, David Gardiner, Will Gustafson, Will Harding, Jay Lenton, Doug McGrath, Cameron Merchant, Sam Mesite, Morne Morkel, Stephen O'Keefe, Mike O'Neill, Bobby Rollins, Ross Trewartha, Michael Visser, Noah Vumbaca and Matt White. You had high expectations of our players and worked them hard, but were always supportive, understanding, and caring. The character and skill players displayed on the field reflected your involvement with them at training. You are a wonderful group of people to work with and so important to the success of this club. I was so grateful that whatever was asked of vou, was never any trouble.
- Club success is always the result of contributions from many people and it is difficult to single out individuals; except for David Gainsford. He again this season kept every facet of our club running seamlessly and was the cornerstone of our character, connectedness, and success.
- To the parents, partners, families. Cricket is a very time demanding sport and the commitment of those in the club took a lot of time away from you and your families. Thank you for letting them be part of something special with our club.
- To the playing group. I can speak on behalf of all the staff and thank you for making training and game days such an enjoyable time for us. We appreciated you taking ownership for your training, working hard at your game, and working together with us to achieve our goals. We admired your cricketing





talents, but more importantly we enjoyed your company and friendship throughout the summer. You are part of a special club, please do not ever take it for granted.

It is great to acknowledge the individual performances of those players who excelled across the entire competition. They reflect the standards and consistency these players displayed over the whole season.

#### Batting:

- 2<sup>nd</sup> in 4th Grade Dom Wheeler
- 4<sup>th</sup> in Poidevin-Gray Joel Davies
- 5<sup>th</sup> in 5th Grade Matt Evans
- 6<sup>th</sup> in 3rd Grade Sam Hole
- 6<sup>th</sup> in Green Shield Preston Lee
- 9<sup>th</sup> in 4th Grade Jake Hutchings

#### Bowling:

- 1<sup>st</sup> in 2nd Grade Andrew Jamieson
- 1<sup>st</sup> in 5th Grade James Waddington
- 2<sup>nd</sup> in 4th Grade George Cumming
- 3<sup>rd</sup> in 2nd Grade Josh Seward
- 3<sup>rd</sup> in Poidevin-Gray Joel Davies
- 3<sup>rd</sup> in 3rd Grade Matthew Sunshine
- 4<sup>th</sup> in 2nd Grade Thomas Kaye

- 4<sup>th</sup> in 5th Grade Beau Kelley
- 5<sup>th</sup> in 1st Grade Ryan Hadley
- 5<sup>th</sup> in 3rd Grade Michael Counsell
- 9<sup>th</sup> in Poidevin-Gray Andrew Boulton

#### Fielding:

- 1<sup>st</sup> in 1st Grade Jay Lenton
- 1<sup>st</sup> in 3rd Grade Sam Webber
- 1<sup>st</sup> in 4th Grade Dom Wheeler
- 2<sup>nd</sup> in 2nd Grade Brynn Mendel
- 2<sup>nd</sup> in 5th Grade Reiley Dunlop
- 4<sup>th</sup> in Poidevin-Gray Lachlan Coyte
- 8<sup>th</sup> in Poidevin-Gray Keelan Mendel

1st Grade Merit Team of the Year – Jay Lenton

5th Grade Captain of the Year – Simon Waddington

It was again a privilege to coach the club this season. To work alongside so many impressive people and be part of something very special for the club was an absolute pleasure. I look forward to next year where we will need to work even harder, to be better, to try and achieve even more.

Roy Vumbaca Head Coach 2022/23







## **1st Grade Report**

Competition	Position	Team	Р	W2	W1	D	L1	L2	Wkts Lost	Runs For	Wkts Taken	Runs Agst	Points
Belvidere	2 <sup>nd</sup>	Manly-Warringah	15	2	7	2	4	0	99	2967	146	2692	61.9
T20	5 <sup>th</sup>	Manly-Warringah	6	0	4	0	2	0	45	767	47	796	12

Season 2022/23 and beyond will never be the same after losing our heartbeat in Juice. His passing left a hole that will never be replaced in our First Grade side. While we wear MS51 on our shirts he will forever be in our hearts. Love and miss you daily mate. To all of Juice's family and in particular John and Pat, I can't thank you enough for your continued support around our group and the incredible strength you show. You will forever be a part of our team.

Another year of falling agonisingly close to a Belvidere Cup. We all know what transpired in the Semi final, an hour of hell. However, after much reflection I won't let that determine our year and I won't apologise for another successful season. The resilience on and off the field of not just the First Grade group but the whole club, from players and support staff with all the hurdles thrown our way in 2022/23 shows how special playing cricket for the Manly Warringah District Cricket Club really is. Making the Semi finals in 5 grades (all hosting), 4 Grand Finals and taking home a 2nd Grade and back to back 4th Grade Premierships, all whilst winning a Club Championship. I am not sure you will come across a more successful season anywhere in any sport. Huge congratulations to Andrew Jamieson and Andrew Rochford for their Premierships, and to Sam Hole and Simon Waddington for their achievement of making the Grand Final.

A big congratulations to Parramatta for winning the Belvidere Cup.

We are blessed with the talent that we have playing for Manly; Jack Edwards, Mickey Edwards, Ollie Davies, Ryan Hadley, Joel Davies and Stephen O'Keefe. I want to thank each one of our representative players for their priceless interaction they have with the Club, the time they give to all shows the type of people they are. I personally want to thank them for their assistance and backing of me this year as captain, it certainly is appreciated and an incredible experience to play alongside and captain you all.

We take for granted the amount of effort that goes on behind the scenes to make Premier Cricket seasons run smoothly, even more so at our great Club as we have one of, if not the best group of volunteers in the country. I'd personally like to thank the Board and President Andrew Fraser for all their continued support and desire for constant improvement at the Club. And to Geoff Rogers for his tireless efforts on the scorebook again this season.

The 30+ media gurus we have running the best social media for an amateur sporting team in the country. The incredible coaching staff led this year by Roy Vumbaca, Morne Morkel, Stephen O'Keefe, Cameron Merchant, Ahillen Beadle, David Gardiner, Doug McGrath, David Gainsford, Matt White and Sam Mesite, we thank you.

The other captains, our weekly messages of teams changing 50 times on a Friday or at stages Saturday mornings this year. Michael Visser for taking on the Chairman of Selectors role in one of the worst years for selections, thank you for your calmness, clarity and commitment to the captains and the players.

We always want to pick on performance and have players pushing for higher opportunities, and that was very evident again this season. Manly was represented heavily in higher honours this season.

Jack Edwards (NSW, Sydney Sixers)
Ollie Davies (NSW Shield Debut, Sydney Thunder)
Mickey Edwards (NSW, NSW Metro, Sydney Sixers)
Ryan Hadley (NSW Shield Debut, NSW Metro)
Stephen O'Keefe (Sydney Sixers)
Joel Davies (NSW Metro, NSW U19's, Australian U19's
Captain, Sydney Thunder)

First Grade used 20 players this season, with Ned Hole and Brynn Mendel both making their First Grade debuts for Manly this year.





**Ryan Farrell**. Again my quiet eyes and ears next to me at 1st slip. A steady figure in a season where batting wasn't completely nailed, whether that be through our bowlers taking buckets of wickets or limited opportunities, Faz is always ever so reliable in the flexible rotation that is our batting order.

Ahillen Beadle. ABBA again at the top of the order played some crucial innings this season. Like a fine wine AB just gets better with age, now probably somewhere in his 40's he managed another First grade hundred coming off the last ball of the day against Parramatta facing a mammoth 256 balls.

Ryan Hadley. I said it last year a Blue cap beckoned and he finally has it. If wickets are the currency to play at the next level, well Hads bought his way there with plenty of change. Always an incredible moment seeing a close mate and a Tah get a Blues cap thoroughly deserved and to receive it from another Tah in Jack Edwards made it even more special. Some incredible performances this season at Manly, numerous 5 wicket hauls and a 14 wicket dismantling of Mosman (8fa and 6fa). A deserved contract renewal at the Blues and another huge season in 2023/24 awaits.

Joel Foster. Foz, back from his escapades through the jungle of South America and the mountains of Canada. What a player to slot back into your setup, as if he never left. Like most in this team you forget just how young they are. Foz has come back a more mature person and cricketer and added so much with bat and even with the ball. A brilliant 124 against Easts and a 5fa against Northern District proving again how important he is to this team. If we can hold off on a surf before finals next year that would be much appreciated.

Jake Carden. The outlier of the bowling cartel, he bowls the fastest. Ping again was the grafter and the grinder who played his role so well. Plenty of Ping days this season and even a few performances with the bat to get us out of a real mess (did you know he used to open). The person you want in and around your team.

Elliott Herd. Herdy played all season for us to be moved back to 2's for the finals due to our rep guys coming back. Herdy's brilliance in the field again shone through this season with some ridiculous pieces of work. Tough to get him the ball in some games this season due to the dominance of our pace men, but Herdy shone through against Easts with his first 5fa for the club.

Joel Davies. JD, backing up his first season in 1's, it's quite scary to think what this bloke could be. The fearless style of cricket he plays is the reason he was picked to debut for the Sydney Thunder and the reason he was made captain of the U19 Australian Team. Some innings that are too hard to explain on paper, you simply had to be there to witness the absurd shot making. Another that feels like he has played 10 years in First grade. As much as I'd love to see Joel next year, I feel he may be away with the likes of Hadley, Edwards and his brother Ollie at higher honours.

Jack Edwards. Jed probably played more Premier Cricket than he would have liked during the year, however a testament to the character of Jack Edwards this was never a deterrent from playing and wanting to win for Manly. Jed showed why he should be and will be a part of the NSW set up and if not Australia for a long time. His ability to get into a contest and do whatever the team requires from him is the reason he will be so successful. Scoring 100's, taking 5fa's and even a 10 wicket match, who wouldn't want this calibre of cricketer in their team. Finishing the season with a 100 in Shield cricket as well.

Ollie Davies. Like Jack, in that he would have liked to have not been playing as much Premier Cricket. Again though his love for Manly shone through. Like Hads, a wonderful moment in making his Shield Debut for the Blues and a place I dare say he may make his own long term. We all saw his dominance in the Big Bash and that was shown with a brutal 100 against Bankstown. Ol is one of a scary contingent of Manly cricketers about to make some noise in higher honours.

Matt Brewster. Brewman stepped up to be a regular First grader this season, his confidence continued to grow as he became an integral part of our 1's team. His laid back nature isn't reflective of the work he puts into his game. It may have taken a year or two for things to click, however they certainly did this season with a special first 1st grade 100 against Sydney Uni. The next generation of long term Manly First Grader has already started to emerge in Matt Brewster.

Mickey Edwards. Michael when fit I have always said he plays for NSW and that's exactly what he did again this season. Mickey one end, Hads the other, with Jack and Jake to follow is a scary thought for any side. Mickey staying on the park this season proved just how good he is. His year at Manly ending a little shorter than first hoped due to the wonderful new opportunity at Yorkshire. Already playing First class cricket in England,





Mickey has made the move to continue his aspirations for higher honours. I can't wait to see Mickey progress; it will be one hell of a struggle to support him when he is playing for England though. All the best mate, we will miss you here.

**Stephen O'Keefe**. Only a handful of games for SOK this year, I've mentioned this in previous years it's not just what SOK provides on the field, it's the time he gives to the Club and those when he can. It is a regularity to see him at training regardless of his involvement on a weekend. A big thank you to SOK, no matter where he is in the Country or the World, he is a fantastic sounding board for me as captain.

Special mentions to Benny Bryant, Izzy Vumbaca, Jacob O'Sullivan, Josh Seward, Tom Kaye, Ned Hole, Morne Morkel and Brynn Mendel who all played and contributed to the success of this team in 2022/23. Some wonderful young cricketers in our club and I have no doubt the majority of those mentioned above will have very successful and prosperous careers in First Grade in future years.

Jay Lenton. Club record 60 dismissals.

Gary Holmes. Holmsey, without volunteers like Gary seasons we just had do not happen. Giving up Saturdays and Sundays and is at most training sessions to make sure everything runs smoothly. Thank you for everything you do for this Club and team — you have played a massive part in keeping this team on the straight and narrow.

Roy Vumbaca. Roy, what an unbelievable season for you. Club Championship, 2 Premierships, 4 Grand Finals and 5 home Semi Finals. Your emergence as one of the best coaches in Premier Cricket is well and truly evident now. Still reluctant in some areas, you provide so much support for players and staff to achieve their potential. I look forward to working even closer with you next season. Congratulations.

Thank you to all those who support, follow and encourage everyone in this Club, it is what makes it so special. Let's not be content with this season, bigger and better next year. Up the Tahs.

Jay Lenton 1st Grade Captain 2022/23







# **1st Grade Batting Statistics**

Position	Name	Matches	Inn	N/O	100s	50s	HS	Runs	Avg	Ct/St
1	Jay Lenton	22	24	3	0	3	69	495	23.57	53/7
2	Joel Foster	20	21	2	1	2	124	463	24.37	7
3	Matt Brewster	19	19	2	1	1	103	456	26.82	11
4	Joel Davies	17	17	4	0	3	78*	440	33.85	6
5	Oliver Davies	14	15	1	1	1	111	400	28.57	10
6	Jack Edwards	14	14	2	1	2	107	389	32.42	4
7	Ahillen Beadle	16	17	5	1	1	100*	340	28.33	7
8	Ryan Farrell	19	18	5	0	1	54	284	21.85	11
9	Ben Bryant	8	5	1	0	1	85	128	32.00	0
10	Ryan Hadley	21	14	4	0	0	38*	118	11.80	10
11	Jake Carden	21	12	7	0	0	29	111	22.20	6
12	Jacob O'Sullivan	8	6	1	0	0	35	73	14.60	2
13	Isaiah Vumbaca	9	7	1	0	0	21	57	9.50	0
14	Mickey Edwards	14	8	2	0	0	18	55	9.17	6
15	Stephen O'Keefe	9	5	1	0	0	23	49	12.25	3
16	Edmund Hole	3	3	0	0	0	13	18	6.00	0
17	Josh Seward	11	3	1	0	0	4	7	3.50	0
18	Brynn Mendel	1	1	0	0	0	4	4	4.00	0
19	Elliott Herd	15	9	2	0	0	2*	4	0.57	4

Please Note: Above stats include 1st Grade T20 stats.







# **1st Grade Bowling Statistics**

Position	Name	Matches	Overs	Mdns	Runs	Wkts	Avg	5 wkts	ВВ
1	Ryan Hadley	21	261.3	52	815	48	16.98	4	8 for 48
2	Jack Edwards	14	172	35	450	31	14.52	2	6 for 40
3	Mickey Edwards	14	178.5	48	414	30	13.80	2	6 for 59
4	Jake Carden	21	137.5	32	454	21	21.62	0	3 for 1
5	Joel Davies	17	101.4	21	386	20	19.30	0	3 for 17
6	Elliott Herd	15	122.3	26	399	19	21.00	1	5 for 47
7	Stephen O'Keefe	9	85.1	22	212	12	17.67	0	4 for 10
8	Joel Foster	20	44.2	12	127	10	12.70	1	5 for 11
9	Josh Seward	11	73	16	299	9	33.22	0	3 for 37
10	Ahillen Beadle	16	11	0	35	4	8.75	0	3 for 17
11	Morne Morkel	2	8	0	57	4	14.25	0	3 for 25
12	Isaiah Vumbaca	9	12.2	0	65	3	21.67	0	2 for 22
13	Oliver Davies	14	6	1	27	1	27.00	0	1 for 15
14	Ryan Farrell	19	2	0	5	0	N/A	0	0 for 2
15	Thomas Kaye	1	6	0	45	0	N/A	0	0 for 45

Please Note: Above stats include 1st Grade T20 stats.







### **1st Grade Career of Current Players**

Player	1	NO	<b>100</b> s	<b>50</b> s	HS	Runs	Avg	Ct/St	0	M	R	W	Avg	5WI	ВВ
Ahillen Beadle	186	30	9	25	157	5412	34.69	60	1048.5	157	4022	175	22.98	3	5/11
Matthew Brewster	31	2	1	2	103	599	20.66	19	0	0	0	0	0	0	N/A
Benjamin Bryant	42	6	0	7	85	944	26.22	10	0	0	0	0	0	0	N/A
Jake Carden	47	17	0	0	29	306	10.20	26	625	109	2273	95	23.93	3	5/13
Joel Davies	35	5	0	7	91	941	31.37	16	169	26	669	33	20.27	0	3/17
Oliver Davies	62	8	6	6	165	1941	35.94	39	27	4	118	7	16.86	0	3/15
Jack Edwards	75	7	3	10	108	1924	28.29	41	508.3	76	2020	93	21.72	2	6/40
Mickey Edwards	45	20	0	0	35	294	11.76	21	983	187	3248	146	22.25	3	7/40
Ryan Farrell	128	24	2	15	126*	2817	27.09	77	239.1	19	1163	27	43.07	1	5/32
Joel Foster	80	12	3	5	160	1836	27.00	26	393.5	44	1809	64	28.27	2	8/23
Sam Gainsford	28	9	1	1	100	369	19.42	17	120.3	5	658	18	36.56	0	3/58
Ryan Hadley	48	22	0	0	38*	417	16.04	32	960.2	154	3606	177	20.37	9	8/48
Elliott Herd	54	8	0	1	60	647	14.07	23	505	68	2027	73	27.77	1	5/47
Andrew Hicks	1	1	0	0	7*	7	N/A	1	39	6	116	4	29.00	0	2/28
Edmund Hole	3	0	0	0	13	18	6.00	0	0	0	0	0	0	0	N/A
Andrew Jamieson	1	0	0	0	8	8	8.00	3	26	6	110	4	27.50	0	1/22
Thomas Kaye	17	6	0	0	45*	166	15.09	1	159	31	582	21	27.71	0	4/9
Jay Lenton	165	31	14	27	159	5551	41.43	228/35	0	0	0	0	0	0	N/A
Brynmor Mendel	1	0	0	0	4	4	4.00	0	0	0	0	0	0	0	N/A
Cameron Merchant	232	38	13	35	146	6715	34.61	77	47.1	2	249	9	27.67	0	2/47
Morne Morkel	1	0	0	0	5	5	5.00	2	52.1	13	206	16	12.88	0	4/24
Stephen O'Keefe	60	15	2	6	158	1328	29.51	27	1080.3	281	2659	153	17.38	3	9/54
Jacob O'Sullivan	12	2	0	0	35	109	10.90	2	2.5	0	9	1	9.00	0	1/9
Joshua Seward	6	2	0	0	7*	15	3.75	0	92	17	376	12	31.33	0	3/37
Zach Trewartha	2	1	0	0	5	5	5.00	0	0	0	0	0	0	0	N/A
Isaiah Vumbaca	22	4	1	0	103	317	17.61	9	30.4	0	170	7	24.29	0	2/5
Simon Waddington	22	5	0	0	36	205	12.06	16	324.1	56	1196	41	29.17	0	4/11
Sam Webber	5	1	0	1	50	93	23.25	14/3	0	0	0	0	0	0	N/A

Note: 2-day, 1-day and T20 stats for all years are included in above 1st grade numbers. The SCA determined that T20 stats should be included as official 1st grade statistics for all years, and have been updated retrospectively. In previous Annual Reports, only some T20 years were included in 1st grade stats.





#### **2nd Grade Report**

Position	Team	Р	WO	W1	D	L1	LO	Wkts Lost	Runs For	Wkts Taken	Runs Agst	Points
1 <sup>st</sup>	Manly-Warringah	15	0	10	2	3	0	102	2990	136	2481	64

What a season it has been, Club Champions, Minor Premiers and finally Albert Cup Premiers for 2022/23. I said to the boys at stumps on day 2 of the Grand final when the final hour had not gone our way, "that premierships are hard, and they don't hand them to you". What I'm most proud of with this group is the amount of resilience they showed in some extremely challenging moments towards the back end of the season. This team has long prided itself on its 'team first' attitude and not relying on the same one or two individuals to win matches on a weekly basis. This most certainly shone through in the big games in the back half of the season.

A huge congratulations to our entire 2nd Grade squad on their Premiership season. Using 24 players in a Premiership year is no mean feat and something everyone involved in the Club should be extremely proud of.

To Tom Felton and his Northern District team, thank you for again being terrific Grand final opponents and for always playing in the spirit of this great game. The manner in which the Grand final was played and won will live long in the memory of all involved.

With the hurt of falling short in last year's Semi final still lingering, the team started the season with one goal only, to get back to the top! The off-season departures of two of our most experienced batsmen in Sam Gainsford and Logan Weston meant that others would need to step up. With Ned Hole, Jacob O'Sullivan and Matt Brewster all spending the winter in the UK, developing their skills by learning their games in foreign conditions, things were looking up.

We didn't exactly start the season on fire though. With a Duckworth-Lewis loss in round 1 and a mid-game wash out in round 2 we were 12 points behind the leaders early doors. However, the next 3 rounds would involve some of the most dominant wins I've been a part of. We were able to defeat Blacktown, Bankstown and Hawkesbury all on Day 1, but fell just short of the outright victory on each occasion. I truly believe these

close calls for outright provided the catalyst for the resilience and hard-nosed approach we displayed in the back half of the season. Dominant wins over defending champs Mosman, Easts and Penrith would see us go into the Christmas break in 2<sup>nd</sup> position.

The second half of the season was where the Premiership was truly won. After a disappointing loss to Parramatta in round 11, we faced some challenging moments in matches against Sydney and UNSW. On both occasions we started the match by losing most of the top order in quick succession, to leave the team at 5/20 and 4/10 respectively. Both times we were able to fight back and put big totals on the board with standout performances from Ben Bryant (150no), Tom Kaye (84no) and Brynn Mendel (87no). Each of those innings were match winning and helped the team to push to the top of the ladder after 15 rounds of competition.

Finishing in top spot was an outstanding achievement, but we would be forgiven for thinking we were a little hard done by when we had to play a 6<sup>th</sup> place St George team in the Qualifying final. They were boasting 6 or 7 players who had spent most of the season in First grade, due to the availability of their representative players. When we turned up to a wet wicket at Pratten Park and got sent in, things were looking challenging. Again, the mental toughness was shown when after a great start getting to 0/50 in quick time, we lost 4 for 1 in 10 minutes. The next 5 hours is probably the proudest I've been of any performance in my 7 seasons at Manly. The First grade quality St George attack threw everything they had at us and despite their best efforts the boys dug in and showed the toughness we've come to expect of our experienced batsmen. We were finally dismissed after 136 overs for 309, just before lunch on day 2. Elliott Herd, playing in his first 2nd grade game in a few seasons and having scored only 4 runs all year, played one of the great knocks at number 9, scoring 89 chanceless runs. In reply, St George could only manage 86, showing just how difficult the deck was to score on. Josh Seward was the chief destroyer, claiming 6 wickets in 7 overs.





Onwards to the Semi final we went, where we faced a determined Gordon outfit who turned up ready to play, despite their heavy loss in week 1 of the finals. We again got sent in and faced a more challenging deck and much slower outfield than you would expect at Allan Border Oval. Things were going along steadily when we again lost 4 wickets in quick succession. A fighting 75no from club legend Cameron Merchant and a determined 38 at number 10 from Josh Seward helped us to a competitive total of 206. Day 2 proved to be a nail biter as the Gordon innings ebbed and flowed on what was a much flatter wicket than Day 1. The bowling attack stuck together however and showed their experience to dismiss Gordon for 171.

A 3 Day Grand Final is a unique experience for a 2nd grade cricketer. For most of us, it is the only chance we will have to experience long format cricket. The most challenging aspect for those that had been there before is the mental and emotional turmoil you go through during the 3 days. Things can change in an instant and that again was the case this time around. We lost the toss and were asked to bowl on the flattest wicket we have seen at Manly for some time. All 3 of our seamers were sore after bowling big overs the Sunday before and only having a 5-day turnaround. The conditions could not have been better for the experienced ND's line-up to post a big total. With Kaye and Jamieson not having the conditions to do what they had done for most of the season the team would need something special and for the third week in a row that would come from Josh Seward. The next 4 hours would see one of the great Grand Final performances from the young tearaway. 23 overs, 10 maidens, 7 for 36! 5 of those were bowled or LBW in what was a match winning performance. To take one 5 wicket haul in a finals series is special but to do it 3 weeks in a row is unheard of.

We left the field feeling happy with ourselves and extremely confident of a big first innings lead. At 0/25 and nearing the end of play on Day 1 things were going along smoothly. Next minute we lose 3 for 1 and finish the day with two nightwatchmen at the crease. Albeit two very accomplished batsmen in Kaye and Dhillon.

Day 2 saw very different overhead conditions and after a short first session and a long rain delay, we were still 3 down with 50-odd on the board and things were looking positive. It's now late in the afternoon with light fading and the umpires inform us that we will have 20 overs to finish the day. Bang! Within 20 minutes we have lost 4 for 10 and are reeling at 7/70 and still had 8 overs to bat that evening.

Day 3 brings the earliest arrival in grade cricket history with the daylight savings change and an hour early start for lost overs, we arrive at the ground for what was supposed to be a 7:30am start. Monsoonal like rain puts a stop to that and we sit around nervously for the next 5 hours knowing if it stops raining, we will play some cricket. O'Sullivan and Jamieson are told the game will restart at 1pm with the home side needing 43 runs to win on first innings. The rest as they say is history, we would take 14 overs to score the runs with Brynn Mendel hitting the final boundary as the heavy rain returned with the staunch Jacob O'Sullivan remaining not out at the other end in his most impressive innings of the season. A Premiership for the Manly boys with resilience absolutely personified!

I can't thank the entire club enough for the amazing level of support we receive on a weekly basis. To Andrew Fraser and the Board thank you for all you do to help make this amazing club what it is today. I've said publicly many times, that we are very privileged to play for such an amazingly run club and the playing group truly appreciate all that you do.

To Roy Vumbaca and his coaching staff, thank you for your tireless efforts and support. Roy, you have shown extraordinary dedication to your role over the last two seasons and the success of the club this year is testament to the amount of work you've done to help us better ourselves, both as players and human beings. Thanks as always to our huge army of volunteers, who are the backbone of the club. Personally, a massive shout out to our long-time scorer and the 52<sup>nd</sup> Life Member of MWDCC Gordon Currie for his dedication and support.

To the world's greatest manager Will Harding, thanks for your amazing match day support and for always saying yes to the endless requests from our over precious batsmen. The team and I truly appreciate all you do for us and we feel very blessed to have you. Thanks also to Mark Bryant and Jono Seward who both supported the team this year.

To Chairman of Selectors Michael Visser, thank you for your calmness and clarity around selections, most weeks as late as Friday night. You did a sensational job in your first season in the role, and we hope to see you go around again next year.

**Ned Hole**. Another consistent season from everyone's favourite teammate. Neddy will do whatever job is asked of him and that is what his teammates love most.





While his numbers weren't prolific, he made some crucial runs in big moments. A well-deserved First grade debut in round 8 against Penrith. One of the best Gully fieldsmen I've seen, Ned took some absolute hangers this season. I look forward to continuing to watch his progress over the next few seasons.

Lachlan Coyte. A real breakout season for the hard-hitting batsman from Orange. Coytey played all but one game in 2's this season and like Ned batted in a number of different positions. Never afraid to take the game to the opposition, what we love most about Lachy is his aggressive approach to batting. His 90 in the opening round against a quality Gordon attack was a real highlight. Off to the UK for the winter, I'm sure Coytey will come back a more complete player and look to push for a First grade debut.

Ben Bryant. Having Benny play most of the season in 2nd grade was a huge bonus for our team. Our most consistent batsman and leading run scorer played some extremely important knocks under pressure. Benny proved to be a great leader in the field and was a constant support for me as captain. He has a wonderful tactical knowledge of the game. I'm sure Ben will be wanting to return to the top-grade next year and build on his strong performances in 2's. Great season Benny!

Cameron Merchant. Limited games from Nappa this season, but proved to be a huge asset at the back end of the year with his presence and leadership. I'm so happy that Cameron got to taste success again at a club he has given 20 years of service to. Joins Ahillen Beadle in having the honour of winning both 1st and 2nd Grade competitions for Manly. Nappa's knock in the Semi final was huge and without it we would not have been playing the following week. Dream, if this is the end, I want to congratulate you on a fine career mate and wish you nothing but success and happiness in retirement.

Jacob O'Sullivan. After being our most consistent performer with the bat for the last few seasons, Sul didn't have the year he desired numbers wise, but remained upbeat and positive. Another player that always puts the team first, I'm sure he will get back to his best next season after enjoying a well-deserved break from cricket after 3 seasons on the bounce. Jacob's Grand final innings under enormous amounts of pressure was truly special and a great way to top off a most challenging season personally.

Isaiah Vumbaca. Like Sul, Vum didn't have his strongest season with the bat personally but was again victim of going up and down from 1's with extremely different roles. Played a couple of nice innings on his way to half centuries against Blacktown and Sydney Uni. Isaiah is a fine leader in his own right and again proved to be a great 2IC for me. Probably the greatest Grand final number 11 in history, I have no doubt Vum will be back to his best next season dominating with both bat and ball.

Brynn Mendel. In his first full season back to cricket Brynn started the year on fire in 3rd grade with back-to-back tons. While he wasn't able to dominate 2's in the same manner his numbers were still strong and he will only get better over the next few seasons. Played some crucial innings especially his 87\* against UNSW to get us out of a tricky position. A well-deserved First grade debut in round 8. Having not done any keeping in 4 years, Brynn did a terrific job for the team in that role as well this season. Another player who is off to the UK this winter. I'm sure he will only go from strength to strength after the experience.

**Tom Kaye**. An amazing season from TK. Led from the front all year, opening the bowling. 36 wickets @ 15, which included several match winning performances. Tommy has a knack of taking big wickets, which he did on many an occasion this season. Getting back to his best with the bat and will look to push back up the order next season, I'm sure. Fine season Tommy!

Josh Seward. As dominant a season as you'll see in 2nd grade from Josh. 38 wickets @ 10 is truly remarkable. 3 five wicket hauls in finals including 7/36 in one of the great Grand final spells. Played some important innings towards the back end of the season too, showing just how much potential he has to be a quality First grade all-rounder. I'm sure he's played his last game in 2's, best wishes for a long and rewarding career Joshy.

**Roop Dhillon**. In his first season in 2nd grade Roop did a great job with limited opportunities with both bat and ball. Fully deserved his spot after an outstanding season in 3's last year. It's a hard craft leg spin bowling but Roop has already shown just how much potential he has. At only 17 years of age, I'm sure he is a future First grade all-rounder.

**Jordan Daly**. Jordy was again forced to play several different roles with the bat this season. Did a great job with limited chances to go big with the bat with the side chasing outright victories early in the season. Like a few





others was stiff to miss out on a finals spot but led from the front in 3's like he has done for some time. I'm sure Jordy will look to cement his spot in the top 4 next season.

Michael Counsell. Mick performed well with every opportunity he had in 2's this season. As has been said before, Mick would be playing 2nd grade at most other clubs and would have not let anyone down if he got his chance in the finals series. Consistent performances in 3's always sees Mick knocking down the door for his opportunity.

Josh Wigney. Wigs played the first half of the season in 2nd grade and performed his usual consistent role at 1st or 2nd change. One of the unluckiest bowlers I've played with, again he had 7 or 8 catches put down off his bowling. Like Mick, was very stiff not to have played in another Premiership team but performed extremely well for 3's as all great clubmen like Wigs do.

**Sam Hole**. Sammy forced his way into the side through his sheer amount of runs in 3's. Played just the 4 games but didn't look out of place at all, especially on debut against the defending champs Mosman when he made it look easy. Fine season leading from the front for 3's Sammy.

**Elliott Herd**. Just the two finals matches for Herdy but how could we forget his match winning innings in the Qualifying final. Cruelly didn't qualify for the GF when 1's were knocked out.

**Zach Trewartha**. Limited opportunities for Zachy T in 2's this season but didn't let anyone down when given the chance. A classy half century in the opening round against a strong Gordon attack was a real highlight. Another bloke who loves to compete and is highly respected by all his teammates.

Thanks also to Matt Brewster, Lachlan Trewartha, Lachlan Kerr, Lachlan Charles, Andrew Hicks, Andrew Boulton and Neal Prowse who all played matches in Second grade this season.

Finally, a huge congratulations to the entire Club on winning the prestigious Club Championship. To Jay, Sammy, Rochy and Waddo congratulations on fine seasons. To play in 4 Grand Finals and have First grade go so close after a super season is truly amazing. A special mention to Rochy and the 4's lads to for going back-to-back for the first time in the Club's history.

Andrew Jamieson 2nd Grade Captain 2022/23







# **2nd Grade Batting Statistics**

Position	Name	Matches	Inn	N/O	100s	<b>50</b> s	HS	Runs	Avg	Ct/St
1	Ben Bryant	13	12	2	1	2	150*	384	38.40	5
2	Lachlan Coyte	17	13	0	0	2	90	353	27.15	4
3	Edmund Hole	14	13	1	0	2	61	345	28.75	5
4	Brynn Mendel	14	14	3	0	1	87*	300	27.27	28/1
5	Thomas Kaye	17	15	6	0	1	84*	257	28.56	2
6	Isaiah Vumbaca	13	11	0	0	2	55	241	21.91	3
7	Andrew Jamieson	17	13	3	0	0	42	214	21.40	3
8	Jordan Daly	12	11	3	0	1	84*	214	26.75	8
9	Cameron Merchant	8	7	1	0	1	75*	189	31.50	9
10	Matt Brewster	3	3	1	1	0	157	188	94.00	7
11	Jacob O'Sullivan	11	11	1	0	0	42	186	18.60	2
12	Zach Trewartha	5	4	0	0	1	57	123	30.75	2
13	Samuel Hole	4	4	0	0	1	62	118	29.50	0
14	Josh Seward	10	7	2	0	0	41	114	22.80	1
15	Elliott Herd	3	2	0	0	1	89	99	49.50	0
16	Roop Dhillon	14	8	2	0	0	33*	59	9.83	5
17	Andrew Hicks	2	1	0	0	0	12	12	12.00	0
18	Joshua Wigney	10	3	2	0	0	8*	11	11.00	3
19	Andrew Boulton	4	2	0	0	0	10	10	5.00	0
20	Michael Counsell	5	3	3	0	0	4*	4	N/A	1
21	Neal Prowse	2	1	0	0	0	3	3	3.00	1
22	Lachlan Trewartha	2	1	1	0	0	0*	0	N/A	0









# **2nd Grade Bowling Statistics**

Position	Name	Matches	Overs	Mdns	Runs	Wkts	Avg	5W	ВВ
1	Andrew Jamieson	17	216.2	67	601	41	14.66	3	7 for 30
2	Josh Seward	10	159	44	395	38	10.39	5	7 for 36
3	Thomas Kaye	17	269.1	87	567	36	15.75	1	6 for 32
4	Roop Dhillon	14	106.2	24	346	18	19.22	0	4 for 16
5	Joshua Wigney	10	90.5	17	316	14	22.57	0	3 for 15
6	Michael Counsell	5	42.5	8	150	7	21.43	0	2 for 43
7	Isaiah Vumbaca	13	61.5	7	217	5	43.40	0	4 for 52
8	Andrew Boulton	4	10	2	23	2	11.50	0	2 for 23
9	Elliott Herd	3	23	5	53	2	26.50	0	1 for 24
10	Lachlan Kerr	1	3	0	20	1	20.00	0	1 for 20
11	Samuel Hole	4	7	1	24	1	24.00	0	1 for 24
12	Neal Prowse	2	18	4	51	1	51.00	0	1 for 21
13	Lachlan Trewartha	2	27	2	88	0	N/A	0	0 for 31
14	Jacob O'Sullivan	11	9	0	57	0	N/A	0	0 for 14
15	Andrew Hicks	2	6	4	12	0	N/A	0	0 for 12







#### **3rd Grade Report**

Position	Team	Р	wo	W1	D	L1	LO	Wkts Lost	Runs For	Wkts Taken	Runs Agst	Points
3 <sup>rd</sup>	Manly-Warringah	15	1	9	1	4	0	109	2869	144	2128	68

"Don't cry because it's over; smile because it happened"

The 'main' grade put together its strongest season since the 2014/15 Premiership – a 3<sup>rd</sup> place regular season finish (3 points from Minor premiers), undefeated finals run and heartbreaking wash-out to end what was a phenomenal year. Unfortunately, the weather Gods at Old Kings Oval stood between us and a chance at Premiership glory, however Parramatta must be congratulated on a fantastic season that saw them finish higher on the table and take the Mitchell Cup.

A massive thank you must firstly go to the army of volunteers who contributed to the Club's success this year, from Will Gustafson each weekend to Sam Mesite running our net sessions and everyone in between — none of this would be possible without them. A special call-out must go to club coach Roy Vumbaca for leading this playing group with such poise; 5x finalists, 4x Grand finalists, 2x Premierships and a Club Championship is testament to your dedication and leadership.

Beyond the on-field success, this season was characterised by the arrival of a new 3rd grade manager who took to the playing group like few others have. Noah Vumbaca seamlessly slipped into our sides culture, becoming the heartbeat of our dressing room week-in-week-out. Aside from drinks, gloves and warm-ups, Noah gave us (and our captain) a fresh set of eyes that proved invaluable throughout the year. Noah also proved the most nimble of substitute fielders, covering for our ailing troops on a number of occasions and nearly holding onto a few hangers in the Semi final! Thank you for everything this season Noah — it wouldn't have been the same without you.

Third grade's year, as many before it, was characterised by our consistent strength with the ball and at times underachievement with the bat, particularly post-Christmas. Remarkably, only one team scored 200+ against us all season (in a game we still won), with our fast-bowling depth time and time again dragging us to key victories.

The team raced out of the blocks to start the year, with comprehensive wins over Gordon, Blacktown, Bankstown and Hawkesbury punctuated by back-to-back centuries from Brynn Mendel (in his only pair of 3rd grade games all year), a Sam Hole ton and clinical bowling from a number of old-timers including Hicks and Counsell. Heading into Christmas, the side was sitting on top of the table having only lost the one game to Mosman and picking up an additional pair of key ODI wins at Easts and Penrith.

Unfortunately, a couple of disappointing performances with the willow in January meant our season stagnated a tick, before roaring back to life throughout February and March to grab 3<sup>rd</sup> place amongst a hotly contested pack of sides. It's cruel to dissect such a long and arduous season so closely, but if we're honest with ourselves, we know that each of our defeats (bar a lost toss on a soft UNSW wicket – I could write a thousand words on this game alone!), were avoidable and ultimately cost us a Premiership.

We hit the finals series at our absolute peak on reflection, and grafted our way through a Qualifying final against North Sydney. Our score of 163 on a lively wicket was far more imposing than first thought, before our clinical attack went to work and bowled the Bears out for 98. A Semi final against Penrith was next, where our bowlers again did the job and restricted the opposition to 120, before a Sam Hole century and Jordan Daly masterclass put the game beyond reach. That took us to an eagerly anticipated Grand final, where sadly those dropped games here and there ultimately meant the trophy was not ours to keep, despite going undefeated over the finals campaign (like our Parramatta counterparts, mind you).

As always, what sets 3rd grade apart is the comradery and friendship that permeates right through the side. While not walking away with a trophy, to have new faces like Noah Vumbaca and Matt Sunshine so seamlessly slip into this team's culture means more than anything, and is a testament to the environment that this club continues to foster. The highlights of my





season looking back weren't the runs or wins, it was always the times we shared, whether it be in the dressing room, at the pub or anywhere in-between — that's ultimately why we play this silly game! Cheers to more good times, and hopefully one more win next season!

Andrew Boulton. Winning the batting and bowling award in the same grade is a remarkable achievement for any player in any grade, let alone a 16-year-old in 3's. Boults had a phenomenal season for us, racking up 341 runs at 37.9 and 22 wickets at the miniscule average of 9.1. Throw in a 2nd grade debut and selection in the U17 NSW side, it really was a standout year despite injury cruelling him from participating in the Semi and Grand final. I have no doubt Andrew will feature heavily in our top grade in the next year or two.

Sam Webber. A phenomenal cricketer, leader, clubman and teammate, Schwebs stepped in to captain the side with aplomb throughout the season. After starting the year slowly with the bat, Sam found form at the right time and scored crucial runs throughout the back half of the season, finishing with 326 runs at 25.1. One of the best glovemen this club has ever seen, any side with Sam behind the stumps is stronger for his presence, and I hope he chooses to go around again next year.

Lachlan Charles. Charlesy spent the entire year in the 'main' grade and has become a crucial cog in the top order, owning the #3 position. Lach's year was highlighted with a gritty 85 at a sweaty Bensons Lane. While probably scoring a few less runs than he would've liked, Charlesy looks on the cusp of breaking through in 3's and converting those weekly starts into big scores.

Zach Trewartha. Another season that was characterised by consistent starts which didn't materialise into a big score, Zach often did the hard work building an innings before finding a way to get out. His best knock of the year in 3's was the Grand final, where he made a crucial 39 that would've proved match-winning if the weather had given us a chance. Zach's experience is an asset to have in 3's and he has become a true leader within the playing group.

Ellis Raymond. Another player that couldn't turn starts into big scores, Ellis struggled to get going throughout his second year with us. Crucial knocks early in the year against Blacktown and Easts were the highlight of his season and I have no doubt Ellis will have more success

and learn from his first year of two-day cricket at this level.

Jordan Daly. I don't have the data, but I would confidently guess Jordan is the most accomplished 3rd grader in the recent history of Manly cricket. A man who consistently scores runs for fun in whatever grade he's picked in, Daly spent a large portion of the year in 2nd grade before graciously joining us to lead our finals charge. A great leader and fielder, Jordan is one of my favourites on a team sheet and I truly believe he wouldn't be out of place in a First grade side if given the opportunity.

Jake Hutchings. It's hard to believe Hutcho is only 16, but the man is fast becoming one of the most exciting young cricketers in the club. With a quiet demeanour and humble manner, Jake began the year in 4th grade, scoring enough runs to win their batting award before stepping up into 3rd grade and featuring throughout our finals campaign. More than just a batsman, Jake bowls fantastic seamers as well and has all the talent to be a top grade cricketer for Manly in the future.

Matt Sunshine. A breakout year from our Central Coast import. Mr Sunshine took to 3rd grade like a duck to water, taking wickets and scoring runs consistently throughout the season to become a crucial cog in our side. 32 wickets at 14.4 says it all with the ball, however Matt's value also comes from his hard-hitting batting and athletic fielding. I can't wait to see Matt continue developing over the coming years, he's got all the tools to push into our top grades.

Josh Wigney. Wigs featured in 3rd grade this season more than he probably has in 4-5 years, after being a mainstay of our 2's side. 17 wickets at 11.2 tell the story; that Josh is a class above this level on his day and can take the game away from top sides. 9 wickets in the Semi final, especially 4 crucial first innings wickets drove this home. 16 runs in a crucial last wicket partnership during the QF also showed his tenacity with the bat, I won't mention the ducks in the SF & GF!

Michael Counsell. Another man who is a level above 3rd grade, Mick dominated each week, ending the year with 28 wickets at 14. I'm not sure there's someone that beats the bat more than Counsell, blessed with pace and bounce that goes unrewarded in 3's. An underappreciated batsman, Mick's statistical improvement is likely a record across the history of grade cricket, vaulting from 3 runs at 0.75 last year to 75 runs at 15 – a 1,900% average return on investment!





Lachlan Trewartha. LT put together another solid year in 3rd grade, finishing with 17 wickets at 17. As in previous years, Lach acts as a superb holding figure throughout ODI and first-class fixtures, building pressure while our seamers go to work at the other end. Consistently taking crucial wickets, LT broke our QF wide open with North Sydney's big wicket and would often be the man to prize out teams' strongest players.

Josh Cooper. Coops only got a handful of opportunities in 3rd grade this season, particularly through the Big Bash period, before returning to 4th grade and winning a Premiership. While not scoring a ton of runs, Josh is continuing to develop into a fine all-round player that can bat throughout the middle order and also bowl handy off-breaks. I'd love for Coops to get more chances at the top of the order and begin putting together big scores.

**Evan Dunnachie.** Another 4th grade Premiership winner, 'Crazy Ev' came in and out of our side, often covering as an additional seamer and lower order stick. While not getting too many chances to shine, Ev is an asset to any side and on his day can win the game with bat or ball. I'd love to see Ev force his way back into 3rd grade next season, I've got no doubt he can succeed at this level.

We also had a few debutants step up from the 4th grade side and debut in 3's for the first time this season including George Cumming, Oscar Lucius, Fraser Noack, Hayden Williams & Keelan Mendel. Each of these men had superb seasons in 4th and 5th grade respectively,

and I'm sure will feature heavily with us in the years to come.

A big thank you must also go to some Manly veterans who stepped in at different points throughout the year to offer their experience. Sam Gainsford and Logan Weston made celebrity appearances in round 1 before respectively departing the Sydney metropolitan region. Neal Prowse was in and out of our side before committing to becoming a full-time vacationer. Andrew Hicks featured a couple of times early in the season, including the spell of the year at a hot Blacktown (6/13 from 10 overs). 4th grade Premiership winner Dom Wheeler stepped up into 3rd grade for a couple of rounds and made a match-defining 87 against eventual champions Parramatta. Finally, Taylor Beatty made the arduous journey to Penrith from the Central Coast to steer us to victory before Christmas. We thank all these gentlemen for their service!

Lastly, I want to say a massive congratulations to our pair of Premiership winning skippers, Dr Rochford and Mr Jamieson. Being sandwiched between these two grades is made easy by the level of quality we have flowing through this club and the leadership these two men provide. With 9 of the 29 3rd grade players this season finishing the year in a Premiership winning side, it's clear how much of our success as a club is shared. Fingers crossed the 'main' grade can add to this in season 2023/24!

Sam Hole 3rd Grade Captain 2022/23







# **3rd Grade Batting Statistics**

Position	Name	Matches	Inn	N/O	100s	<b>50</b> s	HS	Runs	Avg	Ct/St
1	Samuel Hole	14	15	1	2	2	105	500	35.71	6
2	Andrew Boulton	11	12	3	0	4	63	341	37.89	0
3	Sam Webber	16	16	3	0	1	69	326	25.08	29/2
4	Lachlan Charles	16	16	2	0	2	85	311	22.21	8
5	Brynn Mendel	3	2	0	2	0	157	272	136.00	0
6	Ellis Raymond	16	16	1	0	1	59	250	16.67	6
7	Zach Trewartha	13	14	0	0	0	39	215	15.36	4
8	Matthew Sunshine	16	13	2	0	1	54*	189	17.18	5
9	Jake Hutchings	7	8	2	0	1	64	155	25.83	1
10	Jordan Daly	5	4	1	0	2	67	146	48.67	2
11	Dominic Wheeler	2	2	0	0	1	87	87	43.50	1
12	Keelan Mendel	5	5	0	0	0	30	85	17.00	1
13	Michael Counsell	12	8	3	0	0	28*	75	15.00	0
14	Lachlan Kerr	6	5	0	0	0	28	66	13.20	1
15	Josh Cooper	8	5	0	0	0	23	59	11.80	1
16	Lachlan Coyte	1	1	0	0	1	51	51	51.00	0
17	Lachlan Trewartha	14	7	3	0	0	12	35	8.75	3
18	Logan Weston	1	1	0	0	0	31	31	31.00	0
19	Roop Dhillon	3	3	2	0	0	18	31	31.00	0
20	Taylor Beatty	1	1	0	0	0	26	26	26.00	0
21	Fraser Noack	4	4	2	0	0	12	25	12.50	1
22	Joshua Wigney	7	6	0	0	0	16	24	4.00	1
23	Neal Prowse	4	4	2	0	0	10	22	11.00	1
24	Oscar Lucius	2	1	1	0	0	12	12*	N/A	0
25	Hayden Williams	4	2	1	0	0	1	1*	1.00	0







# **3rd Grade Bowling Statistics**

Position	Name	Matches	Overs	Mdns	Runs	Wkts	Avg	5 WI	ВВ
1	Matthew Sunshine	16	147.2	26	462	32	14.44	1	5 for 27
2	Michael Counsell	12	143.4	40	392	28	14.00	1	5 for 26
3	Andrew Boulton	11	94.5	29	201	22	9.14	0	4 for 15
4	Joshua Wigney	7	63.5	13	191	17	11.24	1	5 for 71
5	Lachlan Trewartha	14	106.3	32	289	17	17.00	0	3 for 20
6	Hayden Williams	4	32	4	117	11	10.64	0	4 for 43
7	Roop Dhillon	3	32.4	7	84	10	8.40	1	5 for 54
8	Andrew Hicks	3	37	14	75	9	8.33	1	6 for 13
9	Neal Prowse	4	33.2	6	104	8	13.00	0	4 for 42
10	Lachlan Kerr	6	34	7	130	8	16.25	0	2 for 3
11	Fraser Noack	4	22	1	63	4	15.75	0	3 for 29
12	Evan Dunnachie	6	29	2	119	3	39.67	0	1 for 23
13	Sam Gainsford	1	6	0	23	1	23.00	0	1 for 23
14	George Cumming	3	12	3	36	1	36.00	0	1 for 14
15	Ellis Raymond	16	7	0	23	0	N/A	0	0 for 23
16	Samuel Hole	14	9	1	37	0	N/A	0	0 for 2
17	Jake Hutchings	7	4	1	12	0	N/A	0	0 for 12
18	Taylor Beatty	1	7	3	25	0	N/A	0	0 for 25
19	Josh Cooper	8	2	0	11	0	N/A	0	0 for 11









#### 4th Grade Report

Position	Team	Р	wo	W1	D	L1	LO	Wkts Lost	Runs For	Wkts Taken	Runs Agst	Points
1 <sup>st</sup>	Manly-Warringah	15	2	9	2	2	0	85	2604	153	2385	76

Season 2022/23 will long be remembered as one of the most unforgettable seasons in the history of our great Club. To win a Club Championship so convincingly is a testament to not only the incredible team performances of all grades, but also to the hard work and commitment of all the players, coaches, Board and volunteers that make this club so special. Congratulations to the captains for leading your respective teams superbly throughout the season, to have all 5 grades reach the Semi finals, and 4 in the Grand finals was absolutely phenomenal. Particularly to Jamo, a huge congratulations on what you and your 2's group achieved this season.

Onto the 4's boys. To be the first team in the Club's 145 year history to win back-to-back Premierships is an extraordinary achievement, and is testament to the skill, work ethic, dedication and team-first mentality of every player that represented the 4th grade side this season. With several top grade players tied to rep commitments, combined with the inevitability of injury and unavailability, change was regular week to week. It would be easy in these situations to use this as an excuse, however, it ultimately galvanised the group, with different players stepping up and making strong contributions to the team's success. Moreover, the never-say-die attitude of this group was a cornerstone of our success, regularly finding ourselves in situations behind the eight ball, but always seeming to find a way to collectively fight back. Simply put, this team refused to lose. The way this team fought to the very end of every game with an unwavering commitment to the team-based approach was testament to the character amongst the group, and more often than not, resulted in victory.

Andrew Rochford once again stepped up to lead the team, alongside the leadership and experience of Dom Wheeler and Adam Parkinson, and with the majority of the group retained from last season, there was a strong belief amongst the boys regarding our prospects.

As was the case for much of 2021/22, rain across the opening rounds meant no play was possible until Round 3 vs Blacktown, where we kick-started our season with

a massive outright win. Excellent team performances against Bankstown and Hawkesbury followed, resulting in first innings victories, before our second outright win of the season, this time over local rivals Mosman. Our first one-day fixture saw us victorious in a tight tussle with Easts, making it 5 wins from 5. Unfortunately, we were nowhere near our best against Penrith, our first loss of 2022/23, before more rain washed out a clash with St George. Back on the winners list with a solid win over Sutherland, we then faced Parramatta in the GF rematch from last season, maintaining bragging rights with a fantastic victory. A record-breaking Round 12 saw us register a huge win against Sydney, before a memorable run chase at ND's had us sitting pretty at the top of the table. Returning home against UNSW, a gutsy fightback with the ball wasn't enough as we fell just short losing by one wicket. Concluding the regular season with a big win over Sydney Uni, we finished 12 points clear in 1<sup>st</sup> place to book a home Qualifying final.

The finals series that followed reflected not just the talent, but more so the character of this group, as we fought ourselves out of difficult positions to win the game. Batting first in the QF vs Sydney, a gutsy innings from Hutchings combined with the lower-order fight of Dunnachie, Kerr and Rochford saw us post a competitive total, before the entire group refused to give up in the field, resulting in a thrilling 2 run victory. In trouble again batting first in the SF against UTS, Nick Rigg stood tall in the top order, but it was once more the tail that stepped up, Kerr, Cumming, Rochford and Lachie Trewartha leading us to an excellent total, before all bowlers chipped in to secure a place in the GF vs Parramatta. Winning the toss and batting, we were bowled out for 168 on the back of crucial runs to Mendel and Dunnachie, and with Parramatta 2/37 in reply, the game was right in the balance. Unfortunately, rain spoiled what would have been a great finish, but as the higher placed team, the Manly boys were deservedly crowned Premiers. Cue the celebrations!

Head coach Roy Vumbaca deserves all the praise in the world for his monumental contribution to the success of the club this season. Roy, to achieve what you achieved in just your second season in the Head coach





role, is a testament to your tireless efforts week in week out, whether that be running training sessions, game day warm-ups, or working behind the scenes to ensure all bases are covered for the playing group. The culture that makes this club so special is a credit to the standards and values you drive consistently, while your own knowledge that is built on the back of your coaching experience is of such value to every single player.

Dave Gainsford has done an immense amount of work for the club over several years, particularly behind the scenes in organising everything for the playing group, coaching and support staff, to ensure things are running smoothly. Thank you Gainsy for your efforts both behind the scenes and on game day, the passion and commitment you demonstrate on a weekly basis for this club is incredible, and it was so special to see this recognised with your Clubman of the Year award. More importantly, thank you for the support, advice and laughter you provide to all the players, coaches and volunteers, it means the world.

To all of Roy's coaching and support staff, thank you for your hard work and dedication week in and week out, to ensure the playing group are well-prepared and confident to perform at their best. The wisdom and support you provide the players is first class, and your efforts are hugely appreciated. Special shout out to David "Loz" Gardiner and Billy McLerie for your assistance with warm-ups throughout the season, your commitment to the club is incredible. Thank you also to Billy, Duncan Kerr and Mark Cooper who looked after the scoring over Grand Final weekend.

Thank you to Chairman of Selectors, Michael Visser, for your efforts this season, it is never an easy task finalising teams each week with the inevitability of injury, unavailability and representative duties amongst the playing group, but the way you managed things was brilliant. Finally, thank you to the Board, your hard work behind the scenes over several years is a huge contributing factor to not only this season's success, but the overall functioning of the club too.

Now to the players. With changes on a weekly basis, 33 players represented the 4th grade side this season, different players stepping up when opportunities presented themselves, ultimately playing a significant role in the success of the final squad at the business end of the season.

Dom Wheeler. What a season for one of the greatest clubmen you'll ever see. 2<sup>nd</sup> in the leading run scorers across the entire competition, Dom's stability at the top of the order was a cornerstone of the team's overall success. 104\* against Mosman stands out, along with 68 vs Easts and 69 vs UNSW on difficult pitches to really show his patience and class. Battled illness all through the finals series but his work behind the stumps was simply sensational, 5 catches and an unforgettable match winning run out in the QF vs Sydney.

Keelan Mendel. On the back of consecutive 5th grade hundreds early on, Keelan became a key member at the top of the order in 4's for most of the remainder of the season. An unbelievable 92\* against Easts in tricky conditions proved his abundance of talent with the bat, along with other important innings throughout the season. Also a very handy medium pacer, Keelan had limited opportunities with the ball, but is always reliable. Big things ahead in coming seasons.

Oscar Lucius. The heartbeat of this 4th grade side for a number of years now, the energy and laughter Lush brings to the group is unmatched. While he didn't produce the output of runs he hoped for in 4's, Lush is a very patient, elegant, technically correct opening batter, and this talent was on show with gutsy runs in the 5's QF, ultimately earning a spot back in the 4's side for the final. Also an excellent wicket-keeper, Lush took the gloves for the first half of the season, before finding a home in the slips cordon during the finals.

Nick Rigg. Our resident Pom from abroad, Riggsy played a huge role for us, featuring in a number of matches whilst juggling a full-time medical career. A classy left-handed batter, he provided great stability to our middle order with three half centuries across the games he played. Innings of 63 vs Hawkesbury and 79 vs Mosman gave us the first glimpse of his skills, but it was a gamechanging 64 against ND's in a pressure situation that was most pivotal. Provides great energy and agility in the field too, hopefully Riggsy's back again for 2023/24.

Josh Cooper. Another Manly junior, Coops is a talented young all-rounder, his batting the focal point of his game, on show at various stages this season. Understands his game very well, with his ability to bat for long periods of time built upon his patience and clever thinking at the crease. A maiden 100 for the club against Bankstown was the clear highlight, a testament to his hard work and commitment to his game. Bowls handy off-spin too, changing his pace cleverly, and is strong in the field.





Jayden Kennedy. Joining the club at the midpoint of the season, Jayden added crucial experience to the middle order. A natural clean striker of the ball across all parts of the ground, Jayden's positive approach means the game is always moving forward. On Manly debut vs Sutherland, a crucial contribution of 40 immediately highlighted his value to the team, while a solid start in the QF vs Sydney was important in stemming the flow of wickets and consolidating our first innings. Also a gun slips fielder, made 1st slip his own this season.

George Cumming. In his first full season for the Tahs, George played a massive role for the group, first with the ball and later with the bat. Bowls consistent left-arm orthodox spinners, his clever, subtle changes of pace a key feature of his skillset. Took 27 wickets @ 13.5 in a strong season, 5/28 against Sutherland the highlight leading us to a big win away. George's batting also proved pivotal late in the season, 57 vs Sydney in a record 10<sup>th</sup> wicket partnership to save our innings, along with an elegant 44 in the SF, a testament to the work he puts in at training.

Adam Parkinson. With a wealth of cricket experience at Manly, Parko was back on board for the full season, his leadership of immeasurable value to a young squad. Spent some time both in the top and middle order, a quick-fire cameo vs ND's helping us get off to a positive start in our run chase, while he scored a fighting 34\* to try to keep us in the game vs Penrith. With the ball, Parko's crafty leg-spinners were again crucial, 3fa vs Parramatta in Round 11 turning the game back in our favour, while his 2fa vs Easts also helped guide us home in a tight contest.

**Evan Dunnachie**. Ev's all-round talent was on show again throughout 2022/23, his skills with both bat and ball a big reason for the team's success. With the ability to swing the new ball, Ev took regular early wickets to get us on the front foot, 3fa's against both Blacktown and Sutherland and big wickets early in all three finals matches helping the team into strong positions. His clean ball striking and aggressive intent with the bat saw him score some crucial runs, 49 vs UNSW a standout, but arguably no more important innings than his 37\* in the Grand final.

**Lachlan Kerr**. Mr April. Kerry's performances in the finals series capped off an excellent all-round season. Took 22 wickets in 7 innings for 4's, 3/38 off 22 in the QF and 3/37 off 20 in the SF showcasing his aptitude for performing under both pressure and fatigue, a testament to his exceptional work ethic and talent. He

just kept charging in, giving his absolute all. A very talented lower order batter too, 41 vs ND's was huge in the context of that run chase, but his 58 in the SF was most vital to lead us out of a tricky situation. Also a genuine gun in the field in all areas, what a player.

Andrew Rochford. The skipper. To be the captain of the first team in the Club's history to win back-to-back Premierships is a phenomenal achievement. Rochy's natural skill with the ball was again displayed on various occasions, 5/42 against Mosman a clear highlight, along with 4fa vs Hawkesbury and important wicket-taking spells in the SF and GF. Like the rest of our lower order, Rochy's batting also proved significant to the team's success, 45 in the QF helping us post a competitive first innings total, as well as a late match-winning knock against ND's.

Jake Hutchings. On the back of consistent all-round performances, Hutcho cemented his spot in the 4's side this season, scoring 342 runs @ 48.9. This is testament to Hutcho's patience and match awareness with the bat, 126\* vs Bankstown his maiden hundred for Manly, before a gritty 147 ball innings of 54 in the QF was key to steadying our innings after a shaky start. Also a very good medium pacer, injury prevented him from bowling for much of the season, but his spell in the QF was superb, while he also proved significant in the field with numerous big plays.

Hayden Williams. After an injury-stricken 2021/22, Haydos kick-started the 4's season in scintillating form with the ball. A maiden Manly 5fa vs Blacktown gave us the first glimpse of his intimidating pace and ability to move the ball both ways. Hayden backed this up with classy 4fa's against Bankstown, Mosman and Easts to further highlight his talent. Also lightning quick in the field and an underrated lower order batter, Hayden was unlucky to miss out on finals for 4's, but his performances in the round games were instrumental to the team's ultimate success.

Fraser Noack. Joining the club this season, Fraser's swing bowling brought regular success, bowling well without much luck in the early rounds before hitting his straps with 3/10 vs Mosman. But his match-winning 4fa vs Parramatta in Round 11 stands out, as he took 3 late wickets to turn the game in our favour. Works incredibly hard on his batting too, rewarded with 58\* vs Sydney in a match-defining partnership, and has an excellent pair of hands in the field (just ask him). Another player unlucky to miss out on the SF and GF sides, but was a crucial reason for the team's success.





Ollie Melville. One of the great team men, Melv's all-round skills are a testament to the consistency of his commitment to training and giving nothing but 100% on the field. With the bat, Melv's composure at the crease and ability to manipulate the field is a focal point of his game, innings of 42 vs Bankstown and 22\* vs Parramatta key to the team's success in those matches. Bowled well with little reward in several games, his medium pacers providing a crucial extra option with the ball, and also very good in the field, Melv was a big part of this squad.

Massive thanks must also go to the following players who featured in 4th grade during the season: Will Akhurst, Lachlan Barnsley, Ethan Buchanan, Nick Cohen, Joshua Coyte, Matthew Cranney, Reiley Dunlop, Raja Ganeshraj, Chris Halloran, Beau Kelley, Preston Lee, Matt Munro, Jack Pickering, Jack Ritchie, Lachlan Trewartha, Michael Visser, James Waddington and Jarrod Walter.

A team that believed in the process but most importantly believed in one another. A team that stuck together and avoided panic in tough moments. A team that refused to lose. What an unforgettable season for this team and the Club. To everyone that made it possible, thank you. This 4's group looks forward with great belief heading into next season, we can't wait to see what 2023/24 has in store.

Will Gustafson 4th Grade Manager 2022/23 This cricket season has been truly remarkable, as we proudly celebrate our back-to-back Fourth grade Premierships. From the outset, the team was driven by a shared determination to play fiercely competitive cricket for one another. We faced formidable opponents and overcame countless challenges, but the group's unwavering determination, unity and lack of panic, propelled us to achieve our goals.

Each member of the team played a vital role in our success. Our batsmen displayed skill and resilience, while our bowlers delivered precision and power at the exact moments they were needed. It was our collective teamwork, camaraderie, and support for each other that carried on from the season before and ultimately set us apart.

As we reflect on this season, I'd like to personally express my gratitude to all the coaches, volunteers, groundsmen, committee members, partners, wives, families, club captains and other players that were all important contributors to our success. And also to the wonderful Will Gustafson, who once again selflessly volunteered to manage the Fourth grade team and capture our journey through his insightful words in this report. We cherish the memories created, learn from the times we stumbled, and look forward to future seasons with confidence, knowing that the players from this year's Fourth grade team possess the skills and strength to do whatever they set their minds to.

Andrew Rochford 4th Grade Captain 2022/23







# **4th Grade Batting Statistics**

Position	Name	Matches	Inn	N/O	100s	<b>50</b> s	HS	Runs	Avg	Ct/St
1	Dominic Wheeler	16	16	4	1	3	104*	428	35.67	26/1
2	Jake Hutchings	11	9	2	1	1	126*	342	48.86	1
3	Nick Rigg	7	7	0	0	3	79	304	43.43	4/1
4	Keelan Mendel	9	8	2	0	1	92*	256	42.67	2
5	Josh Cooper	9	8	1	1	0	100	210	30.00	3
6	Evan Dunnachie	10	10	2	0	0	49	182	22.75	6
7	George Cumming	15	10	4	0	1	57	152	25.33	4
8	Adam Parkinson	14	12	2	0	0	34*	142	14.20	2
9	Lachlan Kerr	8	7	0	0	1	58	140	20.00	4
10	Andrew Rochford	16	10	2	0	0	45	114	14.25	6
11	Jayden Kennedy	8	6	0	0	0	40	104	17.33	2
12	Jack Ritchie	3	2	0	0	1	55	100	50.00	0
13	Oscar Lucius	10	9	1	0	0	37	96	12.00	4
14	Fraser Noack	13	5	2	0	1	58*	94	31.33	10
15	Oliver Melville	10	5	1	0	0	42	82	20.50	3
16	Matt Cranney	1	1	0	0	1	71	71	71.00	0
17	Preston Lee	1	1	1	0	0	49*	49	N/A	0
18	Joshua Coyte	1	1	0	0	0	41	41	41.00	0
19	Reiley Dunlop	7	6	1	0	0	15	35	7.00	2
20	William Akhurst	1	1	1	0	0	21*	21	N/A	0
21	Lachlan Barnsley	1	1	0	0	0	19	19	19.00	1
22	Lachlan Trewartha	3	1	1	0	0	17*	17	N/A	0
23	James Waddington	8	2	1	0	0	8	14	14.00	7
24	Jack Pickering	1	1	0	0	0	13	13	13.00	0
25	Michael Visser	1	1	0	0	0	8	8	8.00	1
26	Hayden Williams	10	2	2	0	0	4*	4	N/A	1
27	Jarrod Walter	1	1	0	0	0	3	3	3.00	0
28	Nick Cohen	1	1	0	0	0	1	1	1.00	0









# **4th Grade Bowling Statistics**

Position	Name	Matches	Overs	Mdns	Runs	Wkts	Avg	5 WI	BB
1	George Cumming	15	121.3	26	363	27	13.44	1	5 for 28
2	Hayden Williams	10	110	22	278	25	11.12	1	5 for 26
3	Lachlan Kerr	8	111.2	39	238	21	11.33	0	4 for 18
4	Andrew Rochford	16	129.1	28	436	20	21.80	1	5 for 42
5	Fraser Noack	13	120.3	36	305	19	16.05	0	4 for 34
6	Evan Dunnachie	10	122	26	305	19	16.05	0	3 for 17
7	Adam Parkinson	14	48.2	8	179	9	19.89	0	3 for 41
8	Jake Hutchings	11	22	10	45	8	5.63	0	2 for 5
9	James Waddington	8	48.3	6	186	8	23.25	0	3 for 17
10	Oliver Melville	10	35	5	183	3	61.00	0	2 for 24
11	Raja Ganeshraj	1	8	0	27	2	13.50	0	2 for 27
12	Lachlan Trewartha	3	23	12	37	2	18.50	0	2 for 36
13	Michael Visser	1	10	2	18	1	18.00	0	1 for 18
14	Lachlan Barnsley	1	1	0	8	0	N/A	0	0 for 8
15	Keelan Mendel	9	10.2	5	23	0	N/A	0	0 for 4
16	Chris Halloran	2	3	0	13	0	N/A	0	0 for 13
17	Matt Munro	1	10	2	36	0	N/A	0	0 for 36
18	Josh Cooper	9	16	9	46	0	N/A	0	0 for 4



GET A FREE REVIEW OF YOUR

# BUSINESS INSURANCE SOLUTIONS

Achieve your business outcomes by ensuring sound risk and insurance placement strategies.

Get exceptional expertise, service and advice coupled with innovative risk solutions.

You've got nothing to lose but your risks

Sound interesting? Email us today at info@acaciainsurance.com.au or give us a call on +61 414 290 446.



Proud sponsors of

Manly Warringah

District Cricket Club





#### **5th Grade Report**

Position	Team	Р	wo	W1	D	L1	LO	Wkts Lost	Runs For	Wkts Taken	Runs Agst	Points
1 <sup>st</sup>	Manly-Warringah	15	3	6	4	2	0	83	2029	150	2211	70

The Fifth grade season started slowly with a couple of washouts and then a roller coaster ride for the next 5 rounds that included 2 outright wins, a loss and a fighting draw. This had us in about 8<sup>th</sup> position after 7 rounds. In round 8, we comfortably chased down 200 plus against Penrith for the loss of only a couple of wickets and from there on we started to find some rhythm and make a charge up the ladder.

It wasn't til after the final round that we just snuck into first place to gain the Minor Premiership. We became very good at chasing totals, even if some of those were quite small. We constantly had teams 5 or 6 for 40, such was the strength of our fast-bowling attack, and it was sometimes hard to find opportunities for our 9 or 10 bowlers each match. Similarly, while chasing small totals, many of our all-rounders often didn't get much time in the middle.

Nevertheless, when the pressure was turned up in the Qualifying and Semi finals it was great to see the discipline and resolve of this young team to bat for over 250 overs and score over 700 runs between them in those two matches. It certainly is a shame we didn't have one more big innings to get us home in the GF but congratulations to Northern District on their win.

Our bowling group has been phenomenal all year, and it didn't matter who I gave the ball to, the talent and consistency was always well above 5th grade standard. Despite only ever having 1 or 2 specialist batters each week, our bowling line up was also very handy with the bat, so we were always able to get the job done.

I thoroughly enjoyed this season and it was great to see the improvement in all players throughout the year. These improvements are obviously due to the big efforts of the players themselves but also thanks to Roy and our fabulous team of coaches, and a massive thanks to the legend Doug McGrath. His contribution and efforts in assisting 5th grade and mentoring these young men has been invaluable. Similarly, Danny le Moy has been a great help at all of our home games.

I would like to congratulate Michael Visser on surviving his first season as Chairman of Selectors. There were so many players unavailable most weeks, and it was not an easy task. Thanks and congrats to Frase, Steve, Gains and the whole Board. The Club's success is largely thanks to your huge efforts behind the scenes.

Our pathway program is the envy of many clubs so thanks to Ross Trewartha, Kev Davies, David Gainsford, Chris Melville and Warren Evans to help maintain the smooth transition of players coming up from Warringah Shires to play 5th grade each week.

The following players enjoyed 5 or more games in 5th grade this season:

Matt Evans. Matt had a great first season in grade cricket and was our leading run scorer. He showed that he is capable of regularly putting together big scores with a wide range of shots. His accurate medium pacers were also a valuable partnership breaker. I would however like to see Matt embrace fielding a bit more as he tended to drift off a bit at times.

James Waddington. James was our leading wicket taker. He always got wickets with the new ball and beat the bat more than I can remember. He also disposed of several batters with his deadly yorker. He made big improvements with his batting technique and played some valuable innings in some tight run chases as well. Only dismissed 4 times in 9 innings so the skipper probably should have batted him higher.

Reiley Dunlop. Reiley didn't have as great a year as last with the bat, but was great with the gloves behind the stumps and is a leader in this team. He captained the two games I missed and led them to an outright and a near outright win. His energy and enthusiasm are the backbone that drove the team forward throughout the season.

**Josh Lawson**. Josh struggled with injury and illness in the first half of the season but worked hard to get back on the pitch and that hard work paid dividends. Some minor adjustments to his action and he started bowling





heat. Too fast for fifth grade. Started to get the ball to move away as well which will be handy up the grades.

Liam Dinan. I think he would have liked to have scored more runs this year. He was quite often the one to get the unplayable delivery early, but he started to find some form in the second half of the season with some red ink innings and a classy 95 in the Semi. His bowling never disappoints, and he was always able to tie up an end and grab a couple of wickets.

**Jack Donnan**. Jack had a solid first season of grade cricket and played some great innings this year and he will continue to improve. In hindsight I would have liked to have given him more overs as his offies do have potential but our fast bowlers didn't leave many scraps.

**Beau Kelley**. Initially selected as an X-factor bowler with an ability to surprise batters and take wickets, but he did also spray the occasional delivery in the first few matches he played. However, his consistency improved dramatically throughout the season. Very handy bat in the late middle order as well and was able to adjust to any role required whether batting for a hundred balls or clearing the fence.

**Preston Lee**. A broken thumb curtailed his season early just as he was starting to find his feet in this grade. Puts a high price on his wicket but also showed signs he can turn the strike over and build bigger scores. Preston also had an ability to take wickets and make breakthroughs by consistently bowling good areas.

Ollie Melville. Ollie had a great pre-season and looked a million dollars at the start of the year but struggled to build that into regular big scores. His 49\* against NDs was a classy innings though. Didn't get much opportunity with the ball but I know continued hard work will reap the rewards next year.

**Chris Halloran.** Chris had a few injuries this season which made it difficult to build any momentum but he did show glimpses of his talent bat and ball. A great asset in any team and his enthusiasm was infectious.

Will Matheson. It was really disappointing for me not to be able to find a spot for Will in the last few games when higher grade players came back, as he was a big part of many of our wins throughout the season. Continued hard work will lead to greater consistency with both bat and ball. It was a shame that we almost always batted second and chased small totals as there weren't many chances to work his way up the order.

Will Skinner. Will came in mid-season and impressed straight away with his metronomic consistency and steepling bounce and was a good addition to our already strong bowling line up.

There were also a number of players who played less than 5 games in 5th grade this season but they all made valuable contributions. These players were: Keelan Mendel, Oscar Lucius, Hayden Williams, Jayden Kennedy, Luke Watts, Fraser Noack, Reuben Kapoor, Raja Ganeshraj, Pat Day, Hayden Calvert, Will Gustafson, Nick Rigg, Bailey Lidgard, Archie Rochford, Ethan Buchanan, Sophie Morris, Matt Kuchel, Zane Molinia and Sean Nimmo.

The energy and spirit of this team throughout the year made it a pleasure to captain and I am very grateful for the effort, support and enthusiasm of all the players, coaches, committee, sponsors and supporters. Congratulations to all the other captains on a successful year with special mention to Jamo and Rochy and their teams for their Premierships. Congratulations to everyone for a great 2022/23 season. Looking forward to next year already.

Simon Waddington
5th Grade Captain 2022/23





# **5th Grade Batting Statistics**

Position	Name	Matches	Inn	N/O	100s	<b>50</b> s	HS	Runs	Avg	Ct/St
1	Matthew Evans	15	16	1	0	2	95	400	26.67	6
2	Keelan Mendel	4	3	2	2	0	118*	234	234.00	5
3	Simon Waddington	15	8	1	0	2	70	229	32.71	7
4	Jack Donnan	12	12	0	0	2	63	224	18.67	5
5	Liam Dinan	14	14	5	0	1	95	211	23.44	4
6	Reiley Dunlop	11	12	2	0	0	45*	177	17.70	22
7	Oscar Lucius	2	2	0	0	2	84	155	77.50	0
8	Beau Kelley	13	9	2	0	0	38*	152	21.71	2
9	Preston Lee	6	6	1	0	1	59	135	27.00	1
10	Oliver Melville	9	9	2	0	0	49*	125	17.86	2
11	Chris Halloran	10	8	2	0	0	47	111	18.50	4
12	James Waddington	10	9	5	0	0	33*	109	27.25	2
13	Hayden Williams	2	2	1	0	1	52*	54	54.00	0
14	Jayden Kennedy	3	2	0	0	0	28	42	21.00	1
15	Will Matheson	11	5	0	0	0	25	42	8.40	0
16	Luke Watts	4	3	1	0	0	34*	37	18.50	1
17	Fraser Noack	2	2	0	0	0	19	32	16.00	1
18	Reuben Kapoor	5	3	1	0	0	21	30	15.00	2
19	Nick Rigg	1	1	0	0	0	27	27	27.00	0
20	Joshua Lawson	13	3	1	0	0	9	14	7.00	4
21	Bailey Lidgard	1	1	0	0	0	5	5	5.00	1
22	Will Gustafson	1	1	0	0	0	4	4	4.00	0







# **5th Grade Bowling Statistics**

Position	Name	Matches	Overs	Mdns	Runs	Wkts	Avg	5 WI	BB
1	James Waddington	10	142.2	28	363	30	12.10	0	4 for 47
2	Joshua Lawson	13	113	34	290	23	12.61	0	4 for 20
3	Beau Kelley	13	104.4	15	354	22	16.09	1	5 for 23
4	Will Matheson	11	83	9	208	14	14.86	0	3 for 12
5	Liam Dinan	14	103	30	289	13	22.23	0	4 for 15
6	Matthew Evans	15	40.4	8	117	9	13.00	0	4 for 5
7	Will Skinner	7	57	19	129	8	16.13	0	3 for 9
8	Chris Halloran	10	32	10	80	6	13.33	0	2 for 4
9	Oliver Melville	9	40	8	152	6	25.33	0	4 for 25
10	Fraser Noack	2	18	7	40	4	10.00	0	3 for 28
11	Sophie Morris	1	13	2	48	3	16.00	0	3 for 48
12	Simon Waddington	15	43.5	4	151	3	50.33	0	1 for 0
13	Luke Watts	4	8	0	27	2	13.50	0	1 for 0
14	Preston Lee	6	12	4	31	2	15.50	0	2 for 0
15	Bailey Lidgard	1	10	4	31	2	15.50	0	2 for 3
16	Matt Kuchel	2	9.2	1	68	2	34.00	0	1 for 3
17	Raja Ganeshraj	5	26	0	125	2	62.50	0	2 for 33
18	Jayden Kennedy	3	2.1	0	12	1	12.00	0	1 for 12
19	Will Gustafson	1	9	1	25	1	25.00	0	1 for 25
20	Hayden Williams	2	12	1	57	1	57.00	0	1 for 29
21	Archie Rochford	1	3	0	32	0	N/A	0	0 for 32
22	Keelan Mendel	4	9	1	27	0	N/A	0	0 for 27
23	Jack Donnan	12	3	1	23	0	N/A	0	0 for 0







#### **Poidevin-Gray Report**

Position	Team	Р	wo	W1	D	L1	LO	Wkts Lost	Runs For	Wkts Taken	Runs Agst	Points
2 <sup>nd</sup>	Manly-Warringah	6	0	5	0	1	0	45	1098	51	850	22

After maintaining a very similar core group from the previous year, we had aspirations to go much further this year with more experience throughout the group. We had 5 debutants who seamlessly fit into the group and showed their all-round ability with both bat and ball. Starting the season off losing on the last ball, fortunately was not a sign of things to come, winning our next 5 games to finish 2<sup>nd</sup> in the Sixers conference.

This led to us playing Randwick Petersham at home in the conference Semis where we were unfortunately beaten comprehensively, ending our season sooner than we had hoped. However, the season was still viewed as a success as we will have more experience in the group next season keeping a relatively similar squad once again along with players moving up the grades.

A big thank you must go to Aidan Baker for giving up his time once again to help us out and develop our skills and knowledge of the game, along with various other support staff such as Roy Vumbaca, Will Gustafson, Henry Lucius and Jono Seward. The season would not have been as successful and well run as it was if it weren't for our countless volunteers.

Joel Davies - Poidevin Gray Captain 2022/23

Congratulations to Randwick Petersham for being Premiers of the Poidevin-Gray Shield competition for the 2022/23 season. They set the benchmark all tournament, and were too good for us in the Semi final, before going on to take home the trophy.

Huge congratulations also to our own Manly teams, with all 5 grades performing superbly across the season, resulting in a Club Championship victory. To the captains, Jay, Jamo, Sammy, Rochy and Waddo, credit to you and your teams for consistently stepping up week in week out. In particular, congratulations to Jamo's 2s boys and Rochy's 4s boys for taking home the Premiership in your respective grades — a phenomenal achievement!

The PG's season of 2022/23 saw the competition format shift back to four T20 matches, combined with 2 one-day matches. Our leadership group was again to be driven by captain Joel Davies and vice-captain Josh Seward, two incredibly talented and knowledgeable cricketers, while the core of the squad remained largely unchanged, with Andrew Boulton, George Cumming, Roop Dhillon, Jake Hutchings and Hayden Williams the additions to the squad.

The season kicked off at home with a low-scoring T20, runs to Boulton and Seward the focal points of our batting innings, before a strong bowling performance wasn't quite enough as St George won on the final ball. At home again for Round 2 against Mosman, skipper Davies dominated with 68\* and 3/19, supported by runs to B.Mendel and Dunnachie, and wickets to Boulton, Trewartha and Dhillon, as we registered our first win of the season by 9 runs. Drummoyne was the venue for Round 3 vs Sydney, as Davies again led the batting innings with a half century, well supported by Boulton, before an excellent team effort with the ball saw us defend a low total. Our first one-day match of the season saw us take on UNSW, where a classy 78 to Coyte was supported by runs to B.Mendel, Seward, Dunnachie and Trewartha, and 4fa to Boulton, making it 3 wins on the trot. Back at home for our Round 5 oneday match, half centuries to B.Mendel, Davies and Boulton saw us post an excellent 6/278, backed up in the field with Dhillon and Boulton the main wicket takers to secure a big victory over Sutherland. The final round game was a T20 at Chatswood, skipper Davies yet again showing his class with 78\*, with B.Mendel and Seward also chipping in, before two crucial wickets to Ollie Melville turned the game on its head after a flying start from Gordon, the rest of the bowlers then closing out the game to book us a home Semi final!

Unfortunately, we bowed out of the competition in the conference Semi final against Randwick at Manly Oval. With skipper Joel Davies away on Australian U19 duties, along with a couple of other players unavailable, there were a few changes to the XI. Nonetheless, we were completely outplayed on the day, Randwick posting





6/266 off their revised 44 overs, before we were disappointingly bowled out for 59. Not the way we wanted or pictured our season ending, but Randwick deserve credit for the way they performed on the day.

While the season ended a couple of matches sooner than we would have liked, the group can be incredibly proud of what they achieved. To bounce back from a heart-breaking Round 1 defeat to win the next 5 matches against good opposition and secure a home Semi final, showed not only the abundance of talent within this group, but also the character. The boys were also behind the eight ball in a couple of fixtures, but fought their way out of trouble to win, which demonstrated the fighting attitude of the group and their ability to stay composed in pressure situations. Everyone contributed on different occasions, and the games we won were more often than not a result of a real team performance across the board. Obviously, there were standout performers each game, but the team mentality of this group is what drove their SUCCESS.

Something special continues to build amongst this group, and while we will unfortunately lose Brynn Mendel, Lachie Coyte and James Waddington next season as they conclude their PG's tenure, there is still so much belief within the squad.

Aidan Baker, or "Flat" as many of you will know him, took on the role of Head Coach for his second season, looking to build on the foundations that had been set the year before. With the tight-knit environment that Flat had driven, along with his concise plans, the group felt as though something special was afoot. Having played plenty of high grade cricket for the Tahs, Flat's experience and incredible cricket brain was of immeasurable value. All the boys continued to develop their games on the back of Flat's guidance, particularly in regards to owning their role, whether that be with bat, ball, or in the field. Thank you Flat for your efforts this season, for the advice and learnings you passed onto the boys, and for the positive team environment you foster.

To club coach Roy Vumbaca, congratulations on leading our club to one of its most successful seasons in history. It's a testament to your extraordinary work ethic at training, on game day, and behind the scenes, along with the experience and wisdom you impart on the group. Not only this, it's also a credit to the culture that you drive within the club, and the genuine care you show towards each and every player, coach and

volunteer. Thank you for your incredible efforts this season, and for the assistance you provided the PG's boys at each game, helping coordinate the warm-ups and sharing your wisdom with a young squad, which was of huge value to the group.

Thank you to Dave Gainsford for all your hard work behind the scenes as Director of Cricket at Manly. Your commitment to the club over many years now is truly appreciated by everyone. Not only this, the advice you provide the boys, both in regards to their cricket and their lives, cannot be underestimated. Your experience and knowledge was instrumental to the team's success throughout the whole season. All the boys are incredibly grateful for the work you've put in over a number of years in helping them become the cricketers and people they are today.

To Jono Seward, thank you for once again stepping up to look after the scoring this season. Your efforts and support on a weekly basis were greatly appreciated by all the players and coaches. Finally to Ray Bain and Henry Lucius, thank you for your assistance at home games in managing Manly Oval, your hard work never goes unnoticed.

Joel Davies. The skipper had an incredible PG's season across the board, dominating regularly with both bat and ball. Joel posted four classy half centuries, three of which came in the T20 format, as he took down the opposition bowlers with his unbelievable skill, match awareness and innovation. With the ball, he always stepped up in the pressure moments, bowling economically and taking regular wickets. A phenomenal leader who leads by example with his performance and effort on the field, and has an extraordinary cricket brain, this is only the beginning for Joel.

Josh Seward. As another senior member of the squad, Josh has an abundance of all-round talent. His batting once again stepped up at stages throughout the PG's season, regularly involved in crucial partnerships while moving the game forward with his powerful strokeplay. While he didn't take as many wickets as he would've hoped in PG's, Josh is blessed with so much natural skill with the ball, his extra pace and versatility with both the new and old ball is a huge asset.

Andrew Boulton. One of our debutants this season, Boults is an unbelievably talented all-rounder, and dominated for us at stages. With the bat, he took on the No.4 role and scored runs under pressure more than once; his innings against St George and Sydney in the





T20's helping get the side out of trouble, while his half century in the one-day fixture against Sutherland showed his class. Boults' bowling skills are incredible, as he took 10 wickets @ 13.3, often being entrusted with the death overs with the game on the line, and more often than not coming out victorious.

Josh Cooper. Coops is another of our talented youngsters coming through the middle grades, who has huge upside potential with both bat and ball. While he had limited opportunities in PG's this year, his patience with the bat and versatility of being able to bat in the top and middle order, along with his more than useful off-spin are incredibly valuable skills to the group. With an excellent work ethic and commitment to his cricket, Coops' all-round skills will be a key feature of the PG's group for the next couple of seasons.

Lachlan Coyte. Entering his second season of PG's, Coytey took on the role as one of our opening batters for the duration of the competition. He showed his class with a brilliant 78 against UNSW, and while his scores in other matches weren't as he would've liked, his positive approach at the top of the order has been a big asset over the past two seasons. Coytey was also our designated wicket-keeper, and did a great job behind the stumps, particularly in the T20 matches. This marked Coytey's final season of PG's, we thank him for his commitment and service to the group.

George Cumming. Another PG's debutant this season, George joined the club last season from the country, and is a valuable asset with both bat and ball. While he had limited opportunities this PG's season, George is a reliable left-arm finger spinner, and a very handy lower order batter with a strong technique. We saw glimpses of his skills in the QF where he bowled a tight spell to momentarily halt Randwick's momentum. Despite only playing 2 games, George's commitment to the group in being 12<sup>th</sup> man for the other matches was testament to his character.

Roop Dhillon. One of the most talented youngsters at the club, Roop made a seamless transition from Greenies to PG's this season. Roop possesses superb control for a young leg-spinner, taking big wickets across all games. No better example was his debut against Mosman in a T20, where he came into the attack with Mosman flying, before dismissing the set batter and bowling an economical 4 overs to completely turn the game. Also a very technically correct batter, Roop's all-round skills see great potential for his future.

**Evan Dunnachie**. Ev played a pivotal role with bat and ball this season, his power-hitting in the middle order and new ball bowling proving of real value. Important late cameos against Mosman and Sutherland showed his power, but a patient 33 with wickets tumbling around him against UNSW was a highlight. With the ball, Ev's ability to swing the new ball saw him take a number of early wickets, but his bowling through the middle overs was also crucial, as he stuck to his plans and bowled economically to contain the opposition.

Jake Hutchings. Joining Roop and Boults from Greenies, Hutcho made his PG's debut and played every game this season. He is blessed with huge all-round talent, as an elegant middle order batter, a crafty wicket-taking medium pacer, and an absolute gun in the field. While we didn't see the best of him in PG's, Hutcho's class with bat and ball was on show regularly across the grade season, and he will be a cornerstone of this PG's group for the next few years.

Oscar Lucius. One of the most loveable characters amongst not only the PG's group but the club as a whole, Lush only played the one match this season, but provided invaluable support and energy to the group throughout the whole season, which is testament to his attitude and commitment to the club. A very gifted wicket-keeper batter who works very hard on his game, Lush will feature again next season as he looks to graduate PG's in style.

Ollie Melville. Melv is one of those blokes that everyone loves to have in their team, with great all-round skills which are the result of a tremendous work ethic at training week in and week out. While he had limited opportunities this season in PGs, Melv's value to the group was never better exemplified than in our Rd 6 T20, where Gordon were absolutely flying in their run chase, before he took two huge wickets with his clever medium pacers to completely turn the game. Also a very good middle order batter and excellent fielder, a big final season of PG's coming up for Melv.

Brynn Mendel. Blessed with immense natural ball-striking ability, Brynn's no-fear attitude with the bat was of huge value to the top order this season. His consistency in getting the team off to a flying start was crucial to our success in the round games, with numerous blistering cameos at the top of the innings and multiple towering sixes. Also a very clean wicket-keeper, we thank Brynn for his contribution to the group over the past two seasons, and look forward to his future success.





Keelan Mendel. Another player returning for his second PG's season, Keelan earned himself a spot in the PG's side for our Round 3 T20 on the back of some superb early season grade form, before playing every remaining match. An aggressive top to middle order batter, Keelan didn't get much opportunity for time at the crease in PG's this season, but will be a huge part of the batting line-up for the coming years. Has the ability to bowl some handy medium pacers and is superb in the field, and is still only 17, meaning he'll be a big part of this group for years to come.

Lachie Trewartha. Entering his third season of PG's, Lachie's craftiness as an off-spinner proved crucial to the side's success in a couple of our matches. Bowled economical, wicket-taking spells against St George and Mosman, the one against Mosman particularly significant as he helped halt their momentum at a pivotal time which was crucial to the win. Lachie varies his pace and flight very well, and while he saw limited opportunities with the ball in the 50 over format, he proved he is quite an underrated batter with an important cameo against UNSW.

**Hayden Williams**. On the back of a strong pre-season returning from an injury-stricken 2021/22, Hayden's dominant start to the season with the ball in grade saw him earn a call-up to the side for our Round 2 T20. While that was the only game he featured in for PG's,

Hayden bowls frightening pace at times, and has huge potential for the future.

James Waddington. Another exceptionally hard worker amongst the club, Waddo offers great skills with the ball. Despite only featuring for PG's in the QF, Waddo's skills were on show throughout a successful grade season, his quick arm action generating extra pace and causing havoc for batters on a regular basis. Thank you Waddo for your contributions to the PG's group over the past few seasons.

While we were incredibly disappointed to bow out in the Quarter Final, there is huge belief amongst this group, and next season holds great promise. With what will likely be a mostly unchanged squad, there is something special continuing to build amongst the group, and the boys cannot wait to get out there in 2023/24 to hopefully go a couple of games further in the competition.

Thank you all for a phenomenal season. To the players, coaches, volunteers and families, we appreciate your contributions to the club, and we look forward with great belief to next season.

Will Gustafson Poidevin-Gray Manager 2022/23







# **Poidevin-Gray Batting Statistics**

Position	Name	Matches	Inn	N/O	100s	<b>50</b> s	HS	Runs	Avg	Ct/St
1	Joel Davies	6	6	1	0	4	78*	276	55.20	4
2	Brynn Mendel	7	7	0	0	1	78	195	27.86	4
3	Andrew Boulton	7	7	0	0	1	58	147	21.00	3
4	Lachlan Coyte	7	7	0	0	1	78	131	18.71	7/1
5	Josh Seward	7	7	0	0	0	33	104	14.86	3
6	Evan Dunnachie	6	6	1	0	0	34*	103	20.60	2
7	Jake Hutchings	7	7	2	0	0	7*	33	6.60	3
8	Keelan Mendel	5	4	1	0	0	16	31	10.33	6
9	Lachlan Trewartha	7	4	3	0	0	18*	20	20.00	0
10	George Cumming	3	2	2	0	0	8*	15	N/A	0
11	James Waddington	1	1	0	0	0	9	9	9.00	0
12	Roop Dhillon	7	3	1	0	0	7	7	3.50	1
13	Oliver Melville	3	1	0	0	0	6	6	6.00	1
14	Josh Cooper	5	4	1	0	0	3	4	1.33	0
15	Oscar Lucius	3	1	0	0	0	1	1	1.00	0

# **Poidevin-Gray Bowling Statistics**

Position	Name	Matches	Overs	Mdns	Runs	Wkts	Avg	5 WI	BB
1	Joel Davies	6	36	4	136	12	11.33	0	3 for 19
2	Andrew Boulton	7	26	1	133	10	13.30	0	4 for 29
3	Roop Dhillon	7	27.5	1	162	9	18.00	0	4 for 34
4	Evan Dunnachie	6	24.5	0	122	7	17.43	0	2 for 21
5	Josh Seward	7	33	1	188	5	37.60	0	1 for 17
6	Oliver Melville	3	15	0	98	3	32.67	0	2 for 34
7	Lachlan Trewartha	7	18	0	110	3	36.67	0	1 for 10
8	Keelan Mendel	5	2	0	9	2	4.50	0	2 for 9
9	George Cumming	3	6	0	38	1	38.00	0	1 for 21
10	James Waddington	1	9	0	61	1	61.00	0	1 for 61
11	Jake Hutchings	7	3	0	15	0	N/A	0	0 for 15











#### **Green Shield Report**

Position	Team	Р	wo	W1	D	L1	LO	Wkts Lost	Runs For	Wkts Taken	Runs Agst	Points
6 <sup>th</sup>	Manly-Warringah	7	0	4	0	3	0	53	1361	54	1222	25

The 2022/23 Green Shield season was a very enjoyable and memorable season, and I am extremely grateful to have had the opportunity to captain a side filled with such talented and competitive individuals, as well as the support we had from so many others.

The team consisted of boys from the U15 and U16 junior rep competitions, with the addition of 3 country boys joining us along the journey. Throughout the season we faced plenty of ups and downs in periods where we thought our journey may soon come to an end, but through the hope and self-belief displayed by every one of our players in those tough times, a push to reach that highest level of finals cricket was achieved, showing our highly competitive and team first nature.

This incredible side included Ethan Buchanan, Tom Cover, Will Brewster, Jack Donnan, Matt Evans, Preston Lee, Myles Kapoor, Oliver Goldsworthy, Robbie Tipton, Lewis Whiley, Harry Kershler, Julian Osbourne, Archie Rochford, Flynn Pavely, Luke Watts and Ryan Reid.

A big thank you to the 3 country boys for coming down to join us, including Harry Kershler, Tom Cover and Ryan Reid. They all brought lots of enjoyment, talent, and plenty for us to learn from, being outstanding additions to the side throughout the entire season and were great people to have around as well.

Another big thank you to all the coaches, Kev, Joel, Josh, and Roy as well as the support and help from Henry Lucius and Willy G and the amazing organisation from Manager Fiona Brewster. A massive thank you to you all for the time you took out of your day making all of this possible, allowing it to be such an enjoyable yet competitive experience where the boys learned valuable lessons about both cricket and life in general.

To all the parents, your support throughout the whole season and all of the boys' junior cricketing experiences we are so grateful for. Your commitment and sacrifices for the game we love is what makes it all possible for us, and we thank you for not just allowing and making the on-field performances possible, but also providing a supportive and family like community between everyone throughout our entire journey.

Finally, boys I want to say congratulations and thank you for a successful and enjoyable year that you made it. I know the way we finished the season was very disappointing for all of us but the memories we created and friendships we've made I know are much more important to all of us than anything else.

Ethan Buchanan Green Shield Captain 2022/23







# **Green Shield Batting Statistics**

1       Preston Lee       8       8       1       0       3       64       283       40.43       5         2       Jack Donnan       8       8       0       0       2       80       201       25.13       1         3       Myles Kapoor       8       7       1       0       0       46       176       29.33       0         4       Ethan Buchanan       8       8       0       0       1       65       142       17.75       4         5       Matthew Evans       7       6       0       0       1       95       126       21.00       2         6       Thomas Cover       7       6       2       0       0       49*       96       24.00       4/5         7       Robbie Tipton       7       5       2       0       0       25       61       20.33       0         8       Luke Watts       6       4       1       0       0       21*       58       19.33       0         9       Lewis Whiley       8       4       2       0       0       33*       17.50       1         11 <t< th=""><th>Position</th><th>Name</th><th>Matches</th><th>Inn</th><th>N/O</th><th><b>100</b>s</th><th>50s</th><th>HS</th><th>Runs</th><th>Avg</th><th>Ct/St</th></t<>	Position	Name	Matches	Inn	N/O	<b>100</b> s	50s	HS	Runs	Avg	Ct/St
3 Myles Kapoor 8 7 1 0 0 46 176 29.33 0 4 Ethan Buchanan 8 8 0 0 1 65 142 17.75 4 5 Matthew Evans 7 6 0 0 1 95 126 21.00 2 6 Thomas Cover 7 6 2 0 0 49* 96 24.00 4/5 7 Robbie Tipton 7 5 2 0 0 25 61 20.33 0 8 Luke Watts 6 4 1 0 0 21* 58 19.33 0 9 Lewis Whiley 8 4 2 0 0 30* 55 27.50 0 10 Oliver Goldsworthy 6 4 2 0 0 23* 35 17.50 1 11 Will Brewster 6 3 0 0 0 19 26 8.67 1 12 Ryan Reid 2 2 1 0 0 15 21 21.00 1 13 Archie Rochford 8 2 0 0 0 3 3 3 3.00 1	1	Preston Lee	8	8	1	0	3	64	283	40.43	5
4       Ethan Buchanan       8       8       0       0       1       65       142       17.75       4         5       Matthew Evans       7       6       0       0       1       95       126       21.00       2         6       Thomas Cover       7       6       2       0       0       49*       96       24.00       4/5         7       Robbie Tipton       7       5       2       0       0       25       61       20.33       0         8       Luke Watts       6       4       1       0       0       21*       58       19.33       0         9       Lewis Whiley       8       4       2       0       0       30*       55       27.50       0         10       Oliver Goldsworthy       6       4       2       0       0       23*       35       17.50       1         11       Will Brewster       6       3       0       0       19       26       8.67       1         12       Ryan Reid       2       2       1       0       0       5       5       2.50       0         14	2	Jack Donnan	8	8	0	0	2	80	201	25.13	1
5       Matthew Evans       7       6       0       0       1       95       126       21.00       2         6       Thomas Cover       7       6       2       0       0       49*       96       24.00       4/5         7       Robbie Tipton       7       5       2       0       0       25       61       20.33       0         8       Luke Watts       6       4       1       0       0       21*       58       19.33       0         9       Lewis Whiley       8       4       2       0       0       30*       55       27.50       0         10       Oliver Goldsworthy       6       4       2       0       0       23*       35       17.50       1         11       Will Brewster       6       3       0       0       19       26       8.67       1         12       Ryan Reid       2       2       1       0       0       15       21       21.00       1         13       Archie Rochford       8       2       0       0       0       3       3       3.00       1	3	Myles Kapoor	8	7	1	0	0	46	176	29.33	0
6 Thomas Cover 7 6 2 0 0 49* 96 24.00 4/5 7 Robbie Tipton 7 5 2 0 0 25 61 20.33 0 8 Luke Watts 6 4 1 0 0 21* 58 19.33 0 9 Lewis Whiley 8 4 2 0 0 30* 55 27.50 0 10 Oliver Goldsworthy 6 4 2 0 0 23* 35 17.50 1 11 Will Brewster 6 3 0 0 0 19 26 8.67 1 12 Ryan Reid 2 2 1 0 0 15 21 21.00 1 13 Archie Rochford 8 2 0 0 0 3 3 3 3.00 1	4	Ethan Buchanan	8	8	0	0	1	65	142	17.75	4
7       Robbie Tipton       7       5       2       0       0       25       61       20.33       0         8       Luke Watts       6       4       1       0       0       21*       58       19.33       0         9       Lewis Whiley       8       4       2       0       0       30*       55       27.50       0         10       Oliver Goldsworthy       6       4       2       0       0       23*       35       17.50       1         11       Will Brewster       6       3       0       0       0       19       26       8.67       1         12       Ryan Reid       2       2       1       0       0       15       21       21.00       1         13       Archie Rochford       8       2       0       0       0       5       5       2.50       0         14       Harry Kershler       6       1       0       0       3       3       3.00       1	5	Matthew Evans	7	6	0	0	1	95	126	21.00	2
8       Luke Watts       6       4       1       0       0       21*       58       19.33       0         9       Lewis Whiley       8       4       2       0       0       30*       55       27.50       0         10       Oliver Goldsworthy       6       4       2       0       0       23*       35       17.50       1         11       Will Brewster       6       3       0       0       0       19       26       8.67       1         12       Ryan Reid       2       2       1       0       0       15       21       21.00       1         13       Archie Rochford       8       2       0       0       0       5       5       2.50       0         14       Harry Kershler       6       1       0       0       3       3       3.00       1	6	Thomas Cover	7	6	2	0	0	49*	96	24.00	4/5
9       Lewis Whiley       8       4       2       0       0       30*       55       27.50       0         10       Oliver Goldsworthy       6       4       2       0       0       23*       35       17.50       1         11       Will Brewster       6       3       0       0       0       19       26       8.67       1         12       Ryan Reid       2       2       1       0       0       15       21       21.00       1         13       Archie Rochford       8       2       0       0       0       5       5       2.50       0         14       Harry Kershler       6       1       0       0       3       3       3.00       1	7	Robbie Tipton	7	5	2	0	0	25	61	20.33	0
10       Oliver Goldsworthy       6       4       2       0       0       23*       35       17.50       1         11       Will Brewster       6       3       0       0       19       26       8.67       1         12       Ryan Reid       2       2       1       0       0       15       21       21.00       1         13       Archie Rochford       8       2       0       0       0       5       5       2.50       0         14       Harry Kershler       6       1       0       0       3       3       3.00       1	8	Luke Watts	6	4	1	0	0	21*	58	19.33	0
11       Will Brewster       6       3       0       0       0       19       26       8.67       1         12       Ryan Reid       2       2       1       0       0       15       21       21.00       1         13       Archie Rochford       8       2       0       0       0       5       5       2.50       0         14       Harry Kershler       6       1       0       0       0       3       3       3.00       1	9	Lewis Whiley	8	4	2	0	0	30*	55	27.50	0
12       Ryan Reid       2       2       1       0       0       15       21       21.00       1         13       Archie Rochford       8       2       0       0       0       5       5       2.50       0         14       Harry Kershler       6       1       0       0       3       3       3.00       1	10	Oliver Goldsworthy	6	4	2	0	0	23*	35	17.50	1
13 Archie Rochford 8 2 0 0 0 5 5 2.50 0 14 Harry Kershler 6 1 0 0 0 3 3 3.00 1	11	Will Brewster	6	3	0	0	0	19	26	8.67	1
14 Harry Kershler 6 1 0 0 0 3 3 3.00 1	12	Ryan Reid	2	2	1	0	0	15	21	21.00	1
	13	Archie Rochford	8	2	0	0	0	5	5	2.50	0
15 Elynn Payoly 2 1 1 0 0 1* 1 N/A 0	14	Harry Kershler	6	1	0	0	0	3	3	3.00	1
15 Figili Pavely 3 I I U U I I N/A U	15	Flynn Pavely	3	1	1	0	0	1*	1	N/A	0

# **Green Shield Bowling Statistics**

Position	Name	Matches	Overs	Mdns	Runs	Wkts	Avg	5 WI	ВВ
1	Archie Rochford	8	43	3	167	10	16.70	0	3 for 24
2	Preston Lee	8	48	3	187	9	20.78	0	3 for 52
3	Lewis Whiley	8	62	6	218	9	24.22	0	3 for 46
4	Robbie Tipton	7	22.3	2	97	5	19.40	1	5 for 14
5	Harry Kershler	6	45	8	130	5	26.00	0	2 for 16
6	Jack Donnan	8	21	0	71	3	23.67	0	2 for 22
7	Matthew Evans	7	21	6	60	2	30.00	0	2 for 20
8	Ethan Buchanan	8	27	1	119	2	59.50	0	1 for 20
9	Will Brewster	6	5	0	31	1	31.00	0	1 for 15
10	Julian Osbourne	3	11.1	0	47	1	47.00	0	1 for 19
11	Flynn Pavely	3	9	0	39	0	N/A	0	0 for 14
12	Ryan Reid	2	1	0	10	0	N/A	0	0 for 10
13	Myles Kapoor	8	1	0	9	0	N/A	0	0 for 9



# CLUB CHAMPIONS 2022/23





# Proud supporter of the Manly Warringah Waratahs!









Charley Camburn

# Sydney's Best Classic Burgers!!



Serving the communities from Palm Beach to Newport





# STAY A LITTLE LONGER AT QUEST MANLY

Overlooking beautiful Sydney Harbour, Quest Manly is your ideal home away from home. Whether staying for a night or a week, our stylish newly refurbished apartments provide the space and convenience to unwind and relax.

We offer studio, one and two bedroom apartments to accommodate the whole family. We also offer complimentary Foxtel iQ2, WiFi internet and luxury toiletries.

Come and stay a night and see why our guests don't want to leave.





### tcweb.com.au

## Digital Marketing Web Design & Development



WEB DESIGN & DEVELOPMENT



SEARCH ENGINE OPTIMISATION



**GOOGLE ADS & PPC** 



**HOSTING & EMAILS** 







#### **Women's Head of Cricket Report**

This was my first season as the Head of Women's Cricket, and I knew when I was offered the role that I had very big shoes to fill in Simon Waddington's — someone who had put his heart and soul into Women's cricket at Manly for many years, who we are all indebted to. I wanted to make sure we continued the good work that he and the team had put in over the past five years. So thanks again Waddo, and congratulations on being named the 5th grade Captain of the Year, a great honour!

We set about making a few changes which I thought would make things a little easier and more streamlined for everyone. The first thing we did was to make sure each team had their own coach and a captain in place, to develop a sense of autonomy to a certain extent amongst each team, with me sitting across all 4 teams. This worked well and with a few other specialist coaches as well, we had a great structure in place.

We started pre-season a little later than normal at the beginning of August. I planned some fitness sessions for the girls, and we managed to train as much as we could, weather depending, for about 6 weeks. The First grade squad were able to have a very productive weekend away up in Newcastle for some team bonding, a few games and general planning for the season ahead. Other grades tried to play and train for as many preseason games as we could, but always seemed to be hampered by the weather. In saying that, all the girls seemed eager and keen for the year ahead.

My motto for the club was "The Thinking Cricketer" which was designed to get the girls really thinking about their game and what their role was within the team, and what part they could play in winning games for their team and ultimately the Club.

It's always hard to find the right people in local sport, who are willing to give up their time each and every week, to make sure we deliver excellent batting, bowling and fielding coaching, along with general life skills and how to develop as a team. We however have that team.

Our First grade coach was Dom Wheeler who had been coaching Brewers the year before, and he more than adequately stepped up into the First grade team alongside Mikaela Turik as First grade captain once again. We had an outstanding team, but as always must

try to keep them uninjured and able to play every week! Our job is always to make sure that we can help the girls reach their full potential,



and we were lucky enough to have both Saskia Horley and Shivani Mehta selected to play for NSW this season, with Saskia also being awarded a 2023/24 contract. Congratulations to Saskia. We also had 3 English imports in Emma Thatcher, Sophie Morris and Kelly Castle who all made outstanding contributions to our club. It was great to see the effort, enthusiasm and commitment they gave to our club and we would always welcome them back. Thank you all.

Second grade coach was Mechelle Hare who did a great job alongside Mia Nel as the team captain. This team, with just a few more points would have made the Semi finals, but alas it was not to be. This grade is always a stepping stone for some players and a chance for others to prove themselves. It was great to see our young Brewer girls rewarded for strong performances, making their Second grade debuts in the back-end of the season. Mechelle does a fantastic job and with her background brings a wealth of knowledge to our club. She is certainly a great mentor for the girls.

Brewer Shield is our under 18's competition, who again narrowly missed out on the play-offs for various reasons but what a talented side we have, with the future of Women's cricket at Manly looking extremely bright. Bill McLerie led the way as coach with Caitlin du Preez as our Brewers captain. Many of this team's games came down to the wire and unfortunately, we just couldn't quite get there but what a great team, well led and well coached. The games I saw throughout the year the girls were always upbeat and enthusiastic and always looked like they were loving their cricket. Plenty to look forward to in the upcoming season.

Third grade saw the arrival of our newest club coach in Matty White who I have known for many years and who I thought would be fantastic for the Women's program and in particular the Third grade team. They went to another level this season with Matty at the helm, and with the ever-reliable Renee Hough as captain made it all the way through to the Grand final vs St George.





They were up against a red-hot St George side who were unbeaten throughout the entire season, and unfortunately couldn't quite come out on top on Grand final day. To their credit though they had an amazing season all round, with Renee being named the Third grade captain of the year. Congratulations to Renee and to Matty who did an outstanding job in his first season of coaching.

Our teams were ably supported this year by Ross Denny who did a mountain of work behind the scenes as our Chairman of Selectors and also as our Pathway manager. He is also a Board member and makes my job very easy with the organising that goes on behind the scenes, so a big Thank you to Rossco.

Other very important members of our team include Bobby Rollins our batting coach, who spent countless hours with the girls in the nets and comes to watch them play most weekends. The skill level in this department has certainly gone up a notch or two and it's mostly due to Bobby and all his hard work, so a big thanks again, outstanding as always!

David Gainsford our newly appointed and well-deserved Clubman of the Year came on this year as a specialist bowling coach, and had the players starting to think about their bowling plans and more about game

awareness, while Steve O'Keefe ran a few sessions with our spin bowlers. A huge thank you to both.

I would also like to thank all our Scorers and Managers. We had a team of scorers with Mark Judson, Shane Guyot, Louis Nel, Carolyn Whiteley, Kylie du Preez, Helen Horley and Toby Horstead all sharing the load, and Ross Denny also helping with the Third grade scoring.

Finally, I would like to thank our Board for their continued support of our Women's cricket program and the support they have given me. Nothing is ever a problem and we all want to see this grow into the best Women's program in Sydney. This growth is also underpinned by strong MWJCA junior girl's competitions. The future is looking bright, with strong seasons from the Manly junior representative teams in Mollie Dive and Margaret Peden.

I'd like to thank everyone else involved in our season this year. It was a big learning curve for a number of us, and we have plenty of positives to take into season 2023/24 and beyond!

Duncan Kerr Head of Women's Cricket 2022/23







#### 1st Grade Women's Report

Position	Team	Р	w	D	L	В	Overs Faced	Runs For	Overs Bowled	Runs Agst	Points
6 <sup>th</sup>	Manly-Warringah	19	7	5	7	0	522.5	2026	513.3	1917	63

We went into season 2022/23 well prepared and ready to learn from last year. As a club we recruited well throughout the off-season for our First grade side, welcoming the U19's country keeper Katie Letcher, and U19's Metro batter and leg-spinner Lauren Kua, as well as three international recruits from the UK in Sophie Morris, Emma Thatcher and Kelly Castle.

The pre-season started off with a fabulous trip up north to Toronto where the weather got the best of us with no matches able to be played. However, with quick changes in arrangements we were able to complete a number of team building activities and still have an indoor net session. We then started the season with what we know best... a washout!

In the lead up to Christmas we had a combination of both T20 and limited overs matches. As a team, we were quite injury plagued. We had both Shivani and Saskia out of action due to back stress fractures, Katie limited with a hip injury and Lauren out for a couple of games with a quadricep injury. This provided challenges but also allowed opportunities for other girls to put their hand up and step up into some big roles for our team. We went into the break sitting in the middle of the table and sadly had to farewell Sophie Morris as she headed back to the UK.

To start the new year we had the Pink Stumps day fundraiser which was superbly set up by Phill Edwards and Sallie Molyneux. This game always brings a lot of energy and emotions where we had a dominant win against Bankstown, scoring 132 runs in a T20 and bowling them out for just 68 with an all-round team performance. Unfortunately these types of games were too few and far between for us this season, however we finished the year with a bang, scoring 277 against the 2<sup>nd</sup> placed Northern Districts team and bowling them out for 130. This game showed, when we have all the pieces together we have the potential to be competing for a finals berth, so hopefully we can keep everyone fit and on the park next season!

Our team was supported by the absolute best in the business where thank you really doesn't say enough. A

huge thank you to our enthusiastic, reliable and passionate coach Dominic Wheeler for the hard work he puts into our team. We also had Duncan Kerr assisting with any game day management. The support we had at trainings as well from specialist coaches Bobby Rollins for batting and David Gainsford with our pace bowlers, allowed the girls to further hone and develop their skills. A further thank you also to all the other team coaches, Matty, Billy and Mechelle for assisting and creating a harmonious club atmosphere.

At our home games, the team would receive five star service with incredible support from Will Gustafson, many thanks for your efforts Will! Thank you also to Mark Judson and Helen Horley, our trusted scorers who made our games seamless on the sidelines looking after the scorebook and PlayHQ live scoring, we greatly appreciate the skill and time you gave to us. Now onto the girls:

**Kelly Castle.** Kelly joined the team after the Christmas break having an immediate impact with the ball. Kelly would consistently bowl the majority of her overs at the beginning of the game, setting a strong tone for the other bowlers to follow. Kelly was also reliable at the back end of a game utilising her variations. She took an impressive 14 wickets at an average of 13. Thrilled to have her coming back next season!

Charley Camburn. Charley built several important partnerships in the middle order this season, which were crucial to assist the team win a few close games. She brought good energy in the field, moved to Canberra for Uni, but still made the effort to come up and play. Looking forward to seeing her back up the order next season.

**Kristie Crawford**. Kristie brings a wealth of sporting experience and maturity to the team. Her consistent bowling of line and length proves challenging to any opposition. She is the ultimate competitor, leaving it all out on the ground and took 8 wickets at an average 20.38 this year. I'm excited to see her continued progression next season.





Eliza Henry. Eliza came into 1st grade with no fear and an abundance of energy. She took on state bowlers playing every ball on its merit and her confidence grew in each game. Eliza showed her athleticism in the field making a number of remarkable plays. I anticipate continued development for Eliza and am excited to see what the future holds for her.

Saskia Horley. Saskia battled injury this season having a number of limitations placed on her throughout. Nevertheless, when able, Saskia still managed to show her class, scoring 210 runs with an average of 52.5 including 104\* in the final game of the year. Even with injury she supported our team attending training sessions and providing guidance and support to both me and the team.

Annabel Hutt. Having a season abroad in the UK, Annabel returned with a better understanding of her game and skillset. She worked hard on her all round skills at training, always looking to improve. Annabel contributed to the team with both bat and ball, particularly against Bankstown where she took 2 for 3 off the 1 over. I look forward to seeing her dominate with both bat and ball next season.

Laura Judson. Laura had an impressive off-season where she continued to work on subsiding her shin splints which in turn allowed her to bowl the fastest we have ever seen from her. Laura was deadly in the nets with ball in hand and was rewarded against Bankstown with 2 for 6 off 1.3 overs. She also contributed in the middle overs with some tidy innings, which proved to be the difference in a number of games. I'm eager to see Laura's progress and cannot wait for her to be rewarded for her continued hard work.

Lauren Kua. Lauren added the depth to the top of our batting order which we were looking for. She showed her own style which was influenced from her junior tennis career, making 293 runs at an average of 29.3. Lauren scored an impressive 86 runs against Northern Districts in the last round of the year, which included six 4's and three 6's. I look forward to seeing Lauren go from strength to strength next season.

Katie Letcher. It was fantastic to have Katie's supberb glovemanship behind the stumps this season, taking a number of fantastic catches and stumpings. She also had a crucial innings against Sydney, showing her allround ability. Katie provided another set of eyes for me in the field, assisting in field positions and providing a loud voice to keep our spirits high.

Chelsea McLerie. Chelsea had a fantastic pre-season and built confidence throughout the year to further develop her game. She worked hard during training sessions to improve both her bowling and fielding skills. She took 8 wickets at an average of 30.12, but that doesn't tell the full story. I'm looking forward to seeing Chelsea come back from a stint in the UK and continue her development next season.

Shivani Mehta. What a fantastic season for Shivani! It wasn't all smooth sailing for Shiv as she battled through injury although that did not hold her back. She went on to score 404 runs at an average of 36.73 with multiple key performances leading our team to victory. Shivani was rewarded for her performances, with a well-deserved debut for the Breakers this season!

**Sophie Morris.** Sophie is a talented left arm spin bowler who provided great consistency for us, and would take control of the game when she had ball in hand. She also had the ability to open the bowling and tie down an end for us. Unfortunately she could only play half a season with us, before returning to the UK, but I'm excited to see what the future holds for Sophie.

Emma Thatcher. Emma embraced all things Manly, being a true club player. She participated in all club events, attended all grade games and coached in the community. After the Christmas break, Emma found her bowling groove proving to be a deadly asset with her left arm inswingers, taking 11 wickets in First grade at an average of 19. Looking forward to seeing her progress back in the UK.

**Zara Shipp**. Zara had a great pre-season where she dedicated herself to developing her batting and bowling skills. She brought infectious energy to the field, committing herself to each play. I'm excited for Zara's continued development during the off-season and look forward to seeing her being rewarded for all her hard work.

Thank you also to Stephanie Hughes, Mia Nel, Molly Kidd and Mia Phelps who all played games in First grade this season, adding depth to our team.

This was a season of growth, gaining an understanding of how best to work together and we will be able to apply these learnings for a much more successful season in 2023/24.

Mikaela Turik 1st Grade Captain 2022/23





#### **1st Grade Women's Batting Statistics**

Position	Name	Matches	Inn	N/O	<b>100</b> s	<b>50</b> s	HS	Runs	Avg	Ct/St
1	Shivani Mehta	15	11	1	0	4	75*	404	40.40	5
2	Lauren Kua	13	9	0	0	2	86	293	32.56	4
3	Saskia Horley	6	5	1	1	0	104*	210	52.50	1
4	Mikaela Turik	19	13	3	0	0	45	196	19.60	5
5	Annabel Hutt	19	13	1	0	0	31	106	8.83	4
6	Charlotte Camburn	13	9	2	0	0	22	105	15.00	2
7	Katie Letcher	17	9	2	0	0	43	96	13.71	6/6
8	Laura Judson	15	7	2	0	0	29*	82	16.40	1
9	Kelly Castle	8	7	0	0	0	21	61	8.71	2
10	Kristie Crawford	16	9	2	0	0	29	49	7.00	1
11	Sarah Turner	8	5	1	0	0	20	40	10.00	1
12	Eliza Henry	5	5	0	0	0	20	34	6.80	2
13	Zara Shipp	9	4	0	0	0	10	24	6.00	0
14	Emma Thatcher	17	5	2	0	0	8	16	5.33	5
15	Chelsea McLerie	17	7	4	0	0	5	10	3.33	1
16	Mia Nel	1	1	1	0	0	6*	6	N/A	1
17	Sophie Morris	10	2	0	0	0	4	4	2.00	1
18	Molly Kidd	2	1	1	0	0	2*	2	N/A	0
19	Stephanie Hughes	1	1	0	0	0	0	0	0.00	0

#### **1st Grade Women's Bowling Statistics**

Position	Name	Matches	Overs	Mdns	Runs	Wkts	Avg	5 WI	BB
1	Mikaela Turik	19	78	6	306	13	23.54	0	3 for 25
2	Kelly Castle	8	61	9	162	12	13.50	0	4 for 8
3	Emma Thatcher	17	67.5	8	209	11	19.00	0	2 for 10
4	Lauren Kua	13	47.5	4	211	11	19.18	0	3 for 6
5	Kristie Crawford	16	42	0	163	8	20.38	0	3 for 30
6	Annabel Hutt	19	35.4	1	188	8	23.50	0	2 for 3
7	Chelsea McLerie	17	46.2	2	203	7	29.00	0	2 for 9
8	Sophie Morris	10	45	7	169	6	28.17	0	2 for 26
9	Eliza Henry	5	20	3	64	2	32.00	0	1 for 13
10	Laura Judson	15	22.3	1	103	2	51.50	0	2 for 6
11	Saskia Horley	6	3	0	10	1	10.00	0	1 for 10
12	Charlotte Camburn	13	1	0	5	0	N/A	0	0 for 5
13	Molly Kidd	2	2.4	0	31	0	N/A	0	0 for 31
14	Mia Phelps	2	3	0	9	0	N/A	0	0 for 9
15	Zara Shipp	9	7	0	26	0	N/A	0	0 for 10







#### **2nd Grade Women's Report**

Position	Team	Р	w	D	L	В	Overs Faced	Runs For	Overs Bowled	Runs Agst	Points
6 <sup>th</sup>	Manly-Warringah	19	7	4	8	0	478.2	1822	541.5	1800	62

Firstly, congratulations to Sydney Women's Cricket Club on winning the 2022/23 Second Grade competition. We would have loved to make it through to the Semi finals alongside them, but unfortunately Sydney beat us in 2 of the final 3 rounds, knocking us out of the top 4.

This year we had many girls stepping up to play 2nd grade for the first time and a few new faces. Mia Phelps joined us from Canberra, Molly Kidd joined us from the Central Coast and our three UK imports Emma, Sophie and Kelly all played a few games for us as well. It was great to be able play with girls who had such a variety of life and cricket experience.

Our first game didn't start the way we wanted it to though. Everyone arrived excited, ready and raring to go, but the weather had other plans, leading to our first game being abandoned against Campbelltown. However, the following week we had an amazing game against ND's at Manly Oval, scoring 103 runs in our first T20 and then bowling ND's out for just 28 runs!

The following week we made the trek out to Parramatta, beneath overcast skies and the threat of rain. We managed to get on and got off to a great start as well, with our two opener batters scoring 0/61 off 10 overs before the rain came. And it didn't stop. Resulting in another abandoned game.

From then on it was a bit of a rocky road for the girls in 2nd grade. Winning games and then losing some close ones. However, no matter what situation we found ourselves in, we played as a team and fought as hard as we could till the last ball whether we were winning or losing. We knew the game was never finished until it was actually over.

Another challenge we found was with player availability, and trying to field a familiar team each week. We had a core 7 players this year for Second grade and had girls stepping up to help from Third grade, Brewer Shield and even First grade to fill the remaining spots. Thank you to those girls. It was a

challenge sorting out teams but where would the fun be if everything was perfect!

Although our Second grade team came 6<sup>th</sup> overall, I believe we juggled the team well despite the situations we found ourselves in and the challenges we faced along the way with injuries. We were in the top 4 for most of the season and even held the number 1 spot for a few weeks.

There was also a whole team behind the scenes supporting us along the way. Our coach Mechelle stuck with us through the good times and bad, and her knowledge and experience led us to play our best as individuals as well as working together as a team. Mechelle and I would spend countless hours on the phone talking about logistics and our upcoming games and what our strategy was to win. We also had Duncan help us a lot who was an amazing leader. He would fill in as our coach when Mechelle couldn't make it and always showed up to training straight from work. He has insightful ideas and opinions and also spent countless hours on the phone with us. During training Dom, Bill, Bobby and Gains would also help us improve as individuals, whether it be perfecting our run up or blocking the ball, or making sure we catch everything in the air and if we dropped anything we started again. We are so lucky to have such an amazing variety of coaches to help improve our skills and support us!

Another thank you to the massive support from our parents. We are a very young team and without the parents, girls would not even be able to get down to games. Thank you for helping set up fields and the endless support you gave us sitting on the sidelines watching us for hours. Thank you to our scorer Louis Nel who showed up each and every week to score.

Overall, we had a challenging year, finishing in 6<sup>th</sup> place. Despite facing some tough competition and challenges, the team showed great perseverance and determination throughout the season. Although we may not have achieved our goal we set at the beginning of the season, which was to make the Semis, we can be proud of our efforts and the progress we made





throughout the season. With continued hard work and dedication, we will no doubt achieve even greater success in the future.

**Brooke Frew** was an outstanding player who truly showed her variety of skills this year. She was incredible in the field for us, not letting anything get past her, even taking some incredible backwards catches. When it came to bowling she was a key change bowler who knew exactly where to land the ball to get wickets, finishing as our top wicket-taker with 13 dismissals.

Eliza Henry was also a key player for our team and our top run scorer with 266 runs overall. She was quick in the field, not afraid of getting dirty and was great in lifting our spirit during those tough times in the field. Eliza has a very safe pair of hands and catches everything that comes her way, and was deservedly rewarded with a First grade debut in the second half of the season!

Molly Kidd was our opening bowler for the whole season and brought with her a lot of experience from the Central Coast. She was able to break the batting order open for us and put a lot of pressure on the opening batters. She was also an outstanding fielder who could field in literally any position. Molly couldn't just bowl and field, but bat too, scoring quick runs and getting us out of some high pressure moments.

**Steph Hughes** was our 'keeper who was always vocal throughout the game behind the stumps, encouraging the team with her bubbly energy. She took 12 catches overall as well as 2 stumpings. Steph was also one of our top 5 batters who loves to hit the ball hard, but was always focused and completed any task asked of her when she went out to bat.

Nat Guyot joined us after returning from playing cricket in the UK. Nat ended up solidifying a spot as our opening batter and proved very hard to get out! Nat is a brick wall, rarely giving any chances to the opposition and can bat for hours on end. She worked hard throughout the season not just on her batting but working on her bowling as well, and was finally given the chance to show the crowd her off spin in our last game.

**Sarah Gordon** was a good square fielder with a strong arm. Sarah worked hard on her bowling and run up during training, wanting to perfect it. She has fast legs and is always able to score quick singles when batting.

**Bella Zovi** played a few games for us as she was promoted up from Brewer Shield and showed that she was more than comfortable in 2nd grade. Bella is a strong batter and plays an incredible sweep shot, sending the ball flying to the boundary every time. Bella often helped us catch up quickly when we were behind in runs and has a big future ahead of her.

Jasmin Wilson played for us later in the season after completing her HSC. She is an incredible off spin bowler who would generally bowl second change when we wanted to take the pace off the ball. She was so close to getting her maiden 5fa this season against Penrith, but she ended with a best of 4/9 off 5 overs which was outstanding! Jasmin was always very energetic, lifting our team spirit and overall mood in the field.

**Zara Shipp** joined us towards the end of the season after returning from First grade. Zara opened the batting for us, scoring runs quickly and managing to rotate the strike, finishing the season on a high with a classy 70. Zara also opened the bowling for us a few times, giving the batters a taste of off spin and was able to bowl to her field extremely well.

Mia Phelps debuted for Manly this year and ended up playing a mixture of both First and Second grade. Mia was an amazing opening pace bowler, who in her first game for Manly took an incredible 4/10 off 3.5 overs including a maiden to announce herself to the rest of the competition! Mia could also score some handy runs with the bat, but was unfortunately struck down by a few injuries towards the back end of the season.

Emily Horstead was one of our opening batters who played the first few games before also unfortunately being plagued by a back injury, which forced her to sit out the rest of the season. Emily played really well when given the opportunity, and had some great partnerships with Eliza. Hopefully she will be back to full fitness by the start of next season!

A big thank you also to numerous other players who helped fill in for us at various stages of the season. It wouldn't have been possible without you all: Liv Champion, Sophie Morris, Emma Thatcher, Kelly Castle, Laura Judson, Sophie Lowry, Kristie Crawford, Darcey Whiteley, Ashleigh Karcher, Emily Hatfield, Kaya Punter, Sallie Molyneux, Chelsea McLerie, Hannah Moss, Cam Pryor and Jaime Loh.

Mia Nel 2nd Grade Captain 2022/23





#### **2nd Grade Women's Batting Statistics**

Position	Name	Matches	Inn	N/O	<b>100</b> s	<b>50</b> s	HS	Runs	Avg	Ct/St
1	Eliza Henry	11	8	1	0	1	55	266	38.00	1
2	Mia Nel	19	14	2	0	0	41	232	19.33	4
3	Natalie Guyot	14	11	3	0	0	48	209	26.13	3
4	Stephanie Hughes	17	12	3	0	0	35	151	16.78	12/1
5	Emily Horstead	7	6	2	0	0	37	94	23.50	1
6	Zara Shipp	5	5	1	0	1	70	87	21.75	1
7	Brooke Frew	17	12	0	0	0	16	83	6.92	2
8	Renee Hough	11	8	2	0	0	32*	82	13.67	1
9	Molly Kidd	15	7	1	0	0	30	60	10.00	6
10	Isabella Zovi	4	2	1	0	0	29	52	52.00	1
11	Kristie Crawford	4	3	0	0	0	29	47	15.67	0
12	Emma Thatcher	8	3	0	0	0	26	30	10.00	0
13	Mia Phelps	6	3	1	0	0	15	23	11.50	1
14	Sophie Lowry	6	3	3	0	0	16*	16	N/A	0
15	Darcey Whiteley	1	1	0	0	0	13	13	13.00	0
16	Ashleigh Karcher	5	1	1	0	0	12*	12	N/A	1/1
17	Emily Hatfield	5	2	1	0	0	9	11	11.00	0
18	Sallie Molyneux	3	1	0	0	0	8	8	8.00	5
19	Kaya Punter	2	2	0	0	0	8	8	4.00	0
20	Sarah Gordon	13	4	1	0	0	8*	8	2.67	3
21	Laura Judson	5	4	0	0	0	5	7	1.75	2
22	Sophie Morris	6	2	1	0	0	6	6	6.00	0
23	Jasmin Wilson	13	5	1	0	0	3	5	1.25	2
24	Chelsea McLerie	3	1	1	0	0	5*	5	N/A	1
25	Olivia Champion	4	1	1	0	0	4*	4	N/A	0
26	Hannah Moss	1	1	0	0	0	3	3	3.00	0
27	Kelly Castle	1	1	0	0	0	2	2	2.00	0
28	Cameron Pryor	1	1	0	0	0	1	1	1.00	0
29	Jaime Loh	1	1	1	0	0	1*	1	N/A	0







#### **2nd Grade Women's Bowling Statistics**

Position	Name	Matches	Overs	Mdns	Runs	Wkts	Avg	5 WI	BB
1	Brooke Frew	17	55.5	6	191	13	14.69	1	5 for 18
2	Emma Thatcher	8	27	5	115	12	9.58	0	4 for 22
3	Mia Nel	19	70	11	250	12	20.83	0	3 for 20
4	Jasmin Wilson	13	53.5	4	217	11	19.73	0	4 for 9
5	Molly Kidd	15	67	8	226	9	25.11	0	3 for 5
6	Eliza Henry	11	33.1	3	129	7	18.43	0	4 for 31
7	Kaya Punter	2	20	3	44	6	7.33	0	3 for 17
8	Mia Phelps	6	15.5	2	48	6	8.00	0	4 for 10
9	Sophie Morris	6	15	4	35	4	8.75	0	2 for 4
10	Sophie Lowry	6	15	0	57	4	14.25	0	1 for 3
11	Sallie Molyneux	3	20	3	66	4	16.50	0	3 for 40
12	Kelly Castle	1	4	0	20	2	10.00	0	2 for 20
13	Sarah Gordon	13	6.3	0	53	2	26.50	0	1 for 8
14	Cameron Pryor	1	1.5	0	8	1	8.00	0	1 for 8
15	Olivia Champion	4	2	0	12	1	12.00	0	1 for 12
16	Darcey Whiteley	1	2	0	12	1	12.00	0	1 for 12
17	Renee Hough	11	3.3	0	28	1	28.00	0	1 for 10
18	Chelsea McLerie	3	6	0	38	1	38.00	0	1 for 21
19	Emily Horstead	7	8.2	0	43	1	43.00	0	1 for 11
20	Laura Judson	5	16	1	81	1	81.00	0	1 for 15
21	Natalie Guyot	14	2	0	9	0	N/A	0	0 for 9
22	Hannah Moss	1	1	0	5	0	N/A	0	0 for 5
23	Zara Shipp	5	15	2	58	0	N/A	0	0 for 1







#### 3rd Grade Women's Report

Position	Team	Р	w	D	L	В	Overs Faced	Runs For	Overs Bowled	Runs Agst	Points
2 <sup>nd</sup>	Manly-Warringah	16	11	0	5	2	426	1533	430	1425	89.6

The 2022/23 season was a great one for the Women's Third Grade side. We were able to play a mixture of T20 and limited overs cricket. We had the amazing opportunity to be able to compete for the Premiership in the Grand Final, but unfortunately could not get over the line in the end. Congratulations to the winners, St George-Sutherland, who were a tough side to compete against and deserved the win.

This season we had a lot of old faces coming back from the previous year, so we had the advantage of knowing how everyone played. With a few new players and a wide range of ages, it was exciting to see new skills and the familiarity of old skills come through this season. The team always showed up to games and training to give it their all, which resulted in the amazing season we had.

This season's format was split into two, with T20's in the first half of the year and limited overs (40) in the second half. Throughout the season, we were able to win 11 games from our 16 matches, finishing the season in 2<sup>nd</sup> place overall. We were then off to the Semi finals against Gordon, who finished in 3<sup>rd</sup>. We had the home ground advantage playing at Balgowlah Oval, with Gordon electing to bat first, and posting 151 runs. We were then in to bat for the second innings, and also incredibly finished on 151 runs! The game ended in a draw and within the rules of the competition, no super over was to be played, so we were through to the Grand Final as the higher ranked team! The weekend after, we were off to Olds Park, facing off against an undefeated St George-Sutherland side. Being sent into bat first, we were able to put 133 runs on the board. Unfortunately, St George-Sutherland were able to chase down our runs in 31 overs. Although we were unable to come up with the win, the team put in their all and should be proud of the impeccable season we had.

This season wouldn't have been possible without the coaches, managers, scorers, parents, volunteers and most importantly the girls. Special thanks to Matty White, Duncan Kerr, Ross Denny, Dom Hatfield, David Gainsford, Bobby Rollins, Bill McLerie, Will Gustafson as well as the countless number of parents who were there to help and support our team this season.

Chloe-Amanda Bailey was a debutant for Manly this season and she didn't disappoint. Chloe's bowling ripped through opposition batters, taking a 5 wicket haul against Bankstown. She took an impressive 13 wickets this season and also became a handy opening batter for the team, making 160 runs. We will definitely be seeing Chloe improve in Manly colours for many years to come.

Sophie Beukers in her second season for Manly really came out of her shell. She scored an impressive 86 runs this season and saved us in multiple tight game situations. She continued to show her ability in the field, taking a number of high catches and always putting her body on the line to stop the ball. We hope to see Sophie in Manly colours next season and see her continue to improve every week.

**Sophia Chick** was one of our Manly juniors who debuted in the 3rd grade side this season. Although she was one of the younger players in the team, she always stepped up to the opportunity of opening the bowling and even bowling the tough overs during the game. She was the 2<sup>nd</sup> leading wicket taker, taking 18 wickets at an average of 13.61. As Sophia continues to grow, there will definitely be a 1st grade debut in her future!

Annabelle Gilbert played a critical role with both bat and ball in the 3rd grade side this season. She continued to show her incredible skill with the ball whipping out opponents' stumps. She also showed her amazing ability with the bat, smashing boundaries all around the ground. We are looking forward to having her back for another season.

**Emily Hatfield** was a ball of energy for our side and always had a massive smile on her face, regardless of what was going on in the game. She was the 5<sup>th</sup> leading run scorer with 121 runs this season, along with an amazing 8 catches. A great season for Emily and an important role she played in our team this season.

**Steph Hughes** was our lethal batter/wicketkeeper this season. Steph is an amazing top order batter and didn't disappoint finishing the season with a cracking 310 runs with an average of 34.44. She was also unstoppable





behind the stumps taking 7 catches and 2 stumpings. Steph also played some games of 1st grade this season, she is definitely one to watch in the future.

Helen Hull came back for another season for Manly, keen and ready to learn to improve her game. Her batting, bowling and fielding has come a long way this season. Helen continues to grow every single week and is an important part of the team, she is a joy to play with and we hope to see her in Manly colours again next season.

**Emma Lyon** was another player that came out of her shell this season and became a confident batter for our side. Her bowling and fielding also improved immensely this season. Emma's skills will continue to improve in the future as she is always keen to adapt and change her technique.

Sallie Molyneux the spin bowler extraordinaire. Sallie was a standout bowler this season and bowled some critical overs and never disappointed. She improved immensely this season and helped with being Club Captain, along with our team's vice-captain. Sallie was our leading wicket-taker this season, with an impressive 21 wickets at an average of 12.5. A great allround season from Sallie.

**Didi Prins** was keen and ready to go this season, however sustained an early injury to her thumb, limiting her ability to play. Although she didn't get to play many games, she was always keen to learn as

much as she could to improve. Her bowling, fielding and batting have come a long way since the start of the season, and she would always show up to all the social events and would support the girls wherever she could.

**Cam Pryor** came back into the 3rd grade team again this season. Cam improved immensely from the previous season with all aspects of their game, taking astounding wickets and catches as well as gaining more confidence in their batting. Cam's consistent line and length bowling always ripped through opposition batters, an amazing season for Cam.

Mason White was back for another season at Manly. Her bowling improved immensely throughout the season and she was also exceptional in the field. Mason is a joy to play with, her enthusiasm is infectious in the field and she always finds a way to lift the team's spirits when they are down.

Despite not winning the competition this season, we have taken a lot away and will be gunning for the Premiership next season. We've learnt a lot that we can take into next season and will be a force to be reckoned with in the future. The team should be extremely proud of the exceptional season they've had and take away all the positives as well as the negatives to improve for next season.

Renee Hough Women's 3rd Grade Captain 2022/23







#### **3rd Grade Women's Batting Statistics**

Position	Name	Matches	Inn	N/O	<b>100</b> s	<b>50</b> s	HS	Runs	Avg	Ct/St
1	Renee Hough	17	16	6	0	1	50*	347	34.70	7
2	Stephanie Hughes	15	14	5	0	2	58*	310	34.44	7/2
3	Isabella Zovi	7	6	2	0	2	60	219	54.75	0
4	Chloe-Amanda Bailey	16	14	3	0	0	41	160	14.55	2
5	Emily Hatfield	17	14	3	0	0	30*	121	11.00	8
6	Sophie Beukers	11	11	2	0	0	24*	86	9.56	2
7	Annabelle Gilbert	17	16	1	0	0	30*	70	4.67	0
8	Sallie Molyneux	15	11	3	0	0	12*	51	6.38	0
9	Emma Lyon	17	13	4	0	0	17*	50	5.56	1
10	Jaime Loh	9	7	0	0	0	17	37	5.29	3
11	Olivia Champion	8	7	2	0	0	13	36	7.20	0
12	Mia Nel	1	1	0	0	0	23	23	23.00	0
13	Shae Hiskett-Jones	1	1	0	0	0	15	15	15.00	0
14	Sophia Chick	16	5	2	0	0	13*	15	5.00	1
15	Cameron Pryor	13	4	1	0	0	11	15	5.00	0
16	Jasmin Wilson	1	1	0	0	0	10	10	10.00	0
17	Darcey Whiteley	2	2	0	0	0	5	8	4.00	0
18	Helen Hull	15	6	1	0	0	2*	8	1.60	1
19	Mason White	9	4	2	0	0	5	6	3.00	1
20	Ashleigh Karcher	1	1	0	0	0	5	5	5.00	0
21	Dyandra Prins	6	3	3	0	0	1*	1	N/A	0







#### **3rd Grade Women's Bowling Statistics**

Position	Name	Matches	Overs	Mdns	Runs	Wkts	Avg	5 WI	ВВ
1	Sallie Molyneux	15	82.2	10	262	21	12.48	1	6 for 9
2	Sophia Chick	16	83	9	245	18	13.61	0	4 for 11
3	Renee Hough	17	53.5	4	220	13	16.92	0	2 for 5
4	Chloe-Amanda Bailey	16	61.5	6	262	13	20.15	1	5 for 10
5	Annabelle Gilbert	17	37.5	4	160	10	16.00	0	2 for 4
6	Cameron Pryor	13	22	3	75	5	15.00	0	3 for 5
7	Jaime Loh	9	37	3	121	5	24.20	0	2 for 10
8	Olivia Champion	8	38.2	2	160	4	40.00	0	1 for 12
9	Isabella Zovi	7	5	0	20	1	20.00	0	1 for 14
10	Jasmin Wilson	1	8	2	23	1	23.00	0	1 for 23
11	Emma Lyon	17	5	0	26	1	26.00	0	1 for 11
12	Mason White	9	5	0	29	1	29.00	0	1 for 11
13	Darcey Whiteley	2	11	3	21	0	N/A	0	0 for 8
14	Mia Nel	1	4	0	8	0	N/A	0	0 for 8
15	Sophie Beukers	11	1	0	5	0	N/A	0	0 for 5
16	Helen Hull	15	1	0	5	0	N/A	0	0 for 5









#### **Brewer Shield Report**

Position	Team	Р	w	D	L	В	Overs Faced	Runs For	Overs Bowled	Runs Agst	Points
8 <sup>th</sup>	Manly-Warringah	19	8	3	8	0	546.3	1936	575.0	1735	66

Manly Warringah District Cricket Club's Brewer team of season 2022/23 had goals of Premiership glory or at least a top four finish when we hit the park in October. The team was young, but with skill oozing from every blade of grass they were ready to take the season on. The Brewers were captained by the experienced and motivational all-rounder Caitlin du Preez, and they were all excited and confident for the season ahead.

Ultimately the Brewer girls finished the season outside the top 4, but the season was still viewed as a success. Finishing in 8<sup>th</sup> place out of 12 teams, although only 2 wins outside the top 4, with four very close losses (last over or last wicket) which certainly didn't help the cause. Had these games gone in the girls favour, they would have certainly made the finals.

There were some great highlights throughout the season, in particular the bus trip up the M1 early in the season. Although the game was ultimately washed out, we made our way up to the Central Coast before the match was abandoned. Everyone thoroughly enjoyed the bus trip and the moments (singalongs) together — the girls had a fantastic time. Thanks to the man with many hats Duncan 'Top Dog' Kerr for his selfless effort in being our bus driver.

Playing on the North Sydney No.1 oval also provided the girls with a wonderful experience, getting to play on the same stage as many of their idols. It was a pleasure and rewarding experience to play at this First Class venue. Thanks to North Sydney for the opportunity.

Congratulations also to the Sydney Brewer team for an outstanding season, culminating in winning the 2022/23 Brewer Shield title. Some of our own on field highlights over the course of the year included:

Bella Zovi – 87\* vs Hunter, carrying her bat

Hannah Moss – 72 vs NDs

Kaya Punter – 57 vs CC

Lara Hughes – 30 wickets for the year @ 7.1!

The girls all learned a lot throughout the season, and will be ready & raring to go again for season 2023/24!

Caitlin Du Preez. A natural born leader. Caitlin's experience with both bat and ball had the young team members at ease right from the start of the season. Caitlin often sacrificed her own goals for the sake of the team. Caitlin's captaincy blossomed throughout the season, always looking to take the game on from the first ball till the last wicket. Batting mostly in the top order, she constantly got the team off to solid starts. Handy change bowler as well, a great season.

Hannah Moss. A super competitive triple threat. Hannah has the skills to go all the way. Hannah started the season off in fine form, scoring runs at will. Her bowling proved to be a great asset to the team as well with her handy outswingers. Whether behind the stumps or in the field, Hannah was relentless in keeping the pressure on. She brought a level of intensity to the game which inspired her team mates to come along for the journey with her. Started the season consistently scoring as our rock at the top of the order.

Darcey Whiteley. Darcey was our main opening bowler. She made it very hard for the batters to score runs. Her lethal outswingers supplied the team with some important early wickets in most games. Taking 17 wickets for the season, also a hard-hitting lower order batter that on her day could take the game away from any opposition. Darcey has a great attitude and was always looking to inspire her teammates.

Lara Hughes. Showed her class with the ball, being the leading wicket taker for the entire Brewer competition with 30 wickets at an average of 7.1. A great team player whose competitiveness inspired the girls with vital breakthroughs throughout the season. With increased application on the batting front, Lara will be a weapon in the years to come.

Charlotte Croll. Charlotte debuted in the Brewer team this year, opening the batting for most of the season. Can time the ball as well as anyone in the competition. Unluckily found a lot of different ways to get herself out. Charlotte also bowled with great control, often frustrating the batters into making a fatal mistake.





Charlotte's super competitive nature always had the girls fighting to the very end of every match.

Arabella Handley. Ari also debuted in the Brewer team this year. She has a great ability to provide blistering speed with the ball. Ari really frightened the batters with balls that would jump up off a good length. It was really pleasing to watch Ari's batting develop and a good reward for all the training she puts in. At the back end of the season she became our most consistent batter, always scoring at a good run rate. Sharp as always in the field and took some brilliant catches.

Isabella Zovi. Bella charged into the Brewer team this year ready to prove herself, which she absolutely did. Bella imposed herself on all of the opposition bowling attacks, often demoralising the bowlers with her rocksolid technique. Bella provided the highest score throughout the season, a great 87no against a strong Hunter team. Unfortunately, injuries restricted her bowling, but she would always try her best to get a breakthrough for the team if needed.

Ash Karcher. Ash used her experience and maturity to provide reassurance and stability at the top of the order. Her calming nature gave confidence to those around her. She also stood behind the stumps, where her presence was enjoyed by the team.

**Shae Hiskett-Jones**. Shae provided the team with an upbeat rhythm, as another of our keepers. Shae was instrumental in her approach to keep our team up for the whole game. Shae's batting steadily improved throughout the season, although she also found many different ways to get dismissed.

Jaime Loh. Jaime improved all round as the season went on. Although batting lower in the order, she could always frustrate the bowlers with her hard hitting and stoic defence. Dynamically she would charge around in the field often saving run after run for us.

Liv Champion. Playing her second season in the Brewers, Liv provided the team with great all-round ability, often getting the wicket when the team needed one. Liv's batting improved as the season progressed and this was due to Liv's hard work and determined focus. Liv possesses a strong arm with accuracy to go with it. Would always give 100% every single game.

**Kaya Punter**. Debuted in the Brewers this year after playing Peden last season. Kaya's fast spinning leggies

were unbelievably accurate and she never let the batters settle. Kaya ripped through many of the top players in the competition. Kaya's relentless will to win uncovered a lower order batting dynamo — she was unlucky not to win a couple of close games on her own with her power hitting. Kaya also has a rocket arm and no one took her on from the deep.

Jazzy James. Second year in the Brewer team, often finding herself batting in the top order, Jazz would always score her runs at a fast pace. This was accompanied with her great athleticism which would see her getting easy runs, often turning 1s into 2s and 2s into 3s. An accurate 1st change bowler as well who targets the stumps, Jazz consistently managed to get a breakthrough for the team. A safe pair of hands in the field, Jazz always backed up the bowlers efforts with great catches.

**Sophie Lowry**. Looking to consolidate herself as a leader in the team after a few frustrating injuries, Sophie enjoyed annoying the opposition bowling attacks with her free-flowing shot making. Sophie would often get a start then infuriatingly fall to a loose delivery. With the ball, when in rhythm, a real delight to watch. She could swing the ball considerably at times. Super athletic in the field.

**Eve Burke**. Eve came into the Brewer team in the back end of the season after the Peden comp finished. She was keen to impress with her off breaks, always striving to get wickets with every ball. Eve provided great energy, while her all-round athleticism in the field took the standard to a new level.

Charlotte Allen. Another of the Peden girls who came into the side at the end of the season. Charlotte's unassuming nature disguised her aggressive med/fast bowling, always attacking the stumps.

**Saoirse Ford**. With limited opportunities, Saoirse used her cricketing IQ to maximise her potential. Scoring runs and taking wickets in the games she played.

It was an honour to be involved with this fantastic group of girls in Brewer Shield this season. We can't wait to do it all again next season!

Caitlin Du Preez & Bill McLerie Brewer Shield Captain & Coach 2022/23





#### **Brewer Shield Batting Statistics**

Position	Name	Matches	Inn	N/O	<b>100</b> s	<b>50</b> s	HS	Runs	Avg	Ct/St
1	Hannah Moss	17	14	4	0	1	72*	361	36.10	5
2	Caitlin du Preez	18	15	1	0	0	37	209	14.93	3
3	Isabella Zovi	15	10	1	0	2	87*	199	22.11	1
4	Jazzy James	13	12	2	0	0	45	143	14.30	2
5	Arabella Handley	16	10	2	0	0	36*	123	15.38	6
6	Charlotte Croll	16	12	2	0	0	32	91	9.10	0
7	Kaya Punter	3	2	0	0	1	57	82	41.00	1
8	Ashleigh Karcher	10	6	2	0	0	29*	71	17.75	2
9	Eliza Henry	1	1	1	0	1	64*	64	N/A	0
10	Sophie Lowry	8	4	1	0	0	25	52	17.33	1
11	Darcey Whiteley	18	8	2	0	0	19	51	8.50	4
12	Jaime Loh	11	7	1	0	0	23	50	8.33	3
13	Shae Hiskett-Jones	16	7	0	0	0	7	30	4.29	4/3
14	Olivia Champion	10	4	3	0	0	19*	24	24.00	2
15	Saoirse Ford	3	1	0	0	0	23	23	23.00	0
16	Lara Hughes	18	8	3	0	0	6*	17	3.40	4
17	Brooke Frew	1	1	0	0	0	12	12	12.00	1
18	Eve Burke	4	1	0	0	0	7	7	7.00	1
19	Annabelle Croll	7	2	0	0	0	4	5	2.50	0
20	Charlotte Allen	2	2	1	0	0	1*	1	1.00	0

#### **Brewer Shield Bowling Statistics**

Position	Name	Matches	Overs	Mdns	Runs	Wkts	Avg	5 WI	BB
1	Lara Hughes	18	105	31	213	30	7.10	0	4 for 7
2	Darcey Whiteley	18	79.3	15	208	16	13.00	0	4 for 3
3	Hannah Moss	17	35	3	118	8	14.75	0	2 for 3
4	Jazzy James	13	42	3	175	8	21.88	0	2 for 12
5	Caitlin du Preez	18	42.5	2	171	7	24.43	0	3 for 17
6	Kaya Punter	3	19	2	83	6	13.83	0	3 for 24
7	Olivia Champion	10	19	1	98	6	16.33	0	2 for 18
8	Arabella Handley	16	41	10	125	6	20.83	0	2 for 15
9	Sophie Lowry	8	21	3	60	4	15.00	0	2 for 7
10	Eliza Henry	1	2	1	3	2	1.50	0	2 for 3
11	Saoirse Ford	3	3	1	12	2	6.00	0	2 for 0
12	Eve Burke	4	11	0	61	2	30.50	0	1 for 11
13	Charlotte Croll	16	39	3	132	2	66.00	0	1 for 6
14	Mia De Angelis	2	1	0	2	1	2.00	0	1 for 2
15	Jaime Loh	11	2	0	8	1	8.00	0	1 for 8
16	Sophia Chick	5	6	1	25	1	25.00	0	1 for 15
17	Isabella Zovi	15	14	2	74	1	74.00	0	1 for 17
18	Sophia Randall	2	1	0	5	0	N/A	0	0 for 5
19	Charlotte Allen	2	5	2	10	0	N/A	0	0 for 10
20	Annabelle Croll	7	6	0	23	0	N/A	0	0 for 6
21	Sophia Slater	2	2	0	8	0	N/A	0	0 for 8





#### 2022/23 Consolidated Statistics

Player N	VI	Inn	NO	<b>100</b> s	<b>50</b> s	HS	Runs	Avg	CT/ST	0	M	R	W	Avg	5W	BB
Will Akhurst 1	1	1	1	0	0	21*	21	N/A	0	0	0	0	0	N/A	0	N/A
Charlotte Allen 2	2	2	1	0	0	1*	1	1.00	0	5	2	10	0	N/A	0	0/10
Chloe-Amanda Bailey 17	.7	14	3	0	0	41	160	14.55	2	61.5	6	262	13	20.15	1	5/10
Ahillen Beadle 16	.6	17	5	1	1	100*	340	28.33	7	11	0	35	4	8.75	0	3/17
Taylor Beatty 1	1	1	0	0	0	26	26	26.00	0	7	3	25	0	N/A	0	0/25
Sophie Beukers 12	.1	11	2	0	0	24*	86	9.56	2	1	0	5	0	N/A	0	0/5
Andrew Boulton 15	.5	14	3	0	4	63	351	31.91	0	104.5	31	224	24	9.33	0	4/15
Matt Brewster 22	2	22	3	2	1	157	644	33.89	18	0	0	0	0	N/A	0	N/A
Ben Bryant 22	1	17	3	1	3	150*	512	36.57	5	0	0	0	0	N/A	0	N/A
Eve Burke 4	4	1	0	0	0	7	7	7.00	1	11	0	61	2	30.50	0	1/11
Charlotte Camburn 13	.3	9	2	0	0	22	105	15.00	2	1	0	5	0	N/A	0	0/5
Jake Carden 22	1	12	7	0	0	29	111	22.20	6	137.5	32	454	21	21.62	0	3/1
Kelly Castle 9	9	8	0	0	0	21	63	7.88	2	65	9	182	14	13.00	0	4/8
Olivia Champion 22	2	12	6	0	0	19*	64	10.67	2	59.2	3	270	11	24.55	0	2/18
Lachlan Charles 17	.7	16	2	0	2	85	311	22.21	8	0	0	0	0	N/A	0	N/A
Sophia Chick 22	1	5	2	0	0	13	15	5.00	2	89	10	270	19	14.21	0	4/11
Josh Cooper 17	.7	13	1	1	0	100	269	22.42	4	18	9	57	0	N/A	0	0/4
Michael Counsell 17	.7	11	6	0	0	28*	79	15.80	1	186.3	48	542	35	15.49	1	5/26
Lachlan Coyte 18	.8	14	0	0	3	90	404	28.86	4	0	0	0	0	N/A	0	N/A
Kristie Crawford 20	20	12	2	0	0	29	96	9.60	1	42	0	163	8	20.38	0	3/30
Annabelle Croll 7	7	2	0	0	0	4	5	2.50	0	6	0	23	0	N/A	0	0/6
Charlotte Croll 16	.6	12	2	0	0	32	91	9.10	0	39	3	132	2	66.00	0	1/6
George Cumming 18	.8	11	4	0	1	57	152	21.71	6	133.3	29	399	28	14.25	1	5/28
Jordan Daly	.7	15	4	0	3	84*	360	32.73	10	0	0	0	0	N/A	0	N/A
Joel Davies 17	.7	17	4	0	3	78*	440	33.85	6	101.4	21	386	20	19.30	0	3/17
Oliver Davies 14	.4	15	1	1	1	111	400	28.57	10	6	1	27	1	27.00	0	1/15
Mia De Angelis 2	2	0	0	0	0	0	0	N/A	1	1	0	2	1	2.00	0	1/2
Roop Dhillon 17	.7	11	4	0	0	33*	90	12.86	5	139	31	430	28	15.36	1	5/54
Liam Dinan 14	.4	14	5	0	1	95	211	23.44	4	103	30	289	13	22.23	0	4/15
Jack Donnan 12	.2	12	0	0	2	63	224	18.67	5	3	1	23	0	N/A	0	0/0
Reiley Dunlop 18	.8	18	3	0	0	45*	212	14.13	24	0	0	0	0	N/A	0	N/A
Evan Dunnachie 16	.6	11	2	0	0	49	182	20.22	6	151	28	424	22	19.27	0	3/17
Caitlin du Preez 19	.9	15	1	0	0	37	209	14.93	3	42.5	2	171	7	24.43	0	3/17
Jack Edwards 14	.4	14	2	1	2	107	389	32.42	4	172	35	450	31	14.52	2	6/40
Mickey Edwards 14	.4	8	2	0	0	18	55	9.17	6	178.5	48	414	30	13.80	2	6/59
Matthew Evans 16	.6	16	1	0	2	95	400	26.67	6	40.4	8	117	9	13.00	0	4/5
Ryan Farrell 19	.9	18	5	0	1	54	284	21.85	11	2	0	5	0	N/A	0	0/2
Saoirse Ford 3	3	1	0	0	0	23	23	23.00	0	3	1	12	2	6.00	0	2/0
Joel Foster 20	20	21	2	1	2	124	463	24.37	7	44.2	12	127	10	12.70	1	5/11
Brooke Frew 18	.8	13	0	0	0	16	95	7.31	3	57.5	6	205	13	15.77	1	5/18
Sam Gainsford 1	1	0	0	0	0	0	0	N/A	0	6	0	23	1	23.00	0	1/23
Raja Ganeshraj 6	6	0	0	0	0	0	0	N/A	1	34	0	152	4	38.00	0	2/27
Annabelle Gilbert 17	.7	16	1	0	0	30*	70	4.67	0	37.5	4	160	10	16.00	0	2/4





Player Sarah Gordon  Will Gustafson Natalie Guyot Ryan Hadley  Chris Halloran  Arabella Handley  Emily Hatfield  Eliza Henry  1	3 L 5 :	4	NO 1	<b>100s</b>	<b>50</b> s	HS	Runs	Avg	CT/ST	0	M	R	W	Avg	5W	BB
Will Gustafson  Natalie Guyot  Ryan Hadley  Chris Halloran  Arabella Handley  Emily Hatfield  2	L 5 : 1 :	1		U		0 *	0	2 67	2	6.2	0	EO	2	26 50	0	1 /0
Natalie Guyot 1 Ryan Hadley 2 Chris Halloran 1 Arabella Handley 1 Emily Hatfield 2	5 : 1 :			0		8*	8	2.67	3	6.3	0	53	2	26.50	0	1/8
Ryan Hadley 2 Chris Halloran 1 Arabella Handley 1 Emily Hatfield 2	1 :		0	0	0	4	4 209	4.00 26.13	0	9	1	25 9	1	25.00	0	1/25
Chris Halloran 1 Arabella Handley 1 Emily Hatfield 2		11 14	4	0	0	38*	118	11.80	10	261.3	52	815	0 48	N/A 16.98	0	8/48
Arabella Handley 1 Emily Hatfield 2		8	2	0	0	47	111	18.50	4	35	10	93	6	15.50		2/4
Emily Hatfield 2		10	2	0	0	36*	123	15.38	6	41	10	125	6	20.83	0	2/4
•		16	4	0	0	30*	132	11.00	8	0	0	0	0	N/A	0	N/A
LIIZa HEIII y		14	2	0	2	64*	364	30.33	3	55.1	7	196	11	17.82	0	4/31
Elliott Herd 1		11	2	0	1	89	103	11.44	4	145.3	31	452	21	21.52	1	5/47
Andrew Hicks 5		1	0	0	0	12	12	12.00	0	43	18	87	9	9.67	1	6/13
Shae Hiskett-Jones 1		8	0	0	0	15	45	5.63	4/3	0	0	0	0	N/A	0	N/A
Edmund Hole 1		16	1	0	2	61	363	24.20	5	0	0	0	0	N/A	0	N/A
Samuel Hole 1		19	1	2	3	105	618	34.33	6	16	2	61	1	61.00	0	1/24
Saskia Horley 6		5	1	1	0	103	210	52.50	1	3	0	10	1	10.00	0	1/10
Emily Horstead 8		6	2	0	0	37	94	23.50	1	8.2	0	43	1	43.00	0	1/10
Renee Hough 2		24	8	0	1	50*	429	26.81	8	57.2	4	248	14	17.71	0	2/5
Lara Hughes 1		8	3	0	0	6*	17	3.40	4	105	31	213	30	7.10	0	4/7
Stephanie Hughes 3		27	8	0	2	58*	461	24.26	19/4	0	0	0	0	N/A	0	N/A
Helen Hull 1		6	1	0	0	2*	8	1.60	1	1	0	5	0	N/A	0	0/5
Jake Hutchings 1		17	4	1	2	126*	497	38.23	2	26	11	57	8	7.13	0	2/5
Annabel Hutt 1		13	1	0	0	31	106	8.83	4	35.4	1	188	8	23.50	0	2/3
Jazzy James 1		12	2	0	0	45	143	14.30	2	42	3	175	8	21.88	0	2/12
Andrew Jamieson 1		13	3	0	0	42	214	21.40	3	216.2	67	601	41	14.66	3	7/30
Laura Judson 2		11	2	0	0	29*	89	9.89	3	38.3	2	184	3	61.33	0	2/6
		3	1	0	0	21	30	15.00	2	0	0	0	0	N/A	0	N/A
Ashleigh Karcher 1		8	3	0	0	29*	88	17.60	3/1	0	0	0	0	N/A	0	N/A
Thomas Kaye 1		15	6	0	1	84*	257	28.56	2	275.1	87	612	36	17.00	1	6/32
Beau Kelley 1		9	2	0	0	38*	152	21.71	2	104.4	15	354	22	16.09	1	5/23
Jayden Kennedy 1		8	0	0	0	40	146	18.25	3	2.1	0	12	1	12.00	0	0/0
Lachlan Kerr 1		13	0	0	1	58	206	15.85	5	148.2	46	388	30	12.93	0	4/18
Molly Kidd 1		8	2	0	0	30	62	10.33	6	69.4	8	257	9	28.56	0	3/5
Lauren Kua 1		9	0	0	2	86	293	32.56	4	47.3	4	211	11	19.18	0	3/6
		2	1	0	0	0*	0	0.00	0	9.2	1	68	2	34.00	0	1/3
Joshua Lawson 1		3	1	0	0	9	14	7.00	4	113	34	290	23	12.61	0	4/20
		7	2	0	1	59	184	36.80	1	12	4	31	2	15.50	0	2/0
Jay Lenton 2		24	3	0	3	69	495	23.57	53/7	0	0	0	0	N/A	0	N/A
Katie Letcher 1		9	2	0	0	43	96	13.71	6/6	0	0	0	0	N/A	0	N/A
		1	0	0	0	5	5	5.00	1	10	4	31	2	15.50	0	2/3
Jaime Loh 2		15	2	0	0	23	88	6.77	6	39	3	129	6	21.50	0	2/10
Sophie Lowry 1		7	4	0	0	25	68	22.67	1	36	3	117	8	14.63	0	2/7
Oscar Lucius 1		12	2	0	2	84	263	26.30	4	0	0	0	0	N/A	0	N/A
Emma Lyon 1		13	4	0	0	17*	50	5.56	1	5	0	26	1	26.00	0	1/11
Will Matheson 1		5	0	0	0	25	42	8.40	0	83	9	208	14	14.86	0	3/12
Chelsea Mclerie 2		8	5	0	0	5*	15	5.00	2	52.2	2	241	8	30.13	0	2/9
Shivani Mehta 1		11	1	0	4	75*	404	40.40	5	0	0	0	0	N/A	0	N/A
Oliver Melville 1		 14	3	0	0	49*	207	18.82	5	75	13	335	9	37.22	0	4/25



#### Manly Warringah District Cricket Club – 2022/23 Annual Report



CT CRICKE																
Player	M	Inn	NO	<b>100</b> s	<b>50</b> s	HS	Runs	Avg	CT/ST	0	M	R	W	Avg	5W	BB
Brynn Mendel	18	17	3	2	1	157	576	41.14	28/1	0	0	0	0	N/A	0	N/A
Keelan Mendel	18	16	4	2	1	118*	575	47.92	8	19.2	6	50	0	N/A	0	0/0
Cameron Merchant	8	7	1	0	1	75*	189	31.50	9	0	0	0	0	N/A	0	N/A
Sallie Molyneux	18	12	3	0	0	12*	59	6.56	5	102.2	13	328	25	13.12	1	6/9
Morne Morkel	2	0	0	0	0	0	0	N/A	2	8	0	57	4	14.25	0	3/25
Sophie Morris	17	4	1	0	0	6	10	3.33	1	73	13	252	13	19.38	0	3/48
Hannah Moss	18	15	4	0	1	72*	364	33.09	5	36	3	123	8	15.38	0	2/3
Mia Nel	21	16	3	0	0	41	261	20.08	5	74	11	258	12	21.50	0	3/20
Fraser Noack	19	11	4	0	1	58*	151	21.57	12	160.3	44	408	27	15.11	0	4/34
Stephen O'Keefe	9	5	1	0	0	23	49	12.25	3	85.1	22	212	12	17.67	0	4/10
Jacob O'Sullivan	19	17	2	0	0	42	259	17.27	4	9	0	57	0	N/A	0	0/14
Adam Parkinson	14	12	2	0	0	34*	142	14.20	2	48.2	8	179	9	19.89	0	3/41
Mia Phelps	8	3	1	0	0	15	23	11.50	1	18.5	2	57	6	9.5	0	4/10
Dyandra Prins	6	3	3	0	0	1*	1	N/A	0	0	0	0	0	N/A	0	N/A
Neal Prowse	6	5	2	0	0	10	25	8.33	2	51.2	10	155	9	17.22	0	4/42
Cameron Pryor	14	5	1	0	0	11	16	4.00	0	23.5	3	83	6	13.83	0	3/5
Kaya Punter	5	4	0	0	1	57	90	22.50	1	39	5	127	12	10.58	0	3/17
Ellis Raymond	16	16	1	0	1	59	250	16.67	6	7	0	23	0	N/A	0	0/23
Nick Rigg	8	8	0	0	3	79	331	41.38	4/1	0	0	0	0	N/A	0	N/A
Jack Ritchie	3	2	0	0	1	55	100	50.00	0	0	0	0	0	N/A	0	N/A
Andrew Rochford	16	10	2	0	0	45	114	14.25	6	129.1	28	436	20	21.80	1	5/42
Archie Rochford	1	0	0	0	0	0	0	N/A	0	3	0	32	0	N/A	0	0/32
Josh Seward	21	10	3	0	0	41	121	17.29	1	232	60	694	47	14.77	5	7/36
Zara Shipp	14	9	1	0	1	70	111	13.88	1	22	2	84	0	N/A	0	0/1
Will Skinner	7	0	0	0	0	0	0	N/A	2	57	19	129	8	16.13	0	3/9
Matthew Sunshine	16	13	2	0	1	54*	189	17.18	5	147.2	26	462	32	14.44	1	5/27
Emma Thatcher	25	8	2	0	0	26	46	7.67	5	94.3	13	324	23	14.09	0	4/22
Lachlan Trewartha	19	9	5	0	0	17*	52	13.00	3	156.3	46	414	19	21.79	0	3/20
Zach Trewartha	18	18	0	0	1	57	338	18.78	6	0	0	0	0	N/A	0	N/A
Mikaela Turik	19	13	3	0	0	45	196	19.60	5	78	6	306	13	23.54	0	3/25
Sarah Turner	8	5	1	0	0	20	40	10.00	1	0	0	0	0	N/A	0	N/A
Michael Visser	1	1	0	0	0	8	8	8.00	1	10	2	18	1	18	0	1/18
Isaiah Vumbaca	22	18	1	0	2	55	298	17.53	3	74.1	7	282	8	35.25	0	4/52
James Waddington	18	11	6	0	0	33*	123	24.60	9	190.5	34	549	38	14.45	0	4/47
Simon Waddington	15	8	1	0	2	70	229	32.71	7	43.5	4	151	3	50.33	0	1/0
Luke Watts	4	3	1	0	0	34*	37	18.50	1	8	0	27	2	13.50	0	1/0
Sam Webber	16	16	3	0	1	69	326	25.08	29/2	0	0	0	0	N/A	0	N/A
Logan Weston	1	1	0	0	0	31	31	31.00	0	0	0	0	0	N/A	0	N/A
Dominic Wheeler	18	18	4	1	4	104*	515	36.79	27/1	0	0	0	0	N/A	0	N/A
Mason White	9	4	2	0	0	5	6	3.00	1	5	0	29	1	29.00	0	1/11
Darcey Whiteley	21	11	2	0	0	19	72	8.00	4	92.3	18	241	17	14.18	0	4/3
Joshua Wigney	17	9	2	0	0	16	35	5.00	4	154.4	30	507	31	16.35	1	5/71
Hayden Williams	16	6	4	0	1	52*	59	29.50	1	154	27	452	37	12.22	1	5/26
Jasmin Wilson	14	6	1	0	0	10	15	3.00	2	61.3	6	240	12	20.00	0	4/9
Isabella Zovi	26	18	4	0	4	87*	470	33.57	2	19	2	94	2	47.00	0	1/14
		_0		0		0,		00.07	_				_			-/ - '

Note: Stats include all 1st Grade One Day and T20 matches, but do not include PG's or Green Shield stats.





#### **Club Records 1878 - 2023**

FIRST GRADE MEN	Name	Record	Year
Highest Individual Score	M Phelps	233*	1999-00
Highest Season Aggregate	A Crosthwaite	1,455	2014-15
Highest Season Average	J Burke	80.75	1947-48
Most Wickets in a Season	J Randall	78	1909-10
Best Bowling Average	J Burke	6.13	1952-53
		9 for 24	1923-24
Best Bowling Figures	J.M Gregory  J Lenton		2022-23
Most Dismissals by a Wicketkeeper	Jenton	60 (53ct/7st)	2022-23
SECOND GRADE MEN	Name	Record	Year
Highest Individual Score	C A Glassock	261	2001-02
Highest Season Aggregate	D Gee	843	1904-05
Highest Season Average	A Lowe	86.70	2012-13
Most Wickets in a Season	J Randall	88	1904-05
Best Bowling Average	R Walton	6.54	1972-73
Best Bowling Figures	R Bennett	9 for 30	1948-49
Most Dismissals by a Wicketkeeper	A Dignan	45 (36ct/9st)	1996-97
Wiest Bishinssals by a Wieketkeeper	7, 5,6,10,1	.5 (5554,5564	1330 37
THIRD GRADE MEN	Name	Record	Year
Highest Individual Score	B Clemow	287*	1992-93
Highest Season Aggregate	G Lowe	973	1930-31
Highest Season Average	R Farnell	84.33	1920-21
Most Wickets in a Season	F Brand	79	1922-23
Best Bowling Average	F Lawler	5.81	1899-00
Best Bowling Figures	F Ames	10 for 33	1920-21
Most Dismissals by a Wicketkeeper	B Bilton	38 (34ct/4st)	1986-87
	R Holmes	38 (32ct/6st)	1979-80
FOURTH GRADE MEN	Name	Record	Year
Highest Individual Score	J Gurd	202	1953-54
Highest Season Aggregate	R Hamman	672	2013-14
Highest Season Average	D Patterson	62.80	1982-83
Most Wickets in a Season	W Bassett	97	1936-37
Best Bowling Average	G Tucker	5.53	1991-92
Best Bowling Figures	G Blades	10 for 27	1959-60
Most Dismissals by a Wicketkeeper	J Petersen	38 (37ct/1st)	2013-14
FIFTH CRADE MEN	Nama	Doord	Voor
FIFTH GRADE MEN	Name	Record	Year
Highest Individual Score	L Anderson	201	2011-12
Highest Season Aggregate	J Stewart	694	1981-82
Highest Season Average	D Wheeler	110.25	2017-18
Most Wickets in a Season	J Maher	55	1981-82
Best Bowling Average	S Hole	7.20	2011-12
Best Bowling Figures	M Youell	9 for 37	1995-96
Most Dismissals by a Wicketkeeper	S Webber	35 (27ct/8st)	2009-10





Highest Individual Score	POIDEVIN-GRAY SHIELD	Name	Record	Year
Highest Season Aggregate         W Athey         465         1977-78           Highest Season Average         I Howell         198.00         1965-66           Most Wickets in a Season         P Philpott         38         1950-51           Best Bowling Average         G Juul         5.80         1995-96           Best Bowling Figures         P Proufoot         10 for 88         1953-54           Most Dismissals by a Wicketkeeper         A Lowe         16 (13ct/3st)         2012-13           AW GREEN SHIELD         Name         Record         Year           Highest Individual Score         B Shoebridge         169         1988-89           Highest Season Aggregate         J Davies         501         2018-19           Highest Season Aggregate         J Davies         501         2018-19           Highest Individual Score         B Baldes         10 for 14         1956-57           Best Bowling Average         D Hanlin         5.68         1944-45           Best Bowling Average         M Hanlin         5.68         1944-45           Best Bowling Average         S Worketkeeper         24 (10ct/14st)         2009-10           FIRST GRADE WOMEN         Name         Record         Year           Highest Individual				
Highest Season Average	_	_		
Most Wickets in a Season         P Philipott         38         1950-51           Best Bowling Figures         P Proudfoot         10 for 88         1953-54           Most Dismissals by a Wicketkeeper         A Lowe         16 (13ct/3st)         2012-13           AW GREEN SHIELD         Name         Record         Year           Highest Individual Score         B Shoebridge         169         1988-89           Highest Season Aggregate         J Davies         501         2018-19           Highest Season Average         D Hanlin         5.68         1944-45           Best Bowling Rigures         G Blades         10 for 14         1959-60           Most Dismissals by a Wicketkeeper         S Webber         24 (10ct/14st)         2009-10           FIRST GRADE WOMEN         Name         Record         Year           Highest Season Aggregate         S Horley         129*         2021-22           Most Wickets in a Season         S Horley         92.29         2021-22		,		
Best Bowling Average         G Juul         5.80         1995-96           Best Bowling Figures         P Proudfoot         10 for 88         1953-354           Most D Ismissals by a Wicketkeeper         A Lowe         16 (13ct/3st)         2012-13           AW GREEN SHIELD         Name         Record         Year           Highest Season Aggregate         J Davies         501         2018-19           Most Wickets in a Season         J Barnes         41         1956-57           Best Bowling Figures         G Blades         10 for 14         1959-60           Most Dismissals by a Wicketkeeper         S Webber         24 (10ct/14st)         2009-10           FIRST GRADE WOMEN         Name         Record         Year           Highests Individual Score         S Horley         129+         2021-22           Highest Individual Score         S Horley         129+         2021-22           Most Wickets in a Season         A Forley         12         2021-22           Most Wicke				
Best Bowling Figures         P Proudfoot         10 for 88         1953-54           Most Dismissals by a Wicketkeeper         A Lowe         16 (13ct/3st)         2012-13           AW GREEN SHIELD         Name         Record         Year           Highest Individual Score         B Shoebridge         169         1988-89           Highest Season Aggregate         J Davies         501         2018-19           Highest Season Aggregate         J Davies         501         2018-19           Highest Season Average         C Merchant         219,00         1999-00           Most Wickets in a Season         J Barnes         41         1956-67           Best Bowling Average         D Hanlin         5.68         1944-45           Best Bowling Figures         G Blades         10 for 14         1959-60           Most Dismissals by a Wicketkeeper         S Webber         24 (10ct/14st)         2009-10           FIRST GRADE WOMEN         Name         Record         Year           Highest Individual Score         S Horley         129*         2021-22           Highest Season Aggregate         K Horley         92.29         2021-22           Best Bowling Figures         C McLerie         6 for 24         2021-22				
Most Dismissals by a Wicketkeeper         A Lowe         16 (13ct/3st)         2012-13           AW GREN SHIELD         Name         Record         Year           Highest Lindividual Score         B. Shoebridge         169         1988-89           Highest Season Aggregate         J Davies         501         2018-19           Highest Season Average         C Merchant         219.00         1999-00           Most Wickets in a Season         J Barnes         41         1956-57           Best Bowling Average         D Hanlin         5.68         1944-45           Best Bowling Figures         G Blades         10 for 14         1959-60           Most Dismissals by a Wicketkeeper         S Webber         24 (10ct/14st)         2009-10           FIRST GRADE WOMEN         Name         Record         Year           Highest Season Aggregate         S Horley         129*         2021-22           Highest Season Average         S Horley         92.29         2021-22           Most Wickets in a Season         S Horley         14         2021-22           Most Wickets in a Season         S Horley         14         2021-22           Most Wickets in a Season         M Cattle         6 for 24         2021-22           Most				
AW GREEN SHIELD         Name         Record         Year           Highest Individual Score         B Shoebridge         169         1988-89           Highest Season Aggregate         J Davies         501         2018-19           Highest Season Average         C Merchant         219.00         1999-00           Most Wickets in a Season         J Barnes         41         1956-57           Best Bowling Average         D Hanlin         5.68         1944-45           Best Bowling Figures         G Blades         10 for 14         1959-60           Most Dismissals by a Wicketkeeper         S Webber         24 (10ct/14st)         2009-10           FIRST GRADE WOMEN         Name         Record         Year           Highest Season Aggregate         S Horley         646         2021-22           Highest Season Aggregate         S Horley         646         2021-22           Most Wickets in a Season         S Horley         14         2021-22           Most Wickets in a Season         S Horley         14         2021-22           Most Wickets in a Season         K Castle         13.50         2022-23           Best Bowling Figures         K C McLerie         6 for 24         2021-22           Most Dismissals by a Wi				
Highest Individual Score         B Shoebridge         169         1988-89           Highest Season Aggregate         J Davies         501         2018-19           Highest Season Average         C Merchant         219.00         1999-00           Most Wickets in a Season         J Barnes         41         1956-57           Best Bowling Average         D Hanlin         5.68         1944-45           Best Bowling Figures         G Blades         10 for 14         1959-60           Most Diskinssals by a Wicketkeeper         S Webber         24 (10ct/14st)         2009-10           FIRST GRADE WOMEN         Name         Record         Year           Highest Individual Score         S Horley         1.29*         2021-22           Highest Season Aggregate         S Horley         646         2021-22           Highest Season Average         S Horley         92.29         2021-22           Most Wickets in a Season         S Horley         14         2021-22           Best Bowling Average         K Castle         13.50         2022-23           Best Bowling Figures         C McLerie         6 for 24         2021-22           Most Dismissals by a Wicketkeeper         M Turik         86*         2020-21           High	Most Dismissals by a Wicketkeeper	A Lowe	16 (13ct/3st)	2012-13
Highest Season Aggregate         J Davies         501         2018-19           Highest Season Average         C Merchant         219.00         1999-00           Most Wickets in a Season         J Barnes         41         1956-57           Best Bowling Average         D Hanlin         5.68         1944-45           Best Bowling Figures         G Blades         10 for 14         1959-60           Most Dismissals by a Wicketkeeper         S Webber         24 (10ct/14st)         2009-10           FIRST GRADE WOMEN         Name         Record         Year           Highest Individual Score         S Horley         122*         2021-22           Highest Season Aggregate         S Horley         646         2021-22           Highest Season Aggregate         S Horley         92.29         2021-22           Highest Season Average         K Castle         13.50         2022-23           Best Bowling Figures         C McLerie         6 for 24         2021-22           Most Dismissals by a Wicketkeeper         K Letcher         12 (6ct/6st)         2022-23           SECOND GRADE WOMEN         Name         Record         Year           Highest Season Aggregate         M Turik         86*         2020-21           Highe	AW GREEN SHIELD	Name	Record	Year
Highest Season Aggregate         J Davies         501         2018-19           Highest Season Average         C Merchant         219.00         1999-00           Most Wickets in a Season         J Barnes         41         1956-57           Best Bowling Average         D Hanlin         5.68         1944-45           Best Bowling Figures         G Blades         10 for 14         1959-60           Most Dismissals by a Wicketkeeper         S Webber         24 (10ct/14st)         2009-10           FIRST GRADE WOMEN         Name         Record         Year           Highest Individual Score         S Horley         129*         2021-22           Highest Season Aggregate         S Horley         646         2021-22           Highest Season Aggregate         S Horley         92.29         2021-22           Highest Season Average         K Castle         13.50         2022-23           Best Bowling Figures         C McLerie         6 for 24         2021-22           Most Dismissals by a Wicketkeeper         K Letcher         12 (6ct/6st)         2022-23           SECOND GRADE WOMEN         Name         Record         Year           Highest Season Aggregate         M Turik         86*         2020-21           Highe	Highest Individual Score	B Shoebridge	169	1988-89
Highest Season Average		O O		
Most Wickets in a Season         J Barnes         41         1956-57           Best Bowling Average         D Hanlin         5.68         1944-45           Best Bowling Figures         G Blades         10 for 14         1959-60           Most Dismissals by a Wicketkeeper         S Webber         24 (10ct/14st)         2009-10           FIRST GRADE WOMEN         Name         Record         Year           Highest Individual Score         S Horley         129*         2021-22           Highest Season Aggregate         S Horley         92.29         2021-22           Highest Season Average         S Horley         14         2021-22           Most Wickets in a Season         S Horley         14         2021-22           Best Bowling Average         K Castle         13.50         2022-23           Best Bowling Figures         C McLerie         6 for 24         2021-22           Most Dismissals by a Wicketkeeper         K Letcher         12 (6ct/6st)         2022-23           SECOND GRADE WOMEN         Name         Record         Year           Highest Season Aggregate         M Turik         86*         2020-21           Highest Individual Score         M Turik         58.11         2020-21           Most Wickets				
Best Bowling Average         D Hanlin         5.68         1944-45           Best Bowling Figures         G Blades         10 for 14         1959-60           Most Dismissals by a Wicketkeeper         S Webber         24 (10ct/14st)         2009-10           FIRST GRADE WOMEN         Name         Record         Year           Highest Individual Score         S Horley         646         2021-22           Highest Season Aggregate         S Horley         92.29         2021-22           Most Wickets in a Season         S Horley         14         2021-22           Most Wickets in a Season         S Horley         14         2021-22           Most Wickets in a Season         S Horley         14         2021-22           Most Wickets in a Season         S Horley         14         2021-22           Most Wickets in a Season         K Castle         13,50         2022-23           Best Bowling Figures         C McLerie         6 for 24         2021-22           Most Dismissals by a Wicketkeeper         K Letcher         12 (6ct/6st)         2022-23           SECOND GRADE WOMEN         Name         Record         Year           Highest Season Aggregate         M Turik         58.11         2020-21           Highest				
Best Bowling Figures         G Blades         10 for 14         1959-60           Most Dismissals by a Wicketkeeper         S Webber         24 (10ct/14st)         2009-10           FIRST GRADE WOMEN         Name         Record         Year           Highest Individual Score         S Horley         129*         2021-22           Highest Season Aggregate         S Horley         646         2021-22           Highest Season Average         S Horley         92.29         2021-22           Most Wickets in a Season         S Horley         14         2021-22           Best Bowling Average         K Castle         13.50         2022-23           Best Bowling Figures         C McLerie         6 for 24         2021-22           Most Dismissals by a Wicketkeeper         K Letcher         12 (6ct/6st)         2022-23           SECOND GRADE WOMEN         Name         Record         Year           Highest Individual Score         M Turik         86*         2020-21           Highest Season Aggregate         M Turik         58.11         2020-21           Most Wickets in a Season         M Turik         6.45         2020-21           Best Bowling Average         M Turik         8 for 16         2020-21           Most Dis				
Most Dismissals by a Wicketkeeper         S Webber         24 (10ct/14st)         2009-10           FIRST GRADE WOMEN         Name         Record         Year           Highest Individual Score         S Horley         129*         2021-22           Highest Season Aggregate         S Horley         646         2021-22           Highest Season Ayerage         S Horley         92.29         2021-22           Most Wickets in a Season         S Horley         14         2021-22           Best Bowling Average         K Castle         13.50         2022-23           Best Bowling Figures         C McLerie         6 for 24         2021-22           Most Dismissals by a Wicketkeeper         K Letcher         12 (6ct/6st)         2022-23           SECOND GRADE WOMEN         Name         Record         Year           Highest Individual Score         M Turik         86*         2020-21           Highest Season Ayerage         M Turik         523         2020-21           Most Wickets in a Season         M Turik         29         2020-21           Best Bowling Average         M Turik         8 for 16         2020-21           Best Bowling Figures         M Turik         8 for 16         2020-21           Most Dismissals				
FIRST GRADE WOMEN				
Highest Individual Score         S Horley         129*         2021-22           Highest Season Aggregate         S Horley         646         2021-22           Highest Season Average         S Horley         92.29         2021-22           Most Wickets in a Season         S Horley         14         2021-22           Best Bowling Average         K Castle         13.50         2022-23           Best Bowling Figures         C McLerie         6 for 24         2021-22           Most Dismissals by a Wicketkeeper         K Letcher         12 (6ct/6st)         2022-23           SECOND GRADE WOMEN         Name         Record         Year           Highest Individual Score         M Turik         86*         2020-21           Highest Season Aggregate         M Turik         58.11         2020-21           Highest Season Average         M Turik         58.11         2020-21           Most Wickets in a Season         M Turik         6.45         2020-21           Best Bowling Figures         M Turik         8 for 16         2020-21           Best Bowling Figures         M Turik         8 for 16         2020-21           Most Dismissals by a Wicketkeeper         S Hughes         71*         2022-23           THIRD GRADE	Wost Distrissals by a Wicketkeeper	2 Mennel	24 (1001/1451)	2009-10
Highest Season Aggregate S Horley 646 2021-22 Highest Season Average S Horley 92.29 2021-22 Most Wickets in a Season S Horley 14 2021-22 Best Bowling Average K Castle 13.50 2022-23 Best Bowling Figures C McLerie 6 for 24 2021-22 Most Dismissals by a Wicketkeeper K Letcher 12 (6ct/6st) 2022-23  SECOND GRADE WOMEN Name Record Year Highest Individual Score M Turik 86* 2020-21 Highest Season Aggregate M Turik 523 2020-21 Highest Season Average M Turik 58.11 2020-21 Most Wickets in a Season M Turik 29 2020-21 Best Bowling Figures M Turik 6.45 2020-21 Best Bowling Average M Turik 8 for 16 2020-21 Most Dismissals by a Wicketkeeper S Hughes 14 (12ct/2st) 2022-23  THIRD GRADE WOMEN Name Record Year Highest Individual Score S Hughes 71* 2021-22 Highest Season Aggregate R Hough 347 2022-23 Highest Season Aggregate R Hough 347 2022-23 Highest Season Aggregate R Hough 347 2022-23 Highest Season Average K Crawford 67.25 2019-20 Most Wickets in a Season S Molyneux 21 2022-23 Best Bowling Figures S Molyneux 6 for 9 2022-23 Best Bowling Figures S Molyneux 6 for 9 2022-23 Most Dismissals by a Wicketkeeper S Hughes 16 (15ct/1st) 2020-21  BREWER SHELD Name Record Year Highest Individual Score R Medley 90* 2018-19 Highest Season Aggregate H Moss 361 2022-23 Highest Season Aggregate H Moss 361 2022-23 Highest Season Average H Moss 361 2022-23 Best Bowling Figures C D D Preez 5 for 10 2021-22	FIRST GRADE WOMEN	Name	Record	Year
Highest Season Aggregate S Horley 646 2021-22 Highest Season Average S Horley 92.29 2021-22 Most Wickets in a Season S Horley 14 2021-22 Best Bowling Average K Castle 13.50 2022-23 Best Bowling Figures C McLerie 6 for 24 2021-22 Most Dismissals by a Wicketkeeper K Letcher 12 (6ct/6st) 2022-23  SECOND GRADE WOMEN Name Record Year Highest Individual Score M Turik 86* 2020-21 Highest Season Aggregate M Turik 523 2020-21 Highest Season Average M Turik 58.11 2020-21 Highest Season Average M Turik 29 2020-21 Best Bowling Figures M Turik 6.45 2020-21 Best Bowling Figures M Turik 8 for 16 2020-21 Most Dismissals by a Wicketkeeper S Hughes 14 (12ct/2st) 2022-23  THIRD GRADE WOMEN Name Record Year Highest Individual Score S Hughes 71* 2021-22 Highest Season Aggregate R Hough 347 2022-23 Highest Season Average K Crawford 67.25 2019-20 Most Wickets in a Season S Molyneux 21 2022-23 Highest Season Average M Nel 9.67 2020-21 Best Bowling Figures S Molyneux 6 for 9 2022-23 Most Dismissals by a Wicketkeeper S Hughes 16 (15ct/1st) 2020-21  BREWER SHELD Name Record Year Highest Individual Score R Medley 90* 2022-23 Highest Season Aggregate H Moss 361 2022-23 Highest Season Aggregate H Moss 36.10 2022-23 Highest Season Average H Moss 36.10 2022-23 Most Wickets in a Season L Hughes 30 2022-23 Most Wickets in a Season L Hughes 30 2022-23 Best Bowling Figures C Du Preez 5 for 10	Highest Individual Score	S Horley	129*	2021-22
Highest Season Average         S Horley         92.29         2021-22           Most Wickets in a Season         S Horley         14         2021-22           Best Bowling Average         K Castle         13.50         2022-23           Best Bowling Figures         C McLerie         6 for 24         2021-22           Most Dismissals by a Wicketkeeper         K Letcher         12 (6ct/6st)         2022-23           SECOND GRADE WOMEN         Name         Record         Year           Highest Season Aggregate         M Turik         86*         2020-21           Highest Season Aggregate         M Turik         523         2020-21           Highest Season Average         M Turik         58.11         2020-21           Most Wickets in a Season         M Turik         29         2020-21           Best Bowling Average         M Turik         8 for 16         2020-21           Best Bowling Figures         M Turik         8 for 16         2020-21           Most Dismissals by a Wicketkeeper         S Hughes         71*         2021-22           Highest Individual Score         S Hughes         71*         2021-22           Highest Season Aggregate         R Hough         347         2022-23           Highest Season Av	Highest Season Aggregate	S Horley	646	2021-22
Most Wickets in a Season         S Horley         14         2021-22           Best Bowling Average         K Castle         13.50         2022-23           Best Bowling Figures         C McLerie         6 for 24         2021-22           Most Dismissals by a Wicketkeeper         K Letcher         12 (6ct/6st)         2022-23           SECOND GRADE WOMEN         Name         Record         Year           Highest Individual Score         M Turik         86*         2020-21           Highest Season Aggregate         M Turik         52.3         2020-21           Highest Season Average         M Turik         58.11         2020-21           Most Wickets in a Season         M Turik         6.45         2020-21           Best Bowling Average         M Turik         8 for 16         2020-21           Best Bowling Figures         M Turik         8 for 16         2020-21           Most Dismissals by a Wicketkeeper         S Hughes         71*         2021-22           Most Dismissals by a Wicketkeeper         S Hughes         71*         2021-22           Highest Season Aggregate         R Hough         347         2022-23           Highest Season Average         K Crawford         67.25         2019-20           Mos		·	92.29	2021-22
Best Bowling Average         K Castle         13.50         2022-23           Best Bowling Figures         C McLerie         6 for 24         2021-22           Most Dismissals by a Wicketkeeper         K Letcher         12 (6ct/6st)         2022-23           SECOND GRADE WOMEN         Name         Record         Year           Highest Individual Score         M Turik         86*         2020-21           Highest Season Aggregate         M Turik         523         2020-21           Highest Season Average         M Turik         58.11         2020-21           Most Wickets in a Season         M Turik         29         2020-21           Best Bowling Average         M Turik         6.45         2020-21           Best Bowling Figures         M Turik         8 for 16         2020-21           Best Bowling Figures         M Turik         8 for 16         2020-21           Most Dismissals by a Wicketkeeper         S Hughes         71*         2022-23           Highest Season Aggregate         R Hough         347         2022-23           Highest Season Average         K Crawford         67.25         2019-20           Most Wickets in a Season         S Molyneux         21         2022-23           Most Dismissals b		,		
Best Bowling Figures         C McLerie         6 for 24         2021-22           Most Dismissals by a Wicketkeeper         K Letcher         12 (6ct/6st)         2022-23           SECOND GRADE WOMEN         Name         Record         Year           Highest Individual Score         M Turik         86*         2020-21           Highest Season Aggregate         M Turik         523         2020-21           Highest Season Average         M Turik         29         2020-21           Most Wickets in a Season         M Turik         6.45         2020-21           Best Bowling Figures         M Turik         8 for 16         2020-21           Best Bowling Figures         M Turik         8 for 16         2020-21           Most Dismissals by a Wicketkeeper         S Hughes         14 (12ct/2st)         2022-23           THIRD GRADE WOMEN         Name         Record         Year           Highest Individual Score         S Hughes         71*         2021-22           Highest Season Aggregate         R Hough         347         2022-23           Highest Season Average         K Crawford         67.25         2019-20           Most Wickets in a Season         S Molyneux         21         2022-23           Best Bowling				
Most Dismissals by a Wicketkeeper         K Letcher         12 (6ct/6st)         2022-23           SECOND GRADE WOMEN         Name         Record         Year           Highest Individual Score         M Turik         86*         2020-21           Highest Season Aggregate         M Turik         523         2020-21           Highest Season Aggregate         M Turik         58.11         2020-21           Most Wickets in a Season         M Turik         29         2020-21           Best Bowling Average         M Turik         6.45         2020-21           Best Bowling Figures         M Turik         8 for 16         2020-21           Best Bowling Figures         M Turik         8 for 16         2020-21           Most Dismissals by a Wicketkeeper         S Hughes         14 (12ct/2st)         2022-23           THIRD GRADE WOMEN         Name         Record         Year           Highest Individual Score         S Hughes         71*         2021-22           Highest Season Aggregate         R Hough         347         2022-23           Hest Bowling Average         M Nel         9.67         2022-23           Best Bowling Figures         S Molyneux         6 for 9         2022-23           Most Dismissals by a Wi				
SECOND GRADE WOMEN Name Record Year Highest Individual Score M Turik 86* 2020-21 Highest Season Aggregate M Turik 523 2020-21 Highest Season Average M Turik 58.11 2020-21 Most Wickets in a Season M Turik 29 2020-21 Best Bowling Average M Turik 6.45 2020-21 Best Bowling Figures M Turik 8 for 16 2020-21 Best Bowling Figures M Turik 8 for 16 2020-21 Most Dismissals by a Wicketkeeper S Hughes 71* 2022-23  THIRD GRADE WOMEN Name Record Year Highest Individual Score S Hughes 71* 2022-23 Highest Season Aggregate R Hough 347 2022-23 Highest Season Average K Crawford 67.25 2019-20 Most Wickets in a Season S Molyneux 21 2022-23 Best Bowling Average M Nel 9.67 2020-21 Best Bowling Figures S Molyneux 6 for 9 2022-23 Most Dismissals by a Wicketkeeper S Hughes 16 (15ct/1st) 2020-21  BREWER SHIELD Name Record Year Highest Season Aggregate H Moss 361 2022-23 Highest Season Aggregate H Moss 361 2022-23 Highest Season Average H Moss 361 2022-23 Host Wickets in a Season L Hughes 30 2022-23 Best Bowling Average J Mulcahy 5.19 2018-19 Best Bowling Figures C Du Preez 5 for 10				
Highest Individual Score         M Turik         86*         2020-21           Highest Season Aggregate         M Turik         523         2020-21           Highest Season Average         M Turik         58.11         2020-21           Most Wickets in a Season         M Turik         29         2020-21           Best Bowling Average         M Turik         6.45         2020-21           Best Bowling Figures         M Turik         8 for 16         2020-21           Most Dismissals by a Wicketkeeper         S Hughes         14 (12ct/2st)         2022-23           THIRD GRADE WOMEN         Name         Record         Year           Highest Individual Score         S Hughes         71*         2021-22           Highest Season Aggregate         R Hough         347         2022-23           Highest Season Average         K Crawford         67.25         2019-20           Most Wickets in a Season         S Molyneux         21         2022-23           Best Bowling Average         M Nel         9.67         2020-21           Best Bowling Figures         S Molyneux         6 for 9         2022-23           Most Dismissals by a Wicketkeeper         S Hughes         16 (15ct/1st)         2020-21           BREWER SHIEL	Wost Distrissais by a Wicketheeper	K Leterier	12 (000, 030)	2022-23
Highest Season Aggregate         M Turik         523         2020-21           Highest Season Average         M Turik         58.11         2020-21           Most Wickets in a Season         M Turik         29         2020-21           Best Bowling Average         M Turik         6.45         2020-21           Best Bowling Figures         M Turik         8 for 16         2020-21           Most Dismissals by a Wicketkeeper         S Hughes         14 (12ct/2st)         2022-23           THIRD GRADE WOMEN         Name         Record         Year           Highest Individual Score         S Hughes         71*         2021-22           Highest Season Aggregate         R Hough         347         2022-23           Highest Season Average         K Crawford         67.25         2019-20           Most Wickets in a Season         S Molyneux         21         2022-23           Best Bowling Average         M Nel         9.67         2020-21           Best Bowling Figures         S Molyneux         6 for 9         2022-23           Most Dismissals by a Wicketkeeper         S Hughes         16 (15ct/1st)         2020-21           BREWER SHIELD         Name         Record         Year           Highest Season Aggregate </td <td>SECOND GRADE WOMEN</td> <td>Name</td> <td>Record</td> <td>Year</td>	SECOND GRADE WOMEN	Name	Record	Year
Highest Season Average M Turik 58.11 2020-21  Most Wickets in a Season M Turik 29 2020-21  Best Bowling Average M Turik 6.45 2020-21  Best Bowling Figures M Turik 8 for 16 2020-21  Most Dismissals by a Wicketkeeper S Hughes 14 (12ct/2st) 2022-23  THIRD GRADE WOMEN Name Record Year  Highest Individual Score S Hughes 71* 2021-22  Highest Season Aggregate R Hough 347 2022-23  Highest Season Average K Crawford 67.25 2019-20  Most Wickets in a Season S Molyneux 21 2022-23  Best Bowling Average M Nel 9.67 2020-21  Best Bowling Figures S Molyneux 6 for 9 2022-23  Most Dismissals by a Wicketkeeper S Hughes 16 (15ct/1st) 2020-21  BREWER SHIELD Name Record Year  Highest Individual Score R Medley 90* 2018-19  Highest Season Aggregate H Moss 36.10 2022-23  Highest Season Average H Moss 36.10 2022-23  Most Wickets in a Season L Hughes 30 2022-23  Most Wickets in a Season L Hughes 5.19 2018-19  Best Bowling Figures C Du Preez 5 for 10	Highest Individual Score	M Turik	86*	2020-21
Most Wickets in a SeasonM Turik292020-21Best Bowling AverageM Turik6.452020-21Best Bowling FiguresM Turik8 for 162020-21Most Dismissals by a WicketkeeperS Hughes14 (12ct/2st)2022-23THIRD GRADE WOMENNameRecordYearHighest Individual ScoreS Hughes71*2021-22Highest Season AggregateR Hough3472022-23Highest Season AverageK Crawford67.252019-20Most Wickets in a SeasonS Molyneux212022-23Best Bowling AverageM Nel9.672020-21Best Bowling FiguresS Molyneux6 for 92022-23Most Dismissals by a WicketkeeperS Hughes16 (15ct/1st)2020-21BREWER SHIELDNameRecordYearHighest Individual ScoreR Medley90*2018-19Highest Season AggregateH Moss3612022-23Highest Season AverageH Moss36.102022-23Highest Season AverageH Moss36.102022-23Most Wickets in a SeasonL Hughes302022-23Best Bowling AverageJ Mulcahy5.192018-19Best Bowling FiguresC Du Preez5 for 102021-22	Highest Season Aggregate	M Turik	523	2020-21
Most Wickets in a SeasonM Turik292020-21Best Bowling AverageM Turik6.452020-21Best Bowling FiguresM Turik8 for 162020-21Most Dismissals by a WicketkeeperS Hughes14 (12ct/2st)2022-23THIRD GRADE WOMENNameRecordYearHighest Individual ScoreS Hughes71*2021-22Highest Season AggregateR Hough3472022-23Highest Season AverageK Crawford67.252019-20Most Wickets in a SeasonS Molyneux212022-23Best Bowling AverageM Nel9.672020-21Best Bowling FiguresS Molyneux6 for 92022-23Most Dismissals by a WicketkeeperS Hughes16 (15ct/1st)2020-21BREWER SHIELDNameRecordYearHighest Individual ScoreR Medley90*2018-19Highest Season AggregateH Moss3612022-23Highest Season AverageH Moss36.102022-23Highest Season AverageH Moss36.102022-23Most Wickets in a SeasonL Hughes302022-23Best Bowling AverageJ Mulcahy5.192018-19Best Bowling FiguresC Du Preez5 for 102021-22	Highest Season Average	M Turik	58.11	2020-21
Best Bowling Figures M Turik 8 for 16 2020-21  Most Dismissals by a Wicketkeeper S Hughes 14 (12ct/2st) 2022-23  THIRD GRADE WOMEN Name Record Year  Highest Individual Score S Hughes 71* 2021-22  Highest Season Aggregate R Hough 347 2022-23  Highest Season Average K Crawford 67.25 2019-20  Most Wickets in a Season S Molyneux 21 2022-23  Best Bowling Average M Nel 9.67 2020-21  Best Bowling Figures S Molyneux 6 for 9 2022-23  Most Dismissals by a Wicketkeeper S Hughes 16 (15ct/1st) 2020-21  BREWER SHIELD Name Record Year  Highest Individual Score R Medley 90* 2018-19  Highest Season Aggregate H Moss 36.1 2022-23  Highest Season Average H Moss 36.10 2022-23  Most Wickets in a Season L Hughes 30 2022-23  Best Bowling Average J Mulcahy 5.19 2018-19  Best Bowling Figures C Du Preez 5 for 10 2021-22	Most Wickets in a Season	M Turik	29	2020-21
Best Bowling Figures M Turik 8 for 16 2020-21  Most Dismissals by a Wicketkeeper S Hughes 14 (12ct/2st) 2022-23  THIRD GRADE WOMEN Name Record Year  Highest Individual Score S Hughes 71* 2021-22  Highest Season Aggregate R Hough 347 2022-23  Highest Season Average K Crawford 67.25 2019-20  Most Wickets in a Season S Molyneux 21 2022-23  Best Bowling Average M Nel 9.67 2020-21  Best Bowling Figures S Molyneux 6 for 9 2022-23  Most Dismissals by a Wicketkeeper S Hughes 16 (15ct/1st) 2020-21  BREWER SHIELD Name Record Year  Highest Individual Score R Medley 90* 2018-19  Highest Season Aggregate H Moss 36.10 2022-23  Highest Season Average H Moss 36.10 2022-23  Most Wickets in a Season L Hughes 30 2022-23  Best Bowling Average J Mulcahy 5.19 2018-19  Best Bowling Figures C Du Preez 5 for 10	Best Bowling Average	M Turik	6.45	2020-21
Most Dismissals by a WicketkeeperS Hughes14 (12ct/2st)2022-23THIRD GRADE WOMENNameRecordYearHighest Individual ScoreS Hughes71*2021-22Highest Season AggregateR Hough3472022-23Highest Season AverageK Crawford67.252019-20Most Wickets in a SeasonS Molyneux212022-23Best Bowling AverageM Nel9.672020-21Best Bowling FiguresS Molyneux6 for 92022-23Most Dismissals by a WicketkeeperS Hughes16 (15ct/1st)2020-21BREWER SHIELDNameRecordYearHighest Individual ScoreR Medley90*2018-19Highest Season AggregateH Moss3612022-23Highest Season AverageH Moss36.102022-23Most Wickets in a SeasonL Hughes302022-23Best Bowling AverageJ Mulcahy5.192018-19Best Bowling FiguresC Du Preez5 for 102021-22		M Turik	8 for 16	2020-21
Highest Individual ScoreS Hughes71*2021-22Highest Season AggregateR Hough3472022-23Highest Season AverageK Crawford67.252019-20Most Wickets in a SeasonS Molyneux212022-23Best Bowling AverageM Nel9.672020-21Best Bowling FiguresS Molyneux6 for 92022-23Most Dismissals by a WicketkeeperS Hughes16 (15ct/1st)2020-21BREWER SHIELDNameRecordYearHighest Individual ScoreR Medley90*2018-19Highest Season AggregateH Moss3612022-23Highest Season AverageH Moss36.102022-23Most Wickets in a SeasonL Hughes302022-23Best Bowling AverageJ Mulcahy5.192018-19Best Bowling FiguresC Du Preez5 for 102021-22	0 0			
Highest Individual ScoreS Hughes71*2021-22Highest Season AggregateR Hough3472022-23Highest Season AverageK Crawford67.252019-20Most Wickets in a SeasonS Molyneux212022-23Best Bowling AverageM Nel9.672020-21Best Bowling FiguresS Molyneux6 for 92022-23Most Dismissals by a WicketkeeperS Hughes16 (15ct/1st)2020-21BREWER SHIELDNameRecordYearHighest Individual ScoreR Medley90*2018-19Highest Season AggregateH Moss3612022-23Highest Season AverageH Moss36.102022-23Most Wickets in a SeasonL Hughes302022-23Best Bowling AverageJ Mulcahy5.192018-19Best Bowling FiguresC Du Preez5 for 102021-22				
Highest Season AggregateR Hough3472022-23Highest Season AverageK Crawford67.252019-20Most Wickets in a SeasonS Molyneux212022-23Best Bowling AverageM Nel9.672020-21Best Bowling FiguresS Molyneux6 for 92022-23Most Dismissals by a WicketkeeperS Hughes16 (15ct/1st)2020-21BREWER SHIELDNameRecordYearHighest Individual ScoreR Medley90*2018-19Highest Season AggregateH Moss3612022-23Highest Season AverageH Moss36.102022-23Most Wickets in a SeasonL Hughes302022-23Best Bowling AverageJ Mulcahy5.192018-19Best Bowling FiguresC Du Preez5 for 102021-22	THIRD GRADE WOMEN	Name	Record	Year
Highest Season AverageK Crawford67.252019-20Most Wickets in a SeasonS Molyneux212022-23Best Bowling AverageM Nel9.672020-21Best Bowling FiguresS Molyneux6 for 92022-23Most Dismissals by a WicketkeeperS Hughes16 (15ct/1st)2020-21BREWER SHIELDNameRecordYearHighest Individual ScoreR Medley90*2018-19Highest Season AggregateH Moss3612022-23Highest Season AverageH Moss36.102022-23Most Wickets in a SeasonL Hughes302022-23Best Bowling AverageJ Mulcahy5.192018-19Best Bowling FiguresC Du Preez5 for 102021-22	Highest Individual Score	S Hughes	71*	2021-22
Most Wickets in a SeasonS Molyneux212022-23Best Bowling AverageM Nel9.672020-21Best Bowling FiguresS Molyneux6 for 92022-23Most Dismissals by a WicketkeeperS Hughes16 (15ct/1st)2020-21BREWER SHIELDNameRecordYearHighest Individual ScoreR Medley90*2018-19Highest Season AggregateH Moss3612022-23Highest Season AverageH Moss36.102022-23Most Wickets in a SeasonL Hughes302022-23Best Bowling AverageJ Mulcahy5.192018-19Best Bowling FiguresC Du Preez5 for 102021-22	Highest Season Aggregate	R Hough	347	2022-23
Best Bowling AverageM Nel9.672020-21Best Bowling FiguresS Molyneux6 for 92022-23Most Dismissals by a WicketkeeperS Hughes16 (15ct/1st)2020-21BREWER SHIELDNameRecordYearHighest Individual ScoreR Medley90*2018-19Highest Season AggregateH Moss3612022-23Highest Season AverageH Moss36.102022-23Most Wickets in a SeasonL Hughes302022-23Best Bowling AverageJ Mulcahy5.192018-19Best Bowling FiguresC Du Preez5 for 102021-22	Highest Season Average	I/ Currente and	67.25	2010 20
Best Bowling FiguresS Molyneux6 for 92022-23Most Dismissals by a WicketkeeperS Hughes16 (15ct/1st)2020-21BREWER SHIELDNameRecordYearHighest Individual ScoreR Medley90*2018-19Highest Season AggregateH Moss3612022-23Highest Season AverageH Moss36.102022-23Most Wickets in a SeasonL Hughes302022-23Best Bowling AverageJ Mulcahy5.192018-19Best Bowling FiguresC Du Preez5 for 102021-22		K Crawford	67.25	2019-20
Best Bowling FiguresS Molyneux6 for 92022-23Most Dismissals by a WicketkeeperS Hughes16 (15ct/1st)2020-21BREWER SHIELDNameRecordYearHighest Individual ScoreR Medley90*2018-19Highest Season AggregateH Moss3612022-23Highest Season AverageH Moss36.102022-23Most Wickets in a SeasonL Hughes302022-23Best Bowling AverageJ Mulcahy5.192018-19Best Bowling FiguresC Du Preez5 for 102021-22				
Most Dismissals by a WicketkeeperS Hughes16 (15ct/1st)2020-21BREWER SHIELDNameRecordYearHighest Individual ScoreR Medley90*2018-19Highest Season AggregateH Moss3612022-23Highest Season AverageH Moss36.102022-23Most Wickets in a SeasonL Hughes302022-23Best Bowling AverageJ Mulcahy5.192018-19Best Bowling FiguresC Du Preez5 for 102021-22	Most Wickets in a Season	S Molyneux	21	2022-23
Highest Individual ScoreR Medley90*2018-19Highest Season AggregateH Moss3612022-23Highest Season AverageH Moss36.102022-23Most Wickets in a SeasonL Hughes302022-23Best Bowling AverageJ Mulcahy5.192018-19Best Bowling FiguresC Du Preez5 for 102021-22	Most Wickets in a Season Best Bowling Average	S Molyneux M Nel	<b>21</b> 9.67	<b>2022-23</b> 2020-21
Highest Individual ScoreR Medley90*2018-19Highest Season AggregateH Moss3612022-23Highest Season AverageH Moss36.102022-23Most Wickets in a SeasonL Hughes302022-23Best Bowling AverageJ Mulcahy5.192018-19Best Bowling FiguresC Du Preez5 for 102021-22	Most Wickets in a Season Best Bowling Average Best Bowling Figures	S Molyneux M Nel S Molyneux	<b>21</b> 9.67 <b>6 for 9</b>	<b>2022-23</b> 2020-21 <b>2022-23</b>
Highest Season AggregateH Moss3612022-23Highest Season AverageH Moss36.102022-23Most Wickets in a SeasonL Hughes302022-23Best Bowling AverageJ Mulcahy5.192018-19Best Bowling FiguresC Du Preez5 for 102021-22	Most Wickets in a Season Best Bowling Average Best Bowling Figures Most Dismissals by a Wicketkeeper	S Molyneux M Nel S Molyneux S Hughes	21 9.67 6 for 9 16 (15ct/1st)	2022-23 2020-21 2022-23 2020-21
Highest Season AverageH Moss36.102022-23Most Wickets in a SeasonL Hughes302022-23Best Bowling AverageJ Mulcahy5.192018-19Best Bowling FiguresC Du Preez5 for 102021-22	Most Wickets in a Season Best Bowling Average Best Bowling Figures Most Dismissals by a Wicketkeeper BREWER SHIELD	S Molyneux M Nel S Molyneux S Hughes Name	21 9.67 6 for 9 16 (15ct/1st) Record	2022-23 2020-21 2022-23 2020-21 Year
Most Wickets in a SeasonL Hughes302022-23Best Bowling AverageJ Mulcahy5.192018-19Best Bowling FiguresC Du Preez5 for 102021-22	Most Wickets in a Season Best Bowling Average Best Bowling Figures Most Dismissals by a Wicketkeeper BREWER SHIELD Highest Individual Score	S Molyneux M Nel S Molyneux S Hughes  Name R Medley	21 9.67 6 for 9 16 (15ct/1st) Record 90*	2022-23 2020-21 2022-23 2020-21 Year 2018-19
Best Bowling AverageJ Mulcahy5.192018-19Best Bowling FiguresC Du Preez5 for 102021-22	Most Wickets in a Season Best Bowling Average Best Bowling Figures Most Dismissals by a Wicketkeeper BREWER SHIELD Highest Individual Score Highest Season Aggregate	S Molyneux M Nel S Molyneux S Hughes  Name R Medley H Moss	21 9.67 6 for 9 16 (15ct/1st) Record 90* 361	2022-23 2020-21 2022-23 2020-21 Year 2018-19 2022-23
Best Bowling Figures C Du Preez 5 for 10 2021-22	Most Wickets in a Season Best Bowling Average Best Bowling Figures Most Dismissals by a Wicketkeeper BREWER SHIELD Highest Individual Score Highest Season Aggregate	S Molyneux M Nel S Molyneux S Hughes  Name R Medley H Moss	21 9.67 6 for 9 16 (15ct/1st) Record 90* 361	2022-23 2020-21 2022-23 2020-21 Year 2018-19 2022-23
	Most Wickets in a Season Best Bowling Average Best Bowling Figures Most Dismissals by a Wicketkeeper BREWER SHIELD Highest Individual Score Highest Season Aggregate Highest Season Average	S Molyneux M Nel S Molyneux S Hughes  Name R Medley H Moss H Moss	21 9.67 6 for 9 16 (15ct/1st) Record 90* 361 36.10	2022-23 2020-21 2022-23 2020-21 Year 2018-19 2022-23 2022-23
Most Dismissals by a Wicketkeeper S Hiskett-Jones 8 (3ct/5st) 2021-22	Most Wickets in a Season Best Bowling Average Best Bowling Figures Most Dismissals by a Wicketkeeper  BREWER SHIELD Highest Individual Score Highest Season Aggregate Highest Season Average Most Wickets in a Season	S Molyneux M Nel S Molyneux S Hughes  Name R Medley H Moss H Moss L Hughes	21 9.67 6 for 9 16 (15ct/1st) Record 90* 361 36.10 30	2022-23 2020-21 2022-23 2020-21 Year 2018-19 2022-23 2022-23
	Most Wickets in a Season Best Bowling Average Best Bowling Figures Most Dismissals by a Wicketkeeper  BREWER SHIELD Highest Individual Score Highest Season Aggregate Highest Season Average Most Wickets in a Season Best Bowling Average	S Molyneux M Nel S Molyneux S Hughes  Name R Medley H Moss H Moss L Hughes J Mulcahy	21 9.67 6 for 9 16 (15ct/1st) Record 90* 361 36.10 30 5.19	2022-23 2020-21 2022-23 2020-21 Year 2018-19 2022-23 2022-23 2022-23 2018-19





#### **Club Record Partnerships**

FI	IRST	GR	Δ	DE	

WICKET	RUNS	BATSMEN & THEIR SCORES	OPPONENT	SEASON
1 <sup>ST</sup>	271	R Fry (159) & G Bush (125)	North Sydney	1990-91
2 <sup>ND</sup>	319	M Bevan (227) & R Fry (114)	Balmain	1997-98
3 <sup>RD</sup>	301	T Cruickshank (175) & C Merchant (125)	Sydney University	2006-07
4 <sup>TH</sup>	231*	M Bevan (152*) & S Bradstreet (107*)	Sutherland	1995-96
5 <sup>TH</sup>	221	M Phelps (196) & M Faraday (95)	Sutherland	2001-02
6 <sup>TH</sup>	208	B Adrian (123) & J Gwynne (82)	Mosman	1945-46
7 <sup>TH</sup>	188	J Ritchie (128) & A Baker (62)	Northern Districts	2012-13
8 <sup>TH</sup>	186*	L Gwynne (147*) & R Freeman (94*)	St George	1924-25
9 <sup>TH</sup>	127	W Rogers (70) & R Bubb (61)	Northern District	1925-26
10 <sup>TH</sup>	105	C Harris (65) & G Dunlop (55*)	North Sydney	1925-26

#### SECOND GRADE

WICKET	RUNS	BATSMEN & THEIR SCORES	OPPONENT	SEASON
1 <sup>ST</sup>	219	A Turner (137) & N Travers (81)	Glebe	1963-64
2 <sup>ND</sup>	239	I Howell (114) & S Mesite (107)	Sutherland	1976-77
3 <sup>RD</sup>	195	C A Glassock (261) & P Brenner (89)	Sutherland	2001-02
4 <sup>TH</sup>	236	L Weston (206) & T Kaye (102*)	St George	2017-18
5 <sup>TH</sup>	177*	D Felton (101*) & J Stewart (75*)	Mosman	1972-73
6 <sup>TH</sup>	223	C A Glassock (261) & R Fry (87)	Sutherland	2001-02
<b>7</b> <sup>TH</sup>	210*	B Bryant (150*) & T Kaye (84*)	Sydney	2022-23
8 <sup>TH</sup>	189	G Evans (135) & G Boyer (84*)	Mosman	1994-95
9 <sup>TH</sup>	137	T Beatty (98) & L Diserens (43)	Gordon	2013-14
10 <sup>TH</sup>	101	D Ogilvy (67*) & J Ferguson (34)	Glebe	1904-05

#### THIRD GRADE

WICKET	RUNS	BATSMEN & THEIR SCORES	OPPONENT	SEASON
1 <sup>ST</sup>	253	S Hole (104) & B Mendel (157)	Bankstown	2022-23
2 <sup>ND</sup>	176	A Gummer (115*) & M Cole (66*)	North Sydney	2014-15
3 <sup>RD</sup>	266	R Parker (158) & R Hamman (143)	North Sydney	2006-07
$4^{TH}$	227*	J Daly (102*) & J O'Sullivan (128*)	UNSW	2019-20
5 <sup>TH</sup>	190*	B Clemow (287*) & P Procopis (48*)	Bankstown	1992-93
6 <sup>TH</sup>	142	D Stevenson (116) & J Castrisos (90)	Balmain	2001-02
7 <sup>TH</sup>	120	G Beard (88) & P Stabback (30)	Waverley	1968-69
8 <sup>TH</sup>	133*	B Clemow (71*) & J Warn (58*)	University of NSW	2002-03
9 <sup>TH</sup>	223	C Woods (135) & A Freeman (112*)	St George	1899-1900
10 <sup>TH</sup>	91	C Hughes (69*) & G Holmes (18)	Campbelltown	1988-89

#### FOURTH GRADE

WICKET	RUNS	BATSMEN & THEIR SCORES	OPPONENT	SEASON
1 <sup>ST</sup>	273	B D'Arcy (114*) & L Edgell (152)	Campbelltown-Camden	2015-16
2 <sup>ND</sup>	173	S Hole (117) & W Wolter (68)	Gordon	2015-16
3 <sup>RD</sup>	158	J Cox (95) & C M Glassock (73)	Balmain	2002-03
$4^{TH}$	225	J Baker (151) & A Baker (123)	Sydney University	2006-07
5 <sup>TH</sup>	173	A Ward (114) & G Hill (71*)	Petersham	1973-74
6 <sup>TH</sup>	260	A Parkinson (141) & C Mueller (128)	Hawkesbury	2001-02
7 <sup>TH</sup>	142	W Evans (132) & M Ferguson (58)	Randwick-Petersham	2007-08
8 <sup>TH</sup>	151	S Waddington (130*) & S Griffiths (68)	Bankstown	2004-05





MUCKET	DLING	DATCAMEN & THEIR COORES	ODDONENT	CEACON
WICKET	RUNS	BATSMEN & THEIR SCORES	OPPONENT	SEASON
9 <sup>TH</sup>	114*	J Pitt (67*) & W Hawkins (50*)	North Sydney	1935-36
<b>10</b> <sup>TH</sup>	120	F Noack (58*) & G Cumming (57)	Sydney	2022-23
FIFTH GRADE				
WICKET	RUNS	BATSMEN & THEIR SCORES	OPPONENT	SEASON
1 <sup>ST</sup>	187	D Wheeler (157*) & B Mendel (76)	North Sydney	2017-18
2 <sup>ND</sup>	252	D Wheeler (117) & J Pickering (128)	Randwick-Petersham	2017-18
3 <sup>RD</sup>	166	J O'Sullivan (93) & G Isaacs (82)	Northern District	2017-18
4 <sup>TH</sup>	198	W Outred (100) & M Edwards (103)	Randwick-Petersham	2016-17
5 <sup>TH</sup>	130	R Trewartha (121) & J Garay (43)	Parramatta	2012-13
6 <sup>TH</sup>	120	M Butcher (96) & T Kaye (45)	Gordon	2010-11
7 <sup>TH</sup>	84	A Rochford (55*) & O Lucius (54)	Sydney University	2019-20
8 <sup>TH</sup>	125	L Anderson (201) & D Farrell (50)	Eastern Suburbs	2008-09
9 <sup>TH</sup>	76	A Duly (150) & J Hobson (7)	Randwick-Petersham	2018-19
10 <sup>TH</sup>	80	R Trewartha (156*) & B Wilson (35)	Randwick-Petersham	2011-12

Please Note: 5th Grade partnership stats were only recorded from 2003-04 onwards. Women's partnership stats will be recorded from next season.







#### **Career Records of Current Players**

			<b>50</b> s	HS	R	Avg	CT/ST	0	M	R	W	Avg	5WI	BB
Will Akhurst 67	7	0	5	80	1111	18.52	32/1	116	18	398	16	24.88	0	4/47
Chloe-Amanda Bailey 14	3	0	0	41	160	14.55	2	62	6	262	13	20.15	1	5/10
Ahillen Beadle 198	32	9	28	157	5802	34.95	69	1051	157	4039	177	22.82	3	5/11
Sophie Beukers 16	2	0	0	24*	108	7.71	2	6	0	46	0	N/A	0	0/2
Andrew Boulton 38	8	0	5	71	646	21.53	10	206	53	512	43	11.91	0	4/15
Matt Brewster 121	10	4	14	157	2911	26.23	158/4	0	0	0	0	N/A	0	N/A
Ben Bryant 56	8	1	8	150*	1370	28.54	16	0	0	0	0	N/A	0	N/A
Ethan Buchanan 3	0	0	0	36	2	0.67	0	5	1	20	2	10.00	0	2/20
Eve Burke 1	0	0	0	7	7	7.00	1	11	0	61	2	30.50	0	1/11
Charlotte Camburn 30	6	0	3	75	579	24.13	8	60	9	210	17	12.35	0	4/17
Jake Carden 121	28	0	7	65	1631	17.54	60	1352	304	4138	230	17.99	5	6/18
Kelly Castle 8	0	0	0	21	63	7.88	2	65	9	182	14	13.00	0	4/8
Olivia Champion 12	6	0	0	19*	64	10.67	2	59	3	270	11	24.55	0	2/18
Lachlan Charles 74	14	1	8	119	1727	28.78	28	0	0	0	0	N/A	0	N/A
Sophia Chick 9	3	0	0	13	48	8.00	3	102	11	332	22	15.09	0	4/11
Josh Cooper 46	5	1	3	100	755	18.41	11	183	27	625	21	29.76	0	2/6
Michael Counsell 49	18	0	0	29	262	8.45	18	1023	194	3159	176	17.95	5	7/48
Lachlan Coyte 31	0	1	5	110	871	28.10	16	0	0	0	0	N/A	0	N/A
Kristie Crawford 71	15	0	7	51*	1099	19.63	17	246	31	844	72	11.72	0	4/31
Annabelle Croll 2	0	0	0	4	5	2.50	0	6	0	23	0	N/A	0	0/6
Charlotte Croll 12	2	0	0	32	91	9.10	0	39	3	132	2	66.00	0	1/6
George Cumming 16	6	0	1	57	195	19.5	7	174	35	535	32	16.72	1	5/28
Jordan Daly 164	35	6	18	150	4128	32.00	118/1	27	5	102	2	51.00	0	1/9
Joel Davies 98	18	1	19	101*	2709	33.86	37	523	105	1725	90	19.17	1	7/31
Ollie Davies 84	11	8	8	167	2706	37.07	50	61	11	239	10	23.90	0	3/15
Mia De Angelis 0	0	0	0	0	0	N/A	1	1	0	2	1	2.00	0	1/2
Roopmehar Dhillon 41	9	0	1	58*	400	12.50	15	399	59	1300	92	14.13	4	6/31
Liam Dinan 36	14	0	1	95	413	18.77	9	310	70	880	44	20.00	0	4/15
Jack Donnan 14	0	0	2	63	232	16.57	5	3	1	23	0	N/A	0	0/23
Reiley Dunlop 55	4	0	2	67	744	14.59	83/8	0	0	0	0	N/A	0	N/A
Evan Dunnachie 40	8	0	1	52	586	18.31	12	357	47	1218	67	18.18	1	6/14
Caitlin duPreez 26	2	0	0	37	315	13.13	8	88	7	297	14	21.21	0	3/17
Jack Edwards 103	8	3	17	108	2693	28.35	55	665	123	2411	115	20.97	2	6/40
Mickey Edwards 83	36	1	1	103*	829	17.64	33	1348	237	4400	197	22.34	4	7/40
Matthew Evans 16	1	0	2	95	400	26.67	6	40	8	117	9	13.00	0	4/5
Ryan Farrell 209	33	5	22	147	4560	25.91	115	813	91	3150	117	26.92	4	5/22
Saoirse Ford 1	0	0	0	23	23	23.00	0	3	1	12	2	6.00	0	2/0
Joel Foster 89	13	3	5	160	1907	25.09	29	455	50	2022	80	25.28	3	8/23
Brooke Frew 28	3	0	0	20	222	8.88	9	88	10	336	16	21.00	1	5/18
Sam Gainsford 160	25	2	11	102	2887	21.39	56	1191	216	3798	148	25.66	1	5/23
Raja Ganeshraj 14	7	0	0	14*	67	9.57	6	200	23	704	32	22.00	0	3/27
Annabelle Gilbert 25	3	0	0	30*	107	4.86	1	55	6	226	16	14.12	1	5/14
Sarah Gordon 43	8	0	0	35*	365	10.43	21	169	21	682	30	22.73	0	4/5





Player	Inn	NO	100s	50s	HS	R	Avg	CT/ST	0	M	R	W	Avg	5WI	ВВ
Will Gustafson	1	0	0	0	4	4	4.00	0	9	1	25	1	25.00	0	1/25
Natalie Guyot	107	10	0	4	56	1685	17.37	32/1	6	0	40	1	40.00	0	1/14
Ryan Hadley	49	22	0	0	38*	418	15.48	32	966	155	3628	179	20.27	9	8/48
Chris Halloran	8	2	0	0	47	111	18.50	4	35	10	93	6	15.50	0	2/4
Arabella Handley	10	2	0	0	36*	123	15.38	6	41	10	125	6	20.83	0	2/15
Emily Hatfield	28	6	0	0	41*	248	11.27	9	20	1	113	4	28.25	0	2/4
Eliza Henry	41	9	0	2	64*	771	24.09	13	168	19	506	34	14.88	0	4/31
Elliott Herd	73	9	0	6	89	1285	20.08	29	714	124	2653	100	26.53	2	5/47
Andrew Hicks	35	13	0	0	42	230	10.45	18	577	125	1735	96	18.07	5	6/13
Shae Hiskett-Jones	17	1	0	0	15	63	3.94	9/8	4	0	15	0	N/A	0	0/0
Jack Hobson	25	13	0	0	20*	107	8.92	15	371	72	1195	73	16.37	2	6/26
Ned Hole	96	9	0	15	88	2028	23.31	37	98	20	375	16	23.44	0	2/13
Sam Hole	175	17	5	20	118*	3794	24.01	57	367	58	1328	66	20.12	1	6/28
Saskia Horley	18	6	3	3	129*	878	73.17	9	78	8	250	15	16.67	0	3/7
Emily Horstead	34	7	0	1	62	517	19.15	4	118	12	440	31	14.19	0	4/17
Olivia Hough	41	10	0	0	38*	358	11.55	21	54	4	285	8	35.62	0	2/9
Renee Hough	98	30	0	3	50*	1314	19.32	33	145	9	626	36	17.39	0	3/13
Lara Hughes	8	3	0	0	6*	17	3.40	4	105	31	213	30	7.10	0	4/7
Stephanie Hughes	67	15	0	3	71*	913	17.56	50/8	37	1	112	7	16.00	0	2/5
Helen Hull	14	3	0	0	7*	20	1.82	2	8	0	59	1	59.00	0	1/15
Jake Hutchings	34	6	1	3	126*	788	28.14	7	36	12	105	10	10.50	0	2/5
Annabel Hutt	42	4	0	0	31	389	10.24	13	219	27	724	36	20.11	0	3/13
Jazzy James	21	5	0	0	45	188	11.75	4	74	5	285	13	21.92	0	2/2
Andrew Jamieson	73	19	0	2	60	978	18.11	35	1048	262	3015	180	16.75	6	7/30
Laura Judson	33	8	0	0	42*	344	13.76	13	134	14	569	16	35.56	0	3/14
Reuben Kapoor	3	1	0	0	21	30	15.00	2	0	0	0	0	N/A	0	N/A
Ash Karcher	19	7	0	1	54*	235	19.58	6/2	2	0	17	1	17.00	0	1/6
Tom Kaye	194	31	4	20	140*	4204	25.79	40	1154	270	3360	179	18.77	3	6/32
Beau Kelley	11	2	0	0	38*	154	17.11	3	118	18	418	25	16.72	1	5/23
Jayden Kennedy	8	0	0	0	40	146	18.25	3	2	0	12	1	12.00	0	0/0
Lachlan Kerr	57	11	0	2	69	642	13.96	20	450	95	1494	68	21.97	1	5/11
Molly Kidd	8	2	0	0	30	62	10.33	6	69	8	257	9	28.56	0	3/5
Lauren Kua	9	0	0	2	86	293	32.56	4	47	4	211	11	19.18	0	3/6
Matt Kuchel	2	1	0	0	0*	0	0.00	0	9	1	68	2	34.00	0	1/3
Joshua Lawson	7	3	0	0	9	16	4.00	6	190	45	533	35	15.23	0	4/20
Preston Lee	7	2	0	1	59	184	36.80	1	12	4	31	2	15.50	0	2/0
Jay Lenton	165	31	14	27	159	5551	41.43	228/35	0	0	0	0	N/A	0	N/A
Katie Letcher	9	2	0	0	43	96	13.71	6/6	0	0	0	0	N/A	0	N/A
Bailey Lidgard	1	0	0	0	5	5	5.00	1	10	4	31	2	15.50	0	2/3
Jamie Loh	17	2	0	0	23	90	6.00	6	47	3	162	9	18.00	0	2/10
Sophie Lowry	16	7	0	0	25*	128	14.22	3	63	8	207	13	15.92	0	2/7
Oscar Lucius	73	8	0	7	84	1371	21.09	74/15	0	0	0	0	N/A	0	N/A
Emma Lyon	23	6	0	0	42	150	8.82	1	28	0	175	3	58.33	0	1/6
Will Matheson	9	0	0	0	25	58	6.44	0	123	13	337	20	16.85	0	3/12
Chelsea McLerie	44	15	0	0	39	201	6.93	10	266	28	928	41	22.63	1	6/24





Player	Inn	NO	100s	50s	HS	R	Avg	CT/ST	0	M	R	W	Avg	5WI	ВВ
Shivani Mehta	22	3	0	5	75*	652	34.32	12	37	2	154	8	19.25	0	4/10
Oliver Melville	55	11	0	2	62	712	16.18	15	305	53	1132	42	26.95	0	4/17
Brynn Mendel	63	13	3	7	157	1718	34.36	67/4	0	0	0	0	N/A	0	N/A
Keelan Mendel	30	5	2	2	118*	755	30.20	8	30	8	92	4	23.00	0	3/2
Cameron Merchant	273	43	14	40	146	7824	34.02	95	112	14	442	26	17.00	0	4/3
Sallie Molyneux	39	12	0	0	20	162	6.00	13	303	34	1139	69	16.51	2	6/9
Morne Morkel	1	0	0	0	5	5	5.00	3	48	13	184	14	13.14	0	4/24
Sophie Morris	4	1	0	0	6	10	3.33	1	73	13	252	13	19.38	0	3/48
Hannah Moss	18	4	0	1	72*	382	27.29	6	44	5	139	10	13.90	0	2/3
Mia Nel	66	16	0	4	59	1008	20.16	24	304	45	972	62	15.68	0	3/2
Fraser Noack	11	4	0	1	58*	151	21.57	12	160	44	408	27	15.11	0	4/34
Stephen O'Keefe	61	15	2	6	158	1332	28.96	27	1089	282	2690	155	17.35	3	9/54
Jacob O'Sullivan	109	16	4	14	132*	2559	27.52	33	192	29	754	29	26.00	0	3/12
Adam Parkinson	205	23	3	19	141	4309	23.68	69	1793	359	5601	249	22.49	4	6/31
Mia Phelps	3	1	0	0	15	23	11.50	1	18	2	57	6	9.50	0	4/10
Dyandra Prins	6	3	0	0	2	3	1.00	2	1	0	4	1	4.00	0	1/4
Neal Prowse	35	8	0	3	81	671	24.85	15	275	50	826	46	17.96	0	4/42
Cam Pryor	26	7	0	0	11	76	4.00	3	117	8	500	28	17.86	0	3/5
Kaya Punter	4	0	0	1	57	90	22.50	1	39	5	127	12	10.58	0	3/17
Ellis Raymond	28	3	0	3	69	639	25.56	10	46	2	174	3	58.00	0	1/11
Nick Rigg	8	0	0	3	79	331	41.38	4/1	0	0	0	0	N/A	0	N/A
Jack Ritchie	255	29	8	32	128	6095	26.97	108	592	67	2605	97	26.86	0	4/17
Andrew Rochford	97	20	0	5	75*	1274	16.55	29	1332	253	4124	199	20.72	7	7/54
Archie Rochford	0	0	0	0	0	0	N/A	0	3	0	32	0	N/A	0	0/32
Josh Seward	45	11	0	2	62	529	15.56	15	691	122	2269	127	17.87	7	7/36
Zara Shipp	42	2	0	1	70	502	12.55	9	113	17	360	16	22.50	0	3/6
Will Skinner	0	0	0	0	0	0	N/A	2	57	19	129	8	16.12	0	3/9
Matthew Sunshine	13	2	0	1	54*	189	17.18	5	147	26	462	32	14.44	1	5/27
Emma Thatcher	8	2	0	0	26	46	7.67	5	94	13	324	23	14.09	0	4/22
Lachlan Trewartha	30	12	0	0	17*	99	5.50	15	565	112	1747	81	21.57	2	6/40
Zach Trewartha	164	16	1	15	102*	3184	21.51	46	513	93	1673	71	23.56	1	5/8
Mikaela Turik	45	13	0	4	86*	1017	31.78	21	292	41	928	59	15.73	1	8/16
Sarah Turner	9	2	0	0	20	68	9.71	4/1	0	0	0	0	N/A	0	N/A
Isaiah Vumbaca	130	25	3	11	114	2776	26.44	44	947	156	3212	132	24.33	1	5/103
James Waddington	25	10	0	0	46*	214	14.27	13	340	63	959	62	15.47	0	4/47
Simon Waddington	160	26	2	17	131	3409	25.44	95	1281	223	4305	161	26.74	0	4/11
Luke Watts	3	1	0	0	34*	37	18.50	1	8	0	27	2	13.50	0	1/0
Sam Webber	186	29	1	12	100*	3213	20.46	307/42	5	0	27	5	5.40	1	5/27
Dom Wheeler	112	10	4	15	157*	2774	27.20	81/5	2	0	10	0	N/A	0	0/10
Mason White	7	3	0	0	5	9	2.25	3	28	1	118	6	19.67	0	1/3
Darcey Whiteley	13	3	0	0	19	87	8.70	4	108	20	298	19	15.68	0	4/3
Josh Wigney	85	44	0	0	20	336	8.20	37	1367	249	4150	228	18.20	6	6/74
Hayden Williams	7	5	0	1	52*	63	31.50	1	159	27	476	37	12.86	1	5/26
Jasmin Wilson	41	9	0	0	34	143	4.47	13	298	26	1124	50	22.48	0	4/9
Isabella Zovi	18	4	0	4	87*	470	33.57	2	19	2	94	2	47.00	0	1/14

Note: Above stats include all 1st Grade One Day stats from 1992-93, as well as all T20 stats, but do not include PG's or Green Shield.

## Don't let your finances bowl you over.

Get Your Free Financial Health Check 1300 346 837 investblue.com.au

Understanding how your finances are working for you is the first step to taking control of the future for both you & your loved ones.

We all deserve to live our best possible life.







Now partnering with Invest Blue







#### **Players Who Have Scored Over 5,000 Grade Runs**

Position	Name	Years	Innings	N/O	Runs	100s	<b>50</b> s	HS	Average
1	Tim Cruickshank	1997-2017	354	35	10,502	14	67	203	32.92
2	Eddie Robinson	1938-1966	395	34	9,343	5	55	137	25.88
3	Richard Fry	1982-2000	343	33	8,536	8	45	159	27.54
4	<b>Cameron Merchant</b>	1999-2023	273	43	7,824	14	40	146	34.02
5	Bruce Cook	1929-1960	345	21	7,526	6	37	134	23.23
6	Terry Lee	1954-1977	254	39	7,504	15	37	127*	34.90
7	Jim Burke	1943-1974	227	58	7,404	14	42	165*	43.81
8	Greg Hill	1972-1996	335	41	7,238	8	29	134*	24.62
9	Bruce Adrian	1929-1964	411	55	7,193	4	28	146	20.21
10	Andrew Fraser	1978-2009	333	49	7,012	6	35	183	24.69
11	Adam Crosthwaite	2009-2018	172	10	6,696	15	39	201	41.33
12	Ian Howell	1965-1996	293	24	6,565	7	27	178*	24.41
13	Sam Mesite	1971-1992	313	22	6,546	7	30	127	22.49
14	Shawn Bradstreet	1988-2008	233	50	6,326	8	30	142	34.57
15	George Lowe	1906-1937	235	27	6,286	10	36	210*	30.22
16	Matthew Cranney	1992-2012	255	29	6,214	5	29	145	27.50
17	Gary Flowers	1971-1995	311	22	6,134	2	29	123	21.22
18	Jack Ritchie	2003-2023	255	29	6,095	8	32	128	26.97
19	Les Gwynne	1923-1945	241	21	6,029	9	19	175*	27.40
20	Ken Turner	1962-1984	316	33	5,994	1	26	100	21.18
21	Cliff Searle	1921-1943	377	34	5,957	1	7	110	17.37
22	Graeme Beard	1966-1986	228	31	5,939	9	28	187	30.15
23	Jim Stewart	1972-1992	245	37	5,914	4	32	153	28.43
24	Dan Gee	1904-0924	204	4	5,904	9	24	165	29.52
25	Barry Rothwell	1952-1983	254	64	5,851	6	25	126	30.79
26	Ahillen Beadle	2012-2023	198	32	5,802	9	28	157	34.95
27	Paul Brenner	1990-2006	214	11	5,625	9	23	202*	27.71
28	Joel Mason	1995-2019	235	12	5,603	4	23	150	25.13
29	Vic Brown	1939-1957	244	7	5,559	3	25	136	23.46
30	Phil Marks	1979-1993	184	22	5,556	9	30	173*	34.30
31	Jay Lenton	2014-2023	165	31	5,551	14	27	159	41.43
32	Peter Philpott	1948-1970	210	35	5,535	6	33	154	31.63
33	Ken Pitcher	1976-1997	268	33	5,504	3	25	119*	23.42
34	Brian Clemow	1991-2004	167	9	5,477	11	29	287*	34.66
35	Craig Glassock	1988-2006	207	33	5,428	6	26	261	31.20
36	Warren Evans	1986-2019	374	68	5,413	1	19	132	17.69
37	Matthew Phelps	1996-2003	139	12	5,391	15	23	233*	42.45
38	Don Frazer	1934-1954	303	28	5,349	4	22	104	19.45
39	Craig Little	1999-2014	232	32	5,298	7	25	122	26.49
40	David Ford	1984-2000	221	41	5,281	2	27	138	29.34
41	Tim Blank	1982-1997	216	38	5,217	2	30	137	29.31
42	Aidan Baker	2002-2019	173	14	5,010	6	29	172	31.51

Please Note: The above numbers include all 1st Grade One Day stats from 1992-93, as well as all T20 stats.





#### **Players Who Have Taken Over 300 Grade Wickets**

1 Jim Randall 1900-1935 3,495.6 293 15,188 851 17.85 2 Warren Evans 1986-2019 5,581.2 1,492 15,103 771 19.59 3 Ron Watkins 1942-1967 3,100.2 329 11,914 696 17.12 4 Brian Kinsey 1964-1992 3,241.2 721 9,648 669 14.42 5 Tom Spencer 1962-1978 3,860.2 771 12,343 634 19.47 6 Bruce Adrian 1929-1964 1,998.6 70 11,347 514 22.08 7 Jeff MacPherson 1969-1988 2,844.9 565 9,108 506 18.00 8 Peter Philpott 1948-1970 2,241.3 238 9,456 499 18.95 9 Mike Pawley 1957-1986 2,546.4 528 7,612 484 15.73 10 Eddie Robinson 1938-1966 2,627 270 10,382 483 21.49 11 Ken Nichol 1963-1977 2,256.1 292 8,964 445 20.14 12 Andrew Lindsay 1999-2021 2564 528 8,112 442 18.35 13 Tom Brooks 1944-1965 2,237.3 229 9,100 438 20.78 14 Shawn Bradstreet 1988-2008 3,046.6 834 7,511 420 17.88 15 Morgan Youell 1990-2005 3,187.8 813 8,217 417 19.71 16 Gavin Fletcher 1979-1994 2,899.7 810 7,351 407 18.06 17 Glen Evans 1983-2002 3,295.2 779 10,328 394 26.21 18 Des Hartman 1969-1978 1,980.4 357 6,498 379 17.15 19 Michael Visser 2005-2023 2516 542 8,325 379 21.97 20 Nick McLachlan 2005-2020 2264 412 7,547 369 20.45 21 Richard Woodfield 1962-1974 1,783.3 346 5,560 365 15.23 22 Paul Stephenson 1967-1980 1,889 298 6,983 347 20.12 23 Charlie Hayman 1932-1946 1,202.6 94 5,648 337 16.76 24 Ian Macdonald 1967-1980 1,889 298 6,983 347 20.12 25 Craig Little 1999-2014 1,922 408 5,867 317 18.51 27 Shane Cleary 2001-2011 2,134.2 341 7,592 311 24.41 28 Rudi Burattini 1989-2001 2,317.4 500 6,352 305 20.83 29 Jamie Heath 1996-2004 1,981 446 5,602 300 18.67	Position	Name	Years	Overs	Maidens	Runs	Wickets	Average
3         Ron Watkins         1942-1967         3,100.2         329         11,914         696         17.12           4         Brian Kinsey         1964-1992         3,241.2         721         9,648         669         14.42           5         Tom Spencer         1962-1978         3,860.2         771         12,343         634         19.47           6         Bruce Adrian         1929-1964         1,998.6         70         11,347         514         22.08           7         Jeff MacPherson         1969-1988         2,844.9         565         9,108         506         18.00           8         Peter Philpott         1948-1970         2,241.3         238         9,456         499         18.95           9         Mike Pawley         1957-1986         2,546.4         528         7,612         484         15.73           10         Eddie Robinson         1938-1966         2,627         270         10,382         483         21.49           11         Ken Nichol         1963-1977         2,256.1         292         8,964         445         20.14           12         Andrew Lindsay         1999-2021         2564         528         8,112         4	1	Jim Randall	1900-1935	3,495.6	293	15,188	851	17.85
4         Brian Kinsey         1964-1992         3,241.2         721         9,648         669         14.42           5         Tom Spencer         1962-1978         3,860.2         771         12,343         634         19.47           6         Bruce Adrian         1929-1964         1,998.6         70         11,347         514         22.08           7         Jeff MacPherson         1969-1988         2,844.9         565         9,108         506         18.00           8         Peter Philpott         1948-1970         2,241.3         238         9,456         499         18.95           9         Mike Pawley         1957-1986         2,546.4         528         7,612         484         15.73           10         Eddie Robinson         1938-1966         2,627         270         10,382         483         21.49           11         Ken Nichol         1963-1977         2,256.1         292         8,964         445         20.14           12         Andrew Lindsay         1999-2021         2564         528         8,112         442         18.35           13         Tom Brooks         1944-1965         2,237.3         229         9,100         43	2	Warren Evans	1986-2019	5,581.2	1,492	15,103	771	19.59
5         Tom Spencer         1962-1978         3,860.2         771         12,343         634         19.47           6         Bruce Adrian         1929-1964         1,998.6         70         11,347         514         22.08           7         Jeff MacPherson         1969-1988         2,844.9         565         9,108         506         18.00           8         Peter Philpott         1948-1970         2,241.3         238         9,456         499         18.95           9         Mike Pawley         1957-1986         2,546.4         528         7,612         484         15.73           10         Eddie Robinson         1938-1966         2,627         270         10,382         483         21.49           11         Ken Nichol         1963-1977         2,256.1         292         8,964         445         20.14           12         Andrew Lindsay         1999-2021         2564         528         8,112         442         18.35           13         Tom Brooks         1944-1965         2,237.3         229         9,100         438         20.78           14         Shawn Bradstreet         1988-2008         3,046.6         834         7,511         <	3	Ron Watkins	1942-1967	3,100.2	329	11,914	696	17.12
6         Bruce Adrian         1929-1964         1,998.6         70         11,347         514         22.08           7         Jeff MacPherson         1969-1988         2,844.9         565         9,108         506         18.00           8         Peter Philpott         1948-1970         2,241.3         238         9,456         499         18.95           9         Mike Pawley         1957-1986         2,546.4         528         7,612         484         15.73           10         Eddie Robinson         1938-1966         2,627         270         10,382         483         21.49           11         Ken Nichol         1963-1977         2,256.1         292         8,964         445         20.14           12         Andrew Lindsay         1999-2021         2564         528         8,112         442         18.35           13         Tom Brooks         1944-1965         2,237.3         229         9,100         438         20.78           14         Shawn Bradstreet         1988-2008         3,046.6         834         7,511         420         17.88           15         Morgan Youell         1990-2005         3,187.8         813         8,217	4	Brian Kinsey	1964-1992	3,241.2	721	9,648	669	14.42
7         Jeff MacPherson         1969-1988         2,844.9         565         9,108         506         18.00           8         Peter Philpott         1948-1970         2,241.3         238         9,456         499         18.95           9         Mike Pawley         1957-1986         2,546.4         528         7,612         484         15.73           10         Eddie Robinson         1938-1966         2,627         270         10,382         483         21.49           11         Ken Nichol         1963-1977         2,256.1         292         8,964         445         20.14           12         Andrew Lindsay         1999-2021         2564         528         8,112         442         18.35           13         Tom Brooks         1944-1965         2,237.3         229         9,100         438         20.78           14         Shawn Bradstreet         1988-2008         3,046.6         834         7,511         420         17.88           15         Morgan Youell         1990-2005         3,187.8         813         8,217         417         19.71           16         Gavin Fletcher         1979-1994         2,899.7         810         7,351	5	Tom Spencer	1962-1978	3,860.2	771	12,343	634	19.47
8       Peter Philpott       1948-1970       2,241.3       238       9,456       499       18.95         9       Mike Pawley       1957-1986       2,546.4       528       7,612       484       15.73         10       Eddie Robinson       1938-1966       2,627       270       10,382       483       21.49         11       Ken Nichol       1963-1977       2,256.1       292       8,964       445       20.14         12       Andrew Lindsay       1999-2021       2564       528       8,112       442       18.35         13       Tom Brooks       1944-1965       2,237.3       229       9,100       438       20.78         14       Shawn Bradstreet       1988-2008       3,046.6       834       7,511       420       17.88         15       Morgan Youell       1990-2005       3,187.8       813       8,217       417       19.71         16       Gavin Fletcher       1979-1994       2,899.7       810       7,351       407       18.06         17       Glen Evans       1983-2002       3,295.2       779       10,328       394       26.21         18       Des Hartman       1969-1978       1,980.4	6	Bruce Adrian	1929-1964	1,998.6	70	11,347	514	22.08
9 Mike Pawley 1957-1986 2,546.4 528 7,612 484 15.73 10 Eddie Robinson 1938-1966 2,627 270 10,382 483 21.49 11 Ken Nichol 1963-1977 2,256.1 292 8,964 445 20.14 12 Andrew Lindsay 1999-2021 2564 528 8,112 442 18.35 13 Tom Brooks 1944-1965 2,237.3 229 9,100 438 20.78 14 Shawn Bradstreet 1988-2008 3,046.6 834 7,511 420 17.88 15 Morgan Youell 1990-2005 3,187.8 813 8,217 417 19.71 16 Gavin Fletcher 1979-1994 2,899.7 810 7,351 407 18.06 17 Glen Evans 1983-2002 3,295.2 779 10,328 394 26.21 18 Des Hartman 1969-1978 1,980.4 357 6,498 379 17.15 19 Michael Visser 2005-2023 2516 542 8,325 379 21.97 20 Nick McLachlan 2005-2020 2264 412 7,547 369 20.45 21 Richard Woodfield 1962-1974 1,783.3 346 5,560 365 15.23 22 Paul Stephenson 1967-1980 1,889 298 6,983 347 20.12 23 Charlie Hayman 1932-1946 1,202.6 94 5,648 337 16.76 24 Ian Macdonald 1967-1983 1,995.8 343 6,383 319 20.01 25 Ken Waterhouse 1950-1962 1,476.2 237 4,809 317 15.17 26 Craig Little 1999-2014 1,922 408 5,867 317 18.51 27 Shane Cleary 2001-2011 2,134.2 341 7,592 311 24.41 28 Rudi Burattini 1989-2001 2,317.4 500 6,352 305 20.83	7	Jeff MacPherson	1969-1988	2,844.9	565	9,108	506	18.00
10       Eddie Robinson       1938-1966       2,627       270       10,382       483       21.49         11       Ken Nichol       1963-1977       2,256.1       292       8,964       445       20.14         12       Andrew Lindsay       1999-2021       2564       528       8,112       442       18.35         13       Tom Brooks       1944-1965       2,237.3       229       9,100       438       20.78         14       Shawn Bradstreet       1988-2008       3,046.6       834       7,511       420       17.88         15       Morgan Youell       1990-2005       3,187.8       813       8,217       417       19.71         16       Gavin Fletcher       1979-1994       2,899.7       810       7,351       407       18.06         17       Glen Evans       1983-2002       3,295.2       779       10,328       394       26.21         18       Des Hartman       1969-1978       1,980.4       357       6,498       379       17.15         19       Michael Visser       2005-2023       2516       542       8,325       379       21.97         20       Nick McLachlan       2005-2020       2264	8	Peter Philpott	1948-1970	2,241.3	238	9,456	499	18.95
11       Ken Nichol       1963-1977       2,256.1       292       8,964       445       20.14         12       Andrew Lindsay       1999-2021       2564       528       8,112       442       18.35         13       Tom Brooks       1944-1965       2,237.3       229       9,100       438       20.78         14       Shawn Bradstreet       1988-2008       3,046.6       834       7,511       420       17.88         15       Morgan Youell       1990-2005       3,187.8       813       8,217       417       19.71         16       Gavin Fletcher       1979-1994       2,899.7       810       7,351       407       18.06         17       Glen Evans       1983-2002       3,295.2       779       10,328       394       26.21         18       Des Hartman       1969-1978       1,980.4       357       6,498       379       17.15         19       Michael Visser       2005-2023       2516       542       8,325       379       21.97         20       Nick McLachlan       2005-2020       2264       412       7,547       369       20.45         21       Richard Woodfield       1962-1974       1,783.3 <td>9</td> <td>Mike Pawley</td> <td>1957-1986</td> <td>2,546.4</td> <td>528</td> <td>7,612</td> <td>484</td> <td>15.73</td>	9	Mike Pawley	1957-1986	2,546.4	528	7,612	484	15.73
12       Andrew Lindsay       1999-2021       2564       528       8,112       442       18.35         13       Tom Brooks       1944-1965       2,237.3       229       9,100       438       20.78         14       Shawn Bradstreet       1988-2008       3,046.6       834       7,511       420       17.88         15       Morgan Youell       1990-2005       3,187.8       813       8,217       417       19.71         16       Gavin Fletcher       1979-1994       2,899.7       810       7,351       407       18.06         17       Glen Evans       1983-2002       3,295.2       779       10,328       394       26.21         18       Des Hartman       1969-1978       1,980.4       357       6,498       379       17.15         19       Michael Visser       2005-2023       2516       542       8,325       379       21.97         20       Nick McLachlan       2005-2020       2264       412       7,547       369       20.45         21       Richard Woodfield       1962-1974       1,783.3       346       5,560       365       15.23         22       Paul Stephenson       1967-1980       1,889<	10	Eddie Robinson	1938-1966	2,627	270	10,382	483	21.49
13         Tom Brooks         1944-1965         2,237.3         229         9,100         438         20.78           14         Shawn Bradstreet         1988-2008         3,046.6         834         7,511         420         17.88           15         Morgan Youell         1990-2005         3,187.8         813         8,217         417         19.71           16         Gavin Fletcher         1979-1994         2,899.7         810         7,351         407         18.06           17         Glen Evans         1983-2002         3,295.2         779         10,328         394         26.21           18         Des Hartman         1969-1978         1,980.4         357         6,498         379         17.15           19         Michael Visser         2005-2023         2516         542         8,325         379         21.97           20         Nick McLachlan         2005-2020         2264         412         7,547         369         20.45           21         Richard Woodfield         1962-1974         1,783.3         346         5,560         365         15.23           22         Paul Stephenson         1967-1980         1,889         298         6,983	11	Ken Nichol	1963-1977	2,256.1	292	8,964	445	20.14
14       Shawn Bradstreet       1988-2008       3,046.6       834       7,511       420       17.88         15       Morgan Youell       1990-2005       3,187.8       813       8,217       417       19.71         16       Gavin Fletcher       1979-1994       2,899.7       810       7,351       407       18.06         17       Glen Evans       1983-2002       3,295.2       779       10,328       394       26.21         18       Des Hartman       1969-1978       1,980.4       357       6,498       379       17.15         19       Michael Visser       2005-2023       2516       542       8,325       379       21.97         20       Nick McLachlan       2005-2020       2264       412       7,547       369       20.45         21       Richard Woodfield       1962-1974       1,783.3       346       5,560       365       15.23         22       Paul Stephenson       1967-1980       1,889       298       6,983       347       20.12         23       Charlie Hayman       1932-1946       1,202.6       94       5,648       337       16.76         24       Ian Macdonald       1967-1983       1,9	12	Andrew Lindsay	1999-2021	2564	528	8,112	442	18.35
15       Morgan Youell       1990-2005       3,187.8       813       8,217       417       19.71         16       Gavin Fletcher       1979-1994       2,899.7       810       7,351       407       18.06         17       Glen Evans       1983-2002       3,295.2       779       10,328       394       26.21         18       Des Hartman       1969-1978       1,980.4       357       6,498       379       17.15         19       Michael Visser       2005-2023       2516       542       8,325       379       21.97         20       Nick McLachlan       2005-2020       2264       412       7,547       369       20.45         21       Richard Woodfield       1962-1974       1,783.3       346       5,560       365       15.23         22       Paul Stephenson       1967-1980       1,889       298       6,983       347       20.12         23       Charlie Hayman       1932-1946       1,202.6       94       5,648       337       16.76         24       Ian Macdonald       1967-1983       1,995.8       343       6,383       319       20.01         25       Ken Waterhouse       1950-1962       1,476	13	Tom Brooks	1944-1965	2,237.3	229	9,100	438	20.78
16       Gavin Fletcher       1979-1994       2,899.7       810       7,351       407       18.06         17       Glen Evans       1983-2002       3,295.2       779       10,328       394       26.21         18       Des Hartman       1969-1978       1,980.4       357       6,498       379       17.15         19       Michael Visser       2005-2023       2516       542       8,325       379       21.97         20       Nick McLachlan       2005-2020       2264       412       7,547       369       20.45         21       Richard Woodfield       1962-1974       1,783.3       346       5,560       365       15.23         22       Paul Stephenson       1967-1980       1,889       298       6,983       347       20.12         23       Charlie Hayman       1932-1946       1,202.6       94       5,648       337       16.76         24       Ian Macdonald       1967-1983       1,995.8       343       6,383       319       20.01         25       Ken Waterhouse       1950-1962       1,476.2       237       4,809       317       15.17         26       Craig Little       1999-2014       1,922<	14	Shawn Bradstreet	1988-2008	3,046.6	834	7,511	420	17.88
17       Glen Evans       1983-2002       3,295.2       779       10,328       394       26.21         18       Des Hartman       1969-1978       1,980.4       357       6,498       379       17.15         19       Michael Visser       2005-2023       2516       542       8,325       379       21.97         20       Nick McLachlan       2005-2020       2264       412       7,547       369       20.45         21       Richard Woodfield       1962-1974       1,783.3       346       5,560       365       15.23         22       Paul Stephenson       1967-1980       1,889       298       6,983       347       20.12         23       Charlie Hayman       1932-1946       1,202.6       94       5,648       337       16.76         24       Ian Macdonald       1967-1983       1,995.8       343       6,383       319       20.01         25       Ken Waterhouse       1950-1962       1,476.2       237       4,809       317       15.17         26       Craig Little       1999-2014       1,922       408       5,867       317       18.51         27       Shane Cleary       2001-2011       2,134.2 <td>15</td> <td>Morgan Youell</td> <td>1990-2005</td> <td>3,187.8</td> <td>813</td> <td>8,217</td> <td>417</td> <td>19.71</td>	15	Morgan Youell	1990-2005	3,187.8	813	8,217	417	19.71
18       Des Hartman       1969-1978       1,980.4       357       6,498       379       17.15         19       Michael Visser       2005-2023       2516       542       8,325       379       21.97         20       Nick McLachlan       2005-2020       2264       412       7,547       369       20.45         21       Richard Woodfield       1962-1974       1,783.3       346       5,560       365       15.23         22       Paul Stephenson       1967-1980       1,889       298       6,983       347       20.12         23       Charlie Hayman       1932-1946       1,202.6       94       5,648       337       16.76         24       Ian Macdonald       1967-1983       1,995.8       343       6,383       319       20.01         25       Ken Waterhouse       1950-1962       1,476.2       237       4,809       317       15.17         26       Craig Little       1999-2014       1,922       408       5,867       317       18.51         27       Shane Cleary       2001-2011       2,134.2       341       7,592       311       24.41         28       Rudi Burattini       1989-2001       2,317.4	16	Gavin Fletcher	1979-1994	2,899.7	810	7,351	407	18.06
19       Michael Visser       2005-2023       2516       542       8,325       379       21.97         20       Nick McLachlan       2005-2020       2264       412       7,547       369       20.45         21       Richard Woodfield       1962-1974       1,783.3       346       5,560       365       15.23         22       Paul Stephenson       1967-1980       1,889       298       6,983       347       20.12         23       Charlie Hayman       1932-1946       1,202.6       94       5,648       337       16.76         24       Ian Macdonald       1967-1983       1,995.8       343       6,383       319       20.01         25       Ken Waterhouse       1950-1962       1,476.2       237       4,809       317       15.17         26       Craig Little       1999-2014       1,922       408       5,867       317       18.51         27       Shane Cleary       2001-2011       2,134.2       341       7,592       311       24.41         28       Rudi Burattini       1989-2001       2,317.4       500       6,352       305       20.83	17	Glen Evans	1983-2002	3,295.2	779	10,328	394	26.21
20       Nick McLachlan       2005-2020       2264       412       7,547       369       20.45         21       Richard Woodfield       1962-1974       1,783.3       346       5,560       365       15.23         22       Paul Stephenson       1967-1980       1,889       298       6,983       347       20.12         23       Charlie Hayman       1932-1946       1,202.6       94       5,648       337       16.76         24       Ian Macdonald       1967-1983       1,995.8       343       6,383       319       20.01         25       Ken Waterhouse       1950-1962       1,476.2       237       4,809       317       15.17         26       Craig Little       1999-2014       1,922       408       5,867       317       18.51         27       Shane Cleary       2001-2011       2,134.2       341       7,592       311       24.41         28       Rudi Burattini       1989-2001       2,317.4       500       6,352       305       20.83	18	Des Hartman	1969-1978	1,980.4	357	6,498	379	17.15
21       Richard Woodfield       1962-1974       1,783.3       346       5,560       365       15.23         22       Paul Stephenson       1967-1980       1,889       298       6,983       347       20.12         23       Charlie Hayman       1932-1946       1,202.6       94       5,648       337       16.76         24       Ian Macdonald       1967-1983       1,995.8       343       6,383       319       20.01         25       Ken Waterhouse       1950-1962       1,476.2       237       4,809       317       15.17         26       Craig Little       1999-2014       1,922       408       5,867       317       18.51         27       Shane Cleary       2001-2011       2,134.2       341       7,592       311       24.41         28       Rudi Burattini       1989-2001       2,317.4       500       6,352       305       20.83	19	Michael Visser	2005-2023	2516	542	8,325	379	21.97
22       Paul Stephenson       1967-1980       1,889       298       6,983       347       20.12         23       Charlie Hayman       1932-1946       1,202.6       94       5,648       337       16.76         24       Ian Macdonald       1967-1983       1,995.8       343       6,383       319       20.01         25       Ken Waterhouse       1950-1962       1,476.2       237       4,809       317       15.17         26       Craig Little       1999-2014       1,922       408       5,867       317       18.51         27       Shane Cleary       2001-2011       2,134.2       341       7,592       311       24.41         28       Rudi Burattini       1989-2001       2,317.4       500       6,352       305       20.83	20	Nick McLachlan	2005-2020	2264	412	7,547	369	20.45
23       Charlie Hayman       1932-1946       1,202.6       94       5,648       337       16.76         24       Ian Macdonald       1967-1983       1,995.8       343       6,383       319       20.01         25       Ken Waterhouse       1950-1962       1,476.2       237       4,809       317       15.17         26       Craig Little       1999-2014       1,922       408       5,867       317       18.51         27       Shane Cleary       2001-2011       2,134.2       341       7,592       311       24.41         28       Rudi Burattini       1989-2001       2,317.4       500       6,352       305       20.83	21	Richard Woodfield	1962-1974	1,783.3	346	5,560	365	15.23
24       Ian Macdonald       1967-1983       1,995.8       343       6,383       319       20.01         25       Ken Waterhouse       1950-1962       1,476.2       237       4,809       317       15.17         26       Craig Little       1999-2014       1,922       408       5,867       317       18.51         27       Shane Cleary       2001-2011       2,134.2       341       7,592       311       24.41         28       Rudi Burattini       1989-2001       2,317.4       500       6,352       305       20.83	22	Paul Stephenson	1967-1980	1,889	298	6,983	347	20.12
25       Ken Waterhouse       1950-1962       1,476.2       237       4,809       317       15.17         26       Craig Little       1999-2014       1,922       408       5,867       317       18.51         27       Shane Cleary       2001-2011       2,134.2       341       7,592       311       24.41         28       Rudi Burattini       1989-2001       2,317.4       500       6,352       305       20.83	23	Charlie Hayman	1932-1946	1,202.6	94	5,648	337	16.76
26       Craig Little       1999-2014       1,922       408       5,867       317       18.51         27       Shane Cleary       2001-2011       2,134.2       341       7,592       311       24.41         28       Rudi Burattini       1989-2001       2,317.4       500       6,352       305       20.83	24	Ian Macdonald	1967-1983	1,995.8	343	6,383	319	20.01
27       Shane Cleary       2001-2011       2,134.2       341       7,592       311       24.41         28       Rudi Burattini       1989-2001       2,317.4       500       6,352       305       20.83	25	Ken Waterhouse	1950-1962	1,476.2	237	4,809	317	15.17
28 Rudi Burattini 1989-2001 2,317.4 500 6,352 305 20.83	26	Craig Little	1999-2014	1,922	408	5,867	317	18.51
, , ,	27	Shane Cleary	2001-2011	2,134.2	341	7,592	311	24.41
29 Jamie Heath 1996-2004 1,981 446 5,602 300 18.67	28	Rudi Burattini	1989-2001	2,317.4	500	6,352	305	20.83
	29	Jamie Heath	1996-2004	1,981	446	5,602	300	18.67

Please Note: The above numbers include all 1st Grade One Day stats from 1992-93, as well as all T20 stats.





#### **Best Performances Last 10 Years**

FIRST GRADE MEN	Name	Record	Year
Highest Individual Score	A Crosthwaite	201*	2014-2015
Highest Season Aggregate	A Crosthwaite	1,455	2014-2015
Highest Season Average	J Lenton	67.64	2015-2016
Most Wickets in a Season	N McLachlan	59	2014-2015
Best Bowling Average	N McLachlan	15.35	2014-2015
Best Bowling Figures	S O'Keefe	9 for 54	2016-2017
Most Dismissals by a Wicketkeeper	J Lenton	60 (53ct/7st)	2022-2023
SECOND GRADE MEN	Name	Record	Year
Highest Individual Score	L Weston	206	2017-2018
Highest Season Aggregate	L Weston	799	2017-2018
Highest Season Average	L Weston	62.67	2016-2017
Most Wickets in a Season	M Visser	45	2014-2015
Best Bowling Average	A Jamieson	9.92	2017-2018
Best Bowling Figures	M Visser	8 for 44	2014-2015
Most Dismissals by a Wicketkeeper	M Brewster	36 (34ct/2st)	2020-2021
Wost Distrissuis by a Wicketkeeper	IVI DI CWStCI	30 (340) 230	2020 2021
THIRD GRADE MEN	Name	Record	Year
Highest Individual Score	J Rawlings	169*	2014-2015
Highest Season Aggregate	S Hole	500	2022-2023
Highest Season Average	J Rawlings	66.75	2014-2015
Most Wickets in a Season	N McCallum-Toomey	37	2014-2015
Best Bowling Average	A Boulton	9.14	2022-2023
Best Bowling Figures	A Hicks	6 for 13	2022-2023
Most Dismissals by a Wicketkeeper	M Brewster	36 (35ct/1st)	2018-2019
FOURTH GRADE MEN	Name	Record	Year
Highest Individual Score	L Edgell	152	2015-2016
Highest Season Aggregate	R Hamman	672	2013-2014
Highest Season Average	R Hamman	61.09	2013-2014
Most Wickets in a Season	W Evans	33	2013-2014
Best Bowling Average	J Graham	10.21	2017-2018
Best Bowling Figures	W Outred	7 for 20	2014-2015
Most Dismissals by a Wicketkeeper	J Petersen	38 (37ct/1st)	2013-2014
FIFTH GRADE MEN	Name	Record	Year
Highest Individual Score	D Wheeler	157*	2017-2018
Highest Season Aggregate	D Wheeler	441	2017-2018
Highest Season Average	D Wheeler	110.25	2017-2018
Most Wickets in a Season	W Outred	32	2013-2014
	D Marshall	32	2017-2018
Best Bowling Average	E Dunnachie	9.05	2020-2021
Best Bowling Figures	E Dunnachie	6 for 14	2020-2021
Most Dismissals by a Wicketkeeper	R Dunlop	23 (21ct/2st)	2021-2022
wicketkeeper	it bulliop	20 (2100/230)	2021 2022





POIDEVIN-GRAY SHIELD	Name	Decord	Voor
	O Davies	Record 163	<b>Year</b> 2017-2018
Highest Individual Score			
Highest Season Aggregate	S Gainsford	312	2016-2017
Highest Season Average	J Foster	67.50	2020-2021
Most Wickets in a Season	J Carden	14	2017-2018
Best Bowling Average	J Carden	11.14	2017-2018
Best Bowling Figures	G Lea	6 for 40	2019-2020
Most Dismissals by a Wicketkeeper	A Bariol	13 (10ct/3st)	2016-2017
AW GREEN SHIELD	Name	Record	Year
Highest Individual Score	O Davies	102*	2015-2016
Highest Season Aggregate	J Davies	501	2018-2019
Highest Season Average	J Davies	76.80	2019-2020
Most Wickets in a Season	R Dhillon	20	2021-2022
Best Bowling Average	M Levene	8.07	2011-2012
Best Bowling Figures	R Dhillon	6 for 16	2021-2022
Most Dismissals by a Wicketkeeper	A Bariol	21 (11ct/10st)	2014-2015
FIRST GRADE WOMEN	Name	Record	Year
Highest Individual Score	S Horley	129*	2021-22
Highest Season Aggregate	S Horley	646	2021-22
Highest Season Average	S Horley	92.29	2021-22
Most Wickets in a Season	S Horley	14	2021-22
Best Bowling Average	K Castle	13.50	2022-23
Best Bowling Figures	C McLerie	6 for 24	2021-22
Most Dismissals by a Wicketkeeper	K Letcher	12 (6ct/6st)	2022-23
most Pisimosais by a trickethecipe.		== (550) 550)	
SECOND GRADE WOMEN	Name	Record	Year
SECOND GRADE WOMEN Highest Individual Score	<b>Name</b> M Turik	Record 86*	<b>Year</b> 2020-21
Highest Individual Score	M Turik	86*	2020-21
Highest Individual Score Highest Season Aggregate	M Turik M Turik	86* 523	2020-21 2020-21
Highest Individual Score Highest Season Aggregate Highest Season Average	M Turik M Turik M Turik	86* 523 58.11	2020-21 2020-21 2020-21
Highest Individual Score Highest Season Aggregate Highest Season Average Most Wickets in a Season Best Bowling Average	M Turik M Turik M Turik M Turik	86* 523 58.11 29	2020-21 2020-21 2020-21 2020-21
Highest Individual Score Highest Season Aggregate Highest Season Average Most Wickets in a Season Best Bowling Average Best Bowling Figures	M Turik	86* 523 58.11 29 6.45 8 for 16	2020-21 2020-21 2020-21 2020-21 2020-21
Highest Individual Score Highest Season Aggregate Highest Season Average Most Wickets in a Season Best Bowling Average	M Turik M Turik M Turik M Turik M Turik	86* 523 58.11 29 6.45	2020-21 2020-21 2020-21 2020-21 2020-21 2020-21
Highest Individual Score Highest Season Aggregate Highest Season Average Most Wickets in a Season Best Bowling Average Best Bowling Figures Most Dismissals by a Wicketkeeper	M Turik S Hughes	86* 523 58.11 29 6.45 8 for 16 14 (12ct/2st)	2020-21 2020-21 2020-21 2020-21 2020-21 2020-21 2022-23
Highest Individual Score Highest Season Aggregate Highest Season Average Most Wickets in a Season Best Bowling Average Best Bowling Figures Most Dismissals by a Wicketkeeper  THIRD GRADE WOMEN	M Turik M Turik M Turik M Turik M Turik M Turik S Hughes	86* 523 58.11 29 6.45 8 for 16 14 (12ct/2st)  Record	2020-21 2020-21 2020-21 2020-21 2020-21 2022-23 Year
Highest Individual Score Highest Season Aggregate Highest Season Average Most Wickets in a Season Best Bowling Average Best Bowling Figures Most Dismissals by a Wicketkeeper  THIRD GRADE WOMEN Highest Individual Score	M Turik M Turik M Turik M Turik M Turik M Turik S Hughes	86* 523 58.11 29 6.45 8 for 16 14 (12ct/2st)  Record 71*	2020-21 2020-21 2020-21 2020-21 2020-21 2020-21 <b>2022-23</b> Year 2021-22
Highest Individual Score Highest Season Aggregate Highest Season Average Most Wickets in a Season Best Bowling Average Best Bowling Figures Most Dismissals by a Wicketkeeper  THIRD GRADE WOMEN Highest Individual Score Highest Season Aggregate	M Turik M Turik M Turik M Turik M Turik M Turik S Hughes Name S Hughes R Hough	86* 523 58.11 29 6.45 8 for 16 14 (12ct/2st)  Record 71* 347	2020-21 2020-21 2020-21 2020-21 2020-21 2022-23 Year 2021-22 2022-23
Highest Individual Score Highest Season Aggregate Highest Season Average Most Wickets in a Season Best Bowling Average Best Bowling Figures Most Dismissals by a Wicketkeeper  THIRD GRADE WOMEN Highest Individual Score Highest Season Aggregate Highest Season Average	M Turik M Turik M Turik M Turik M Turik M Turik S Hughes Name S Hughes R Hough K Crawford	86* 523 58.11 29 6.45 8 for 16 14 (12ct/2st)  Record 71* 347 67.25	2020-21 2020-21 2020-21 2020-21 2020-21 2022-23 Year 2021-22 2022-23 2019-20
Highest Individual Score Highest Season Aggregate Highest Season Average Most Wickets in a Season Best Bowling Average Best Bowling Figures Most Dismissals by a Wicketkeeper  THIRD GRADE WOMEN Highest Individual Score Highest Season Aggregate Highest Season Average Most Wickets in a Season	M Turik S Hughes Name S Hughes R Hough K Crawford S Molyneux	86* 523 58.11 29 6.45 8 for 16 14 (12ct/2st)  Record 71* 347 67.25 21	2020-21 2020-21 2020-21 2020-21 2020-21 2020-21 2022-23 Year 2021-22 2022-23 2019-20 2022-23
Highest Individual Score Highest Season Aggregate Highest Season Average Most Wickets in a Season Best Bowling Average Best Bowling Figures Most Dismissals by a Wicketkeeper  THIRD GRADE WOMEN Highest Individual Score Highest Season Aggregate Highest Season Average Most Wickets in a Season Best Bowling Average	M Turik M Turik M Turik M Turik M Turik M Turik S Hughes  Name S Hughes R Hough K Crawford S Molyneux M Nel	86* 523 58.11 29 6.45 8 for 16 14 (12ct/2st)  Record 71* 347 67.25 21 9.67	2020-21 2020-21 2020-21 2020-21 2020-21 2020-21 2022-23  Year 2021-22 2022-23 2019-20 2022-23 2020-21
Highest Individual Score Highest Season Aggregate Highest Season Average Most Wickets in a Season Best Bowling Average Best Bowling Figures Most Dismissals by a Wicketkeeper  THIRD GRADE WOMEN Highest Individual Score Highest Season Aggregate Highest Season Average Most Wickets in a Season Best Bowling Average Best Bowling Figures	M Turik S Hughes  Name S Hughes R Hough K Crawford S Molyneux M Nel S Molyneux	86* 523 58.11 29 6.45 8 for 16 14 (12ct/2st)  Record 71* 347 67.25 21 9.67 6 for 9	2020-21 2020-21 2020-21 2020-21 2020-21 2020-21 2022-23  Year 2021-22 2022-23 2019-20 2022-23 2020-21 2022-23
Highest Individual Score Highest Season Aggregate Highest Season Average Most Wickets in a Season Best Bowling Average Best Bowling Figures Most Dismissals by a Wicketkeeper  THIRD GRADE WOMEN Highest Individual Score Highest Season Aggregate Highest Season Average Most Wickets in a Season Best Bowling Average	M Turik M Turik M Turik M Turik M Turik M Turik S Hughes  Name S Hughes R Hough K Crawford S Molyneux M Nel	86* 523 58.11 29 6.45 8 for 16 14 (12ct/2st)  Record 71* 347 67.25 21 9.67	2020-21 2020-21 2020-21 2020-21 2020-21 2020-21 2022-23  Year 2021-22 2022-23 2019-20 2022-23 2020-21
Highest Individual Score Highest Season Aggregate Highest Season Average Most Wickets in a Season Best Bowling Average Best Bowling Figures Most Dismissals by a Wicketkeeper  THIRD GRADE WOMEN Highest Individual Score Highest Season Aggregate Highest Season Average Most Wickets in a Season Best Bowling Average Best Bowling Figures	M Turik S Hughes  Name S Hughes R Hough K Crawford S Molyneux M Nel S Molyneux	86* 523 58.11 29 6.45 8 for 16 14 (12ct/2st)  Record 71* 347 67.25 21 9.67 6 for 9	2020-21 2020-21 2020-21 2020-21 2020-21 2020-21 2022-23  Year 2021-22 2022-23 2019-20 2022-23 2020-21 2022-23
Highest Individual Score Highest Season Aggregate Highest Season Average Most Wickets in a Season Best Bowling Average Best Bowling Figures Most Dismissals by a Wicketkeeper  THIRD GRADE WOMEN Highest Individual Score Highest Season Aggregate Highest Season Average Most Wickets in a Season Best Bowling Average Best Bowling Figures Most Dismissals by a Wicketkeeper	M Turik S Hughes  Name S Hughes R Hough K Crawford S Molyneux M Nel S Hughes S Hughes Name	86* 523 58.11 29 6.45 8 for 16 14 (12ct/2st)  Record 71* 347 67.25 21 9.67 6 for 9 16 (15ct/1st)	2020-21 2020-21 2020-21 2020-21 2020-21 2020-21 2022-23  Year 2021-22 2022-23 2019-20 2022-23 2020-21 2022-23 2020-21
Highest Individual Score Highest Season Aggregate Highest Season Average Most Wickets in a Season Best Bowling Average Best Bowling Figures Most Dismissals by a Wicketkeeper  THIRD GRADE WOMEN Highest Individual Score Highest Season Aggregate Highest Season Average Most Wickets in a Season Best Bowling Average Best Bowling Figures Most Dismissals by a Wicketkeeper  BREWER SHIELD Highest Individual Score	M Turik S Hughes  Name S Hughes R Hough K Crawford S Molyneux M Nel S Molyneux S Hughes Name R Medley	86* 523 58.11 29 6.45 8 for 16 14 (12ct/2st)  Record 71* 347 67.25 21 9.67 6 for 9 16 (15ct/1st)  Record	2020-21 2020-21 2020-21 2020-21 2020-21 2020-21 2022-23  Year 2021-22 2022-23 2019-20 2022-23 2020-21 2022-23 2020-21 Year 2018-19
Highest Individual Score Highest Season Aggregate Highest Season Average Most Wickets in a Season Best Bowling Average Best Bowling Figures Most Dismissals by a Wicketkeeper  THIRD GRADE WOMEN Highest Individual Score Highest Season Aggregate Highest Season Average Most Wickets in a Season Best Bowling Average Best Bowling Figures Most Dismissals by a Wicketkeeper  BREWER SHIELD Highest Individual Score Highest Season Aggregate	M Turik S Hughes  Name S Hughes R Hough K Crawford S Molyneux M Nel S Molyneux S Hughes Name R Medley H Moss	86* 523 58.11 29 6.45 8 for 16 14 (12ct/2st)  Record 71* 347 67.25 21 9.67 6 for 9 16 (15ct/1st)  Record 90* 361	2020-21 2020-21 2020-21 2020-21 2020-21 2020-21 2022-23  Year 2021-22 2022-23 2019-20 2022-23 2020-21 2022-23 2020-21 Year 2018-19 2022-23
Highest Individual Score Highest Season Aggregate Highest Season Average Most Wickets in a Season Best Bowling Average Best Bowling Figures Most Dismissals by a Wicketkeeper  THIRD GRADE WOMEN Highest Individual Score Highest Season Aggregate Highest Season Average Most Wickets in a Season Best Bowling Average Best Bowling Figures Most Dismissals by a Wicketkeeper  BREWER SHIELD Highest Individual Score Highest Season Aggregate Highest Season Aggregate Highest Season Aggregate Highest Season Aggregate Highest Season Average	M Turik S Hughes  Name S Hughes R Hough K Crawford S Molyneux M Nel S Molyneux S Hughes Name R Medley H Moss H Moss	86* 523 58.11 29 6.45 8 for 16 14 (12ct/2st)  Record 71* 347 67.25 21 9.67 6 for 9 16 (15ct/1st)  Record 90* 361 36.10	2020-21 2020-21 2020-21 2020-21 2020-21 2020-21 2022-23  Year 2021-22 2022-23 2019-20 2022-23 2020-21 2022-23 2020-21 Year 2018-19 2022-23 2022-23 2022-23
Highest Individual Score Highest Season Aggregate Highest Season Average Most Wickets in a Season Best Bowling Average Best Bowling Figures Most Dismissals by a Wicketkeeper  THIRD GRADE WOMEN Highest Individual Score Highest Season Aggregate Highest Season Average Most Wickets in a Season Best Bowling Average Best Bowling Figures Most Dismissals by a Wicketkeeper  BREWER SHIELD Highest Individual Score Highest Season Aggregate Highest Season Aggregate Highest Season Average Most Wickets in a Season	M Turik S Hughes  Name S Hughes R Hough K Crawford S Molyneux M Nel S Molyneux S Hughes  Name R Medley H Moss L Hughes	86* 523 58.11 29 6.45 8 for 16 14 (12ct/2st)  Record 71* 347 67.25 21 9.67 6 for 9 16 (15ct/1st)  Record 90* 361 36.10 30	2020-21 2020-21 2020-21 2020-21 2020-21 2020-21 2022-23  Year 2021-22 2022-23 2019-20 2022-23 2020-21 Year 2018-19 2022-23 2022-23 2022-23 2022-23 2022-23 2022-23 2022-23
Highest Individual Score Highest Season Aggregate Highest Season Average Most Wickets in a Season Best Bowling Average Best Bowling Figures Most Dismissals by a Wicketkeeper  THIRD GRADE WOMEN Highest Individual Score Highest Season Aggregate Highest Season Average Most Wickets in a Season Best Bowling Figures Most Dismissals by a Wicketkeeper  BREWER SHIELD Highest Individual Score Highest Season Aggregate Highest Season Aggregate Highest Season Aggregate Highest Season Aggregate Highest Season Average Most Wickets in a Season Best Bowling Average	M Turik S Hughes  Name S Hughes R Hough K Crawford S Molyneux M Nel S Molyneux S Hughes Name R Medley H Moss H Moss L Hughes J Mulcahy	86* 523 58.11 29 6.45 8 for 16 14 (12ct/2st)  Record 71* 347 67.25 21 9.67 6 for 9 16 (15ct/1st)  Record 90* 361 36.10 30 5.19	2020-21 2020-21 2020-21 2020-21 2020-21 2020-21 2022-23  Year 2021-22 2022-23 2019-20 2022-23 2020-21 Year 2018-19 2022-23 2022-23 2022-23 2022-23 2022-23 2022-23 2022-23 2022-23 2022-23
Highest Individual Score Highest Season Aggregate Highest Season Average Most Wickets in a Season Best Bowling Average Best Bowling Figures Most Dismissals by a Wicketkeeper  THIRD GRADE WOMEN Highest Individual Score Highest Season Aggregate Highest Season Average Most Wickets in a Season Best Bowling Average Best Bowling Figures Most Dismissals by a Wicketkeeper  BREWER SHIELD Highest Individual Score Highest Season Aggregate Highest Season Aggregate Highest Season Average Most Wickets in a Season	M Turik S Hughes  Name S Hughes R Hough K Crawford S Molyneux M Nel S Molyneux S Hughes  Name R Medley H Moss L Hughes	86* 523 58.11 29 6.45 8 for 16 14 (12ct/2st)  Record 71* 347 67.25 21 9.67 6 for 9 16 (15ct/1st)  Record 90* 361 36.10 30	2020-21 2020-21 2020-21 2020-21 2020-21 2020-21 2022-23  Year 2021-22 2022-23 2019-20 2022-23 2020-21 Year 2018-19 2022-23 2022-23 2022-23 2022-23 2022-23 2022-23 2022-23

## **Events with opportunities**







With high-level networking and knowledge, Quest's unique events are designed to inform and inspire you - helping you grow your business and progress your career.

To see what's currently on the Quest agenda, visit our website.





# GIEDWIN STATES





















