

146TH ANNUAL REPORT

AND BALANCE SHEET | SEASON 2023/24









W'S CLUB CHAMPS





MEN'S CLUB CHAMPIONS 2023/24



WOMEN'S CLUB CHAMPIONS 2023/24







Table of Contents

Life Members 6 Previous Administration 7 Non Playing Blue Blood Members 7 Board Member Attendance 8 Men's Performance Last 15 Years 8 Premierships 9 Thank You to our Wonderful Volunteers 10 Charity Partners 11 Icharity Partners 11 Ichary Sponsors 13 Community Cricket 17 President's Report 18 Secretary's Report 20 International and First Class Representatives 22 Lehampagne Cricketers 22 2023/24 Major Award Winners 24 Player Milestones and Records 26 Leading Bowling Averages 2023/24 27 Leading Bowling Averages 2023/24 27 Leading Bowling Averages 2023/24 27 Leading Bowling Statistics 33 1st Grade Batting Statistics 33 1st Grade Batting Statistics 34 2nd Grade Bowling Statistics 36 2nd Grade Batting Statistics 40 3rd Grade Report 45 4t	Office Bearers	6
Non Playing Blue Blood Members 7 Board Member Attendance 8 Men's Performance Last 15 Years 8 Premierships 9 Thank You to our Wonderful Volunteers 10 Charity Partners 11 IClub Sponsors 11 Community Cricket 17 President's Report 18 Secretary's Report 18 International and First Class Representatives 22 Lampagne Cricketers 23 2023/24 Major Award Winners 24 Player Milestones and Records 26 Leading Batting Averages 2023/24 27 Leading Bowling Averages 2023/24 27 Club Coaches Report 28 1st Grade Batting Statistics 33 1st Grade Bowling Statistics 34 2nd Grade Batting Statistics 34 2nd Grade Batting Statistics 39 2nd Grade Bowling Statistics 40 3rd Grade Bowling Statistics 40 3rd Grade Bowling Statistics 45 4th Grade Bowling Statistics <t< td=""><td>Life Members</td><td>6</td></t<>	Life Members	6
Board Member Attendance. 8 Men's Performance Last 15 Years 9 Premeirships 9 Thank You to our Wonderful Volunteers 10 Charity Partners 11 Club Sponsors 11 Player Sponsors 13 Community Cricket 17 President's Report 18 Secretary's Report 20 International and First Class Representatives 22 Champagne Cricketers 23 2023/24 Major Award Winners 24 Player Milestones and Records 26 Leading Bowling Averages 2023/24 27 Club Coaches Report 28 1st Grade Batting Averages 2023/24 27 Club Coaches Report 28 1st Grade Batting Statistics 34 1st Grade Report 36 2nd Grade Report 36 2nd Grade Batting Statistics 49 2nd Grade Bowling Statistics 49 2nd Grade Bowling Statistics 40 3nd Grade Report 45 4th Grade Bowling Statistics 50 5th Grade Bowling Statisti		
Men's Performance Last 15 Years 8 Premierships 9 Thank You to our Wonderful Volunteers 10 Charity Partners 11 Club Sponsors 11 Player Sponsors 13 Community Cricket 17 President's Report 18 Secretary's Report 18 Secretary's Report 20 International and First Class Representatives 22 Champagne Cricketers 23 2023/24 Major Award Winners 24 Player Milestones and Records 26 Leading Batting Averages 2023/24 27 Leading Bowling Averages 2023/24 27 Leading Bowling Averages 2023/24 27 Leading Bowling Statistics 38 1st Grade Report 38 1st Grade Batting Statistics 33 1st Grade Bowling Statistics 34 1st Grade Bowling Statistics 36 2nd Grade Report 36 2nd Grade Bowling Statistics 40 3nd Grade Bowling Statistics 45 4th Grade Batting Statistics 50 5	Non Playing Blue Blood Members	7
Premierships 9 Thank You to our Wonderful Volunteers 10 Charity Partners 11 Club Sponsors 11 Player Sponsors 13 Community Cricket 17 President's Report 18 Secretary's Report 20 International and First Class Representatives 22 Champagne Cricketers 23 2023/24 Major Award Winners 24 Player Milestones and Records 26 Leading Batting Averages 2023/24 27 Leading Bowling Averages 2023/24 27 Club Coaches Report 28 1st Grade Batting Statistics 30 1st Grade Bowling Statistics 33 1st Grade Bowling Statistics 34 2nd Grade Report 35 2nd Grade Report 36 2nd Grade Batting Statistics 39 2nd Grade Bowling Statistics 39 2nd Grade Bowling Statistics 40 3rd Grade Bowling Statistics 40 3rd Grade Bowling Statistics 45	Board Member Attendance	8
Thank You to our Wonderful Volunteers 10 Charity Partners 11 Club Sponsors 11 Player Sponsors 13 Community Cricket 17 President's Report 18 Secretary's Report 20 International and First Class Representatives 22 Champagne Cricketers 23 2023/24 Major Award Winners 24 Player Milestones and Records 26 Leading Batting Averages 2023/24 27 Leading Bowling Averages 2023/24 27 Club Coaches Report 28 1st Grade Beport 30 1st Grade Bowling Statistics 33 1st Grade Report 36 2nd Grade Report 36 2nd Grade Bowling Statistics 36 2nd Grade Bowling Statistics 40 3rd Grade Bowling Statistics 50 5th Grade Bowling Statistics 50	Men's Performance Last 15 Years	8
Charity Partners 11 Club Sponsors 11 Player Sponsors 13 Community Cricket 17 President's Report 18 Secretary's Report 20 International and First Class Representatives 22 Champagne Cricketers 23 2023/24 Major Award Winners 24 Player Milestones and Records 26 Leading Batting Averages 2023/24 27 Leading Bowling Averages 2023/24 27 Leading Bowling Averages 2023/24 27 Club Coaches Report 28 1st Grade Report 28 1st Grade Batting Statistics 33 1st Grade Career of Current Players 35 2nd Grade Bowling Statistics 39 2nd Grade Bowling Statistics 40 3rd Grade Bowling Statistics 40 3rd Grade Bowling Statistics 40 3rd Grade Bowling Statistics 45 4th Grade Report 46 4th Grade Bowling Statistics 50 5th Grade Report 50 4th Grade Bowling Statistics 50 <	Premierships	9
Club Sponsors 11 Player Sponsors. 13 Community Cricket 17 President's Report 18 Secretary's Report 20 International and First Class Representatives 22 Champagne Cricketers 23 2023/24 Major Award Winners 24 Player Milestones and Records 26 Leading Battling Averages 2023/24 27 Leading Bowling Averages 2023/24 27 Club Coaches Report 28 1st Grade Report 28 1st Grade Bowling Statistics 33 1st Grade Bowling Statistics 34 1st Grade Bowling Statistics 34 2nd Grade Report 36 2nd Grade Bowling Statistics 39 2nd Grade Bowling Statistics 40 3rd Grade Bowling Statistics 44 3rd Grade Bowling Statistics 45 4th Grade Bowling Statistics 45 4th Grade Bowling Statistics 50 5th Grade Bowling Statistics 50 5th Grade Bowling Statistics 50 5th Grade Bowling Statistics 56	Thank You to our Wonderful Volunteers	10
Player Sponsors. 13 Community Cricket 17 President's Report 20 International and First Class Representatives 22 Champagne Cricketers 23 2023/24 Major Award Winners 24 Player Milestones and Records 26 Leading Batting Averages 2023/24 27 Leading Bowling Averages 2023/24 27 Leading Bowling Averages 2023/24 27 Leading Statistics 30 1st Grade Report 28 1st Grade Bowling Statistics 33 1st Grade Bowling Statistics 34 2nd Grade Batting Statistics 34 2nd Grade Bowling Statistics 39 2nd Grade Bowling Statistics 40 3rd Grade Bowling Statistics 44 3rd Grade Bowling Statistics 45 4th Grade Bowling Statistics 45 4th Grade Bowling Statistics 50 5th Grade Bowling Statistics 50 5th Grade Bowling Statistics 50 5th Grade Bowling Statistics 56 5th Grade Bowling	Charity Partners	11
Community Cricket 17 President's Report 18 Secretary's Report 20 International and First Class Representatives 22 Champagne Cricketers 23 2023/24 Major Award Winners 24 Player Milestones and Records 26 Leading Batting Averages 2023/24 27 Leading Bowling Averages 2023/24 27 Leading Bowling Averages 2023/24 27 Leading Bowling Statistics 33 1st Grade Report 36 1st Grade Batting Statistics 34 1st Grade Bowling Statistics 34 1st Grade Report 36 2nd Grade Report 36 2nd Grade Bowling Statistics 39 2nd Grade Bowling Statistics 40 3rd Grade Report 41 3rd Grade Bowling Statistics 45 4th Grade Bowling Statistics 45 4th Grade Bowling Statistics 55 5th Grade Bowling Statistics 55 5th Grade Bowling Statistics 56 6poidevin-Gray Report 57 </td <td>Club Sponsors</td> <td>11</td>	Club Sponsors	11
President's Report 18 Secretary's Report 20 International and First Class Representatives 22 Champagne Cricketers 23 2023/24 Major Award Winners 24 Player Milestones and Records 26 Leading Batting Averages 2023/24 27 Leading Bowling Averages 2023/24 27 Club Coaches Report 28 1st Grade Report 30 1st Grade Bowling Statistics 33 1st Grade Bowling Statistics 34 2nd Grade Report 36 2nd Grade Bowling Statistics 39 2nd Grade Bowling Statistics 40 3rd Grade Bowling Statistics 40 4rd Grade Bowling Statistics 45 4th Grade Bowling Statistics 45 4th Grade Bowling Statistics 50 5th Grade Report 52 5th Grade Bowling Statistics 56 5th Grade Bowling Statistics <td>Player Sponsors</td> <td>13</td>	Player Sponsors	13
Secretary's Report 20 International and First Class Representatives 22 Champagne Cricketers 23 2023/24 Major Award Winners 24 Player Milestones and Records 26 Leading Batting Averages 2023/24 27 Leading Bowling Averages 2023/24 27 Leading Bowling Statistics 30 1st Grade Report 30 1st Grade Bowling Statistics 34 1st Grade Bowling Statistics 34 1st Grade Report 35 2nd Grade Report 36 2nd Grade Bowling Statistics 40 3rd Grade Report 41 3rd Grade Bowling Statistics 45 4th Grade Bowling Statistics 50 5th Grade Report 50 4th Grade Bowling Statistics 50 5th Grade Bowling Statistics 50 5th Grade Bowling Statistics 50 5th Grade Bowling Statistics	Community Cricket	17
International and First Class Representatives 22 Champagne Cricketers 23 2023/24 Major Award Winners 24 Player Milestones and Records 26 Leading Batting Averages 2023/24 27 Leading Bowling Averages 2023/24 27 Club Coaches Report 28 1st Grade Report 30 1st Grade Batting Statistics 33 1st Grade Bowling Statistics 34 1st Grade Report 36 2nd Grade Batting Statistics 39 2nd Grade Bowling Statistics 39 2nd Grade Bowling Statistics 40 3rd Grade Report 41 3rd Grade Bowling Statistics 45 4th Grade Report 44 3rd Grade Bowling Statistics 45 4th Grade Bowling Statistics 45 4th Grade Bowling Statistics 50 5th Grade Bowling Statistics 50 5poidevin-Gray Report	President's Report	18
Champagne Cricketers 23 2023/24 Major Award Winners 24 Player Milestones and Records 26 Leading Batting Averages 2023/24 27 Leading Bowling Averages 2023/24 27 Club Coaches Report 28 1st Grade Report 30 1st Grade Batting Statistics 33 1st Grade Bowling Statistics 34 1st Grade Bowling Statistics 35 2nd Grade Batting Statistics 36 2nd Grade Batting Statistics 39 2nd Grade Bowling Statistics 40 3rd Grade Report 41 3rd Grade Bowling Statistics 44 3rd Grade Bowling Statistics 45 4th Grade Bowling Statistics 45 4th Grade Bowling Statistics 49 4th Grade Bowling Statistics 50 5th Grade Bowling Statistics 50 5th Grade Bowling Statistics 55 5th Grade Bowling Statistics 56 Poidevin-Gray Report 57 Poidevin-Gray Report 57 Poidevin-Gray Bowling Statistics 59 Green Shield Report	Secretary's Report	20
2023/24 Major Award Winners 24 Player Milestones and Records 26 Leading Batting Averages 2023/24 27 Leading Bowling Averages 2023/24 27 Club Coaches Report 28 1st Grade Report 30 1st Grade Batting Statistics 33 1st Grade Bowling Statistics 34 1st Grade Report 36 2nd Grade Report 36 2nd Grade Batting Statistics 39 2nd Grade Bowling Statistics 40 3rd Grade Batting Statistics 40 3rd Grade Batting Statistics 44 3rd Grade Batting Statistics 44 4rd Grade Bowling Statistics 45 4th Grade Bowling Statistics 45 4th Grade Bowling Statistics 50 5th Grade Bowling Statistics 50 5th Grade Bowling Statistics 55 5th Grade Bowling Statistics 56 Poidevin-Gray Report 57 Poidevin-Gray Bowling Statistics 59 Poidevin-Gray Bowling Statistics 59 Green Shield Beyort 60 Green Shield Bowling Statistics	International and First Class Representatives	22
Player Milestones and Records 26 Leading Batting Averages 2023/24 27 Leading Bowling Averages 2023/24 27 Club Coaches Report 28 1st Grade Report 30 1st Grade Batting Statistics 33 1st Grade Bowling Statistics 34 1st Grade Report 36 2nd Grade Report 36 2nd Grade Batting Statistics 40 3rd Grade Bowling Statistics 40 3rd Grade Bowling Statistics 44 3rd Grade Bowling Statistics 45 4th Grade Bowling Statistics 45 4th Grade Bowling Statistics 46 4th Grade Bowling Statistics 50 5th Grade Report 52 5th Grade Bowling Statistics 50 5th Grade Bowling Statistics 55 5th Grade Bowling Statistics 55 5ch Grade Report 57 Poidevin-Gray Report 57 Poidevin-Gray Batting Statistics 59 Poidevin-Gray Bowling Statistics 59 Green Shield Batting Statistics 59 Green Shield Bowling Statistics		
Leading Batting Averages 2023/24 27 Leading Bowling Averages 2023/24 27 Club Coaches Report 28 1st Grade Report 30 1st Grade Batting Statistics 33 1st Grade Bowling Statistics 34 1st Grade Career of Current Players 35 2nd Grade Report 36 2nd Grade Batting Statistics 49 2nd Grade Bowling Statistics 40 3rd Grade Bowling Statistics 44 3rd Grade Batting Statistics 45 4th Grade Bowling Statistics 45 4th Grade Bowling Statistics 49 4th Grade Bowling Statistics 50 5th Grade Report 52 5th Grade Bowling Statistics 50 5th Grade Bowling Statistics 55 5th Grade Bowling Statistics 56 Poidevin-Gray Report 57 Poidevin-Gray Bowling Statistics 59 Poidevin-Gray Bowling Statistics 59 Green Shield Betting Statistics 59 Green Shield Bowling Statistics 62 Women's Head of Cricket Report 65 1st Grade Wo	2023/24 Major Award Winners	24
Leading Bowling Averages 2023/24 27 Club Coaches Report 28 1st Grade Report 30 1st Grade Batting Statistics 33 1st Grade Bowling Statistics 34 1st Grade Career of Current Players 35 2nd Grade Report 36 2nd Grade Batting Statistics 39 2nd Grade Bowling Statistics 40 3rd Grade Report 41 3rd Grade Bowling Statistics 44 4rd Grade Bowling Statistics 45 4th Grade Bowling Statistics 45 4th Grade Bowling Statistics 49 4th Grade Bowling Statistics 50 5th Grade Bowling Statistics 50 5th Grade Bowling Statistics 55 5th Grade Bowling Statistics 56 Poidevin-Gray Report 52 5th Grade Bowling Statistics 59 Poidevin-Gray Bowling Statistics 59 Green Shield Batting Statistics 59 Green Shield Batting Statistics 59 Green Shield Bowling Statistics 62 Green Shield Bowling Statistics 62 Women's Head of	Player Milestones and Records	26
Club Coaches Report 28 1st Grade Report 30 1st Grade Batting Statistics 33 1st Grade Bowling Statistics 34 1st Grade Career of Current Players 35 2nd Grade Report 36 2nd Grade Batting Statistics 39 2nd Grade Bowling Statistics 40 3rd Grade Report 41 3rd Grade Bowling Statistics 45 4th Grade Report 46 4th Grade Batting Statistics 49 4th Grade Bowling Statistics 50 5th Grade Bowling Statistics 50 5th Grade Report 52 5th Grade Bowling Statistics 55 5th Grade Bowling Statistics 56 Poidevin-Gray Report 52 9roidevin-Gray Batting Statistics 56 Poidevin-Gray Bowling Statistics 59 Green Shield Report 60 Green Shield Bowling Statistics 62 Green Shield Bowling Statistics 6	Leading Batting Averages 2023/24	27
1st Grade Report 30 1st Grade Batting Statistics 33 1st Grade Bowling Statistics 34 1st Grade Career of Current Players 35 2nd Grade Report 36 2nd Grade Batting Statistics 39 2nd Grade Bowling Statistics 40 3rd Grade Report 41 3rd Grade Bowling Statistics 44 3rd Grade Bowling Statistics 45 4th Grade Bowling Statistics 45 4th Grade Bowling Statistics 50 5th Grade Bowling Statistics 50 5th Grade Report 52 5th Grade Bowling Statistics 55 5th Grade Bowling Statistics 56 Poidevin-Gray Report 57 Poidevin-Gray Bowling Statistics 59 Poidevin-Gray Bowling Statistics 59 Poidevin-Gray Bowling Statistics 59 Green Shield Report 60 Green Shield Bowling Statistics 62 Green Shield Bowling Statistics 62 Women's Head of Cricket Report 65 1st Grade Women's Report 67	Leading Bowling Averages 2023/24	27
1st Grade Batting Statistics 33 1st Grade Bowling Statistics 34 1st Grade Career of Current Players 35 2nd Grade Report 36 2nd Grade Batting Statistics 39 2nd Grade Bowling Statistics 40 3rd Grade Report 41 3rd Grade Bowling Statistics 45 4th Grade Bowling Statistics 45 4th Grade Batting Statistics 49 4th Grade Bowling Statistics 50 5th Grade Report 52 5th Grade Bowling Statistics 55 5th Grade Bowling Statistics 55 5th Grade Bowling Statistics 56 Poidevin-Gray Batting Statistics 56 Poidevin-Gray Bowling Statistics 59 Green Shield Report 60 Green Shield Bowling Statistics 62 Green Shield Bowling Statistics 62 Women's Head of Cricket Report 65 1st Grade Women's Report 65	Club Coaches Report	28
1st Grade Bowling Statistics 34 1st Grade Career of Current Players 35 2nd Grade Report 36 2nd Grade Batting Statistics 39 2nd Grade Report 41 3rd Grade Batting Statistics 44 3rd Grade Bowling Statistics 45 4th Grade Bowling Statistics 45 4th Grade Report 46 4th Grade Bowling Statistics 49 4th Grade Bowling Statistics 50 5th Grade Report 52 5th Grade Bowling Statistics 55 5th Grade Bowling Statistics 55 5th Grade Bowling Statistics 56 Poidevin-Gray Report 57 Poidevin-Gray Bowling Statistics 59 Green Shield Report 60 Green Shield Batting Statistics 59 Green Shield Bowling Statistics 62 Women's Head of Cricket Report 65 1st Grade Women's Report 65	1st Grade Report	30
1st Grade Career of Current Players 35 2nd Grade Report 36 2nd Grade Batting Statistics 39 2nd Grade Bowling Statistics 40 3rd Grade Report 41 3rd Grade Bowling Statistics 44 3rd Grade Bowling Statistics 45 4th Grade Bowling Statistics 49 4th Grade Bowling Statistics 50 5th Grade Report 52 5th Grade Bowling Statistics 55 5th Grade Bowling Statistics 56 Poidevin-Gray Report 57 Poidevin-Gray Batting Statistics 59 Green Shield Report 60 Green Shield Batting Statistics 62 Green Shield Bowling Statistics 62 Green Shield Bowling Statistics 62 Green Shield Bowling Statistics 62 Women's Head of Cricket Report 65 1st Grade Women's Report 67	1st Grade Batting Statistics	33
2nd Grade Report 36 2nd Grade Batting Statistics 39 2nd Grade Bowling Statistics 40 3rd Grade Report 41 3rd Grade Bowling Statistics 44 3rd Grade Bowling Statistics 45 4th Grade Report 46 4th Grade Bowling Statistics 50 5th Grade Report 52 5th Grade Batting Statistics 55 5th Grade Bowling Statistics 56 Poidevin-Gray Report 57 Poidevin-Gray Batting Statistics 59 Green Shield Report 60 Green Shield Batting Statistics 62 Green Shield Bowling Statistics 62 Green Shield Bowling Statistics 62 Green Shield Bowling Statistics 62 Women's Head of Cricket Report 65 1st Grade Women's Report 67	1st Grade Bowling Statistics	34
2nd Grade Batting Statistics 39 2nd Grade Bowling Statistics 40 3rd Grade Report 41 3rd Grade Bowling Statistics 44 3rd Grade Bowling Statistics 45 4th Grade Report 46 4th Grade Bowling Statistics 50 5th Grade Report 52 5th Grade Batting Statistics 55 5th Grade Bowling Statistics 56 Poidevin-Gray Report 57 Poidevin-Gray Batting Statistics 59 Poidevin-Gray Bowling Statistics 59 Green Shield Report 60 Green Shield Bowling Statistics 62 Green Shield Bowling Statistics 62 Green Shield Bowling Statistics 62 Women's Head of Cricket Report 65 1st Grade Women's Report 67	1st Grade Career of Current Players	35
2nd Grade Bowling Statistics 40 3rd Grade Report 41 3rd Grade Batting Statistics 44 3rd Grade Bowling Statistics 45 4th Grade Report 46 4th Grade Bowling Statistics 50 5th Grade Report 52 5th Grade Batting Statistics 55 5th Grade Bowling Statistics 56 Poidevin-Gray Report 57 Poidevin-Gray Batting Statistics 59 Poidevin-Gray Bowling Statistics 59 Green Shield Report 60 Green Shield Batting Statistics 62 Green Shield Bowling Statistics 62 Women's Head of Cricket Report 65 1st Grade Women's Report 67	2nd Grade Report	36
3rd Grade Report 41 3rd Grade Batting Statistics 44 3rd Grade Bowling Statistics 45 4th Grade Report 46 4th Grade Bowling Statistics 50 5th Grade Report 52 5th Grade Batting Statistics 55 5th Grade Bowling Statistics 56 Poidevin-Gray Report 57 Poidevin-Gray Batting Statistics 59 Poidevin-Gray Bowling Statistics 59 Green Shield Report 60 Green Shield Batting Statistics 62 Green Shield Bowling Statistics 62 Women's Head of Cricket Report 65 1st Grade Women's Report 67	2nd Grade Batting Statistics	39
3rd Grade Batting Statistics 44 3rd Grade Bowling Statistics 45 4th Grade Report 46 4th Grade Bowling Statistics 50 5th Grade Report 52 5th Grade Batting Statistics 55 5th Grade Bowling Statistics 56 Poidevin-Gray Report 57 Poidevin-Gray Batting Statistics 59 Poidevin-Gray Bowling Statistics 59 Green Shield Report 60 Green Shield Batting Statistics 62 Green Shield Bowling Statistics 62 Women's Head of Cricket Report 65 1st Grade Women's Report 67	2nd Grade Bowling Statistics	40
3rd Grade Bowling Statistics.454th Grade Report.464th Grade Batting Statistics.505th Grade Report.525th Grade Batting Statistics.555th Grade Bowling Statistics.555th Grade Bowling Statistics.56Poidevin-Gray Report.57Poidevin-Gray Batting Statistics.59Poidevin-Gray Bowling Statistics.59Green Shield Report.60Green Shield Batting Statistics.62Green Shield Bowling Statistics.62Women's Head of Cricket Report.651st Grade Women's Report.67	3rd Grade Report	41
4th Grade Report464th Grade Batting Statistics505th Grade Report525th Grade Batting Statistics555th Grade Bowling Statistics555th Grade Bowling Statistics56Poidevin-Gray Report57Poidevin-Gray Batting Statistics59Poidevin-Gray Bowling Statistics59Green Shield Report60Green Shield Batting Statistics62Green Shield Bowling Statistics62Women's Head of Cricket Report651st Grade Women's Report67	3rd Grade Batting Statistics	44
4th Grade Batting Statistics494th Grade Bowling Statistics505th Grade Report525th Grade Batting Statistics555th Grade Bowling Statistics56Poidevin-Gray Report57Poidevin-Gray Batting Statistics59Poidevin-Gray Bowling Statistics59Green Shield Report60Green Shield Batting Statistics62Green Shield Bowling Statistics62Women's Head of Cricket Report651st Grade Women's Report67	3rd Grade Bowling Statistics	45
4th Grade Bowling Statistics505th Grade Report525th Grade Batting Statistics555th Grade Bowling Statistics56Poidevin-Gray Report57Poidevin-Gray Batting Statistics59Poidevin-Gray Bowling Statistics59Green Shield Report60Green Shield Batting Statistics62Green Shield Bowling Statistics62Women's Head of Cricket Report651st Grade Women's Report67	4th Grade Report	46
5th Grade Report525th Grade Batting Statistics555th Grade Bowling Statistics56Poidevin-Gray Report57Poidevin-Gray Batting Statistics59Poidevin-Gray Bowling Statistics59Green Shield Report60Green Shield Batting Statistics62Green Shield Bowling Statistics62Women's Head of Cricket Report651st Grade Women's Report67	4th Grade Batting Statistics	49
5th Grade Batting Statistics555th Grade Bowling Statistics56Poidevin-Gray Report57Poidevin-Gray Batting Statistics59Poidevin-Gray Bowling Statistics59Green Shield Report60Green Shield Batting Statistics62Green Shield Bowling Statistics62Women's Head of Cricket Report651st Grade Women's Report67	4th Grade Bowling Statistics	50
5th Grade Bowling Statistics56Poidevin-Gray Report57Poidevin-Gray Batting Statistics59Poidevin-Gray Bowling Statistics59Green Shield Report60Green Shield Batting Statistics62Green Shield Bowling Statistics62Women's Head of Cricket Report651st Grade Women's Report67	5th Grade Report	52
Poidevin-Gray Report	5th Grade Batting Statistics	55
Poidevin-Gray Report	5th Grade Bowling Statistics	56
Poidevin-Gray Bowling Statistics		
Green Shield Report	Poidevin-Gray Batting Statistics	59
Green Shield Batting Statistics	Poidevin-Gray Bowling Statistics	59
Green Shield Batting Statistics	Green Shield Report	60
Green Shield Bowling Statistics		
Women's Head of Cricket Report65 1st Grade Women's Report67	_	
1st Grade Women's Report67	_	
·	•	
-	1st Grade Women's Batting Statistics	69





1st Grade Women's Bowling Statistics	70
2nd Grade Women's Report	71
2nd Grade Women's Batting Statistics	73
2nd Grade Women's Bowling Statistics	74
3rd Grade Women's Report	75
3rd Grade Women's Batting Statistics	78
3rd Grade Women's Bowling Statistics	79
Brewer Shield Report	80
Brewer Shield Batting Statistics	82
Brewer Shield Bowling Statistics	83
2023/24 Consolidated Statistics	84
Club Records 1878 - 2024	87
Club Record Partnerships	89
Career Records of Current Players	91
Players Who Have Scored Over 5,000 Grade Runs	
Players Who Have Taken Over 300 Grade Wickets	
Rest Performances Last 10 Years	97



A huge thank you to Ian Bird Photography for the use of their photos in this Annual Report. Ian Bird is an amazing supporter of Manly Cricket, and undoubtedly the best photographer in Sydney. We encourage all club members, sponsors, players, parents and supporters to use his services. Whether it is a corporate shoot, wedding, or personal family portraits, Ian Bird is your man — check out his website at www.ianbirdphotography.com for more of his exceptional work.





Office Bearers

PATRONS

Mike Baird AO – Former NSW Premier Michael Regan – Wakehurst Member of Parliament James Griffin – Manly Member of Parliament

HONORARY PRESIDENT

Andrew Fraser

HONORARY DEPUTY PRESIDENT

David Gainsford

HONORARY SECRETARY

Steve Beatty

ASSISTANT HONORARY SECRETARY

Joel Mason

HONORARY TREASURER

Scott McLachlan

ASSISTANT HONORARY TREASURER

Andrew Jamieson

GENERAL BOARD

Ross Denny Phill Edwards Sam Hole

SELECTION COMMITTEE

David Gainsford – Chairman of Selectors Jay Lenton – 1st Grade captain Andrew Jamieson – 2nd Grade captain Sam Hole – 3rd Grade captain Adam Parkinson – 4th Grade captain Simon Waddington – 5th Grade captain

MENS COACHES

David Gainsford – Director of Cricket
Roy Vumbaca – Club Coach
Jay Lenton – Assistant Club Coach
Jackson Bird – Fast Bowling Coach
Sam Mesite – Assistant Batting Coach
Ross Trewartha – Assistant Batting Coach
Ahillen Beadle – Assistant Batting Coach
Cameron Merchant – Assistant Batting Coach
David Gardiner – Fielding Coach
Mike O'Neill – Throwing Coach
Aidan Baker – Poidevin-Gray Coach

GREEN SHIELD COACHES

Kevin Davies Josh Seward Bertie Foreman

WOMENS COACHES

Duncan Kerr Dom Wheeler Mechelle Hare Simon Molyneux Bill McLerie Matt White Will Gustafson Lachlan Coyte Josh Coyte Oscar Lucius Lachlan Trewartha Ross Denny – Chairman of Selectors

Life Members

HONORARY LIFE MEMBERS

Barry Rothwell	Greg Hill
Jim Stewart	Gary Flowers
Sam Mesite	Don Sellin
Mike Pawley OAM	Gavin Fletcher
Andrew Fraser	Mal Elliot
Ron Holmes	David Patterson
Bob Brenner	Richard Fry
Frank Turner	Keith Fitzpatrick
Shawn Bradstreet	Terry Lee OAM
Brian Kinsey	John Warn
Graeme Beard	Geoff Rogers
David Gainsford	Joel Mason
Warren Evans	Gordon Currie
Tim Cruickshank	

HONORARY LIFE MEMBERS (DECEASED)

Bruce Adrian	Alex Anderson
Jim Burke	Les Gwynne
C Cochrane	Bruce Cook
H Dunlop	C Hayes
C Hayman	W Hoy
C Laurence	W S Mitchell
Robert Aubrey Oxlade CBE	George Lowe MBE
Cliff Searle	L A Soman
R Pitt	John Hodgson
M Hayman	Alan Turner
John Stephenson	Eddie Robinson
Tom Brooks OAM	Peter Philpott OAM
Michael Shepheard	Tom Spencer





Previous Administration

HONORARY PRESIDENTS (12)

DATES	NAME	YEARS
1878-1896	Alfred Hilder	18
1897-1922	Dr David Thomas	25
1922-1955	Robert Aubrey Oxlade CBE	33
1955-1966	George Lowe MBE	11
1966-1976	John Hodgson	10
1976-1980	John Stephenson	4
1980-1984	Barry Rothwell	4
1984-1991	Jim Stewart	8
1991-1999	Gary Flowers	8
1999-2000	Ron Holmes	1
2000-2004	Tim Farriss	4
2004-Present	Andrew Fraser	20*

EXECUTIVE ADMINISTRATION – LAST 10 YEARS

YEAR	HON PRESIDENT	HON SECRETARY	HON TREASURER
2014-15	Andrew Fraser	Steve Beatty	Scott McLachlan
2015-16	Andrew Fraser	Steve Beatty	Scott McLachlan
2016-17	Andrew Fraser	Steve Beatty	Scott McLachlan
2017-18	Andrew Fraser	Steve Beatty	Scott McLachlan
2018-19	Andrew Fraser	Steve Beatty	Scott McLachlan
2019-20	Andrew Fraser	Steve Beatty	Scott McLachlan
2020-21	Andrew Fraser	Steve Beatty	Scott McLachlan
2021-22	Andrew Fraser	Steve Beatty	Scott McLachlan
2022-23	Andrew Fraser	Steve Beatty	Scott McLachlan
2023-24	Andrew Fraser	Steve Beatty	Scott McLachlan

Non Playing Blue Blood Members

Michael Osbourne	Mathew Balch	Tim Ashelford	Carol Boulton
Joel Mason	Bob Rickey	Neil Morgan	Dean Abbey
Harj Dhillon	Ben King	Simon Waddington	Mark Williams
Luke Pryke	Russell Merchant	John Borzi	Nathan Croft
Andrew Stewart	Barry Barnes	Nick McLachlan	Bertie Kapoor
Sam Mesite	David Ford	Alan Handley	Scott Brewster
Richard Booth	Jamie Turmanis	Bob Brenner	Gareth Youell
Paul Hartmann	Rowan Hamman	Paul Wilson	Chris Hynes
Nathan Horley	Frank Turner	Stephen Shepherd	Nathan Austin
Ron Holmes	Tony Pitcher	Justin Cox	Peter Jamieson
Gary Holmes	John Peters	John Shepheard	Heather Jamieson
Eddie Meth	Luke Peters	Brad Pamp	Phil Marks





Board Member Attendance

TITLE	NAME	% ATTENDANCE
Hon. President	Andrew Fraser	75%
Hon. Vice President	David Gainsford	100%
Hon. Secretary	Steve Beatty	100%
Hon. Treasurer	Scott McLachlan	100%
Hon. Assistant Secretary	Joel Mason	100%
Hon. Assistant Treasurer	Andrew Jamieson	100%
Board Member	Ross Denny	100%
Board Member	Phill Edwards	100%
Board Member	Sam Hole	75%

Men's Performance Last 15 Years

YEAR	CLUB CHAMPIONSHIP	1ST GRADE	2ND GRADE	3RD GRADE	4TH GRADE	5TH GRADE	PG's	Green Shield
2023-24	1 st	2 nd	3 rd	2 nd	1 st	1 st	5 th	1 st
2022-23	1 st	3 rd	1 st	2 nd	1 st	2 nd	4 th	6 th
2021-22	3 rd	4 th	2 nd	7 th	1 st	5 th	6 th	5 th
2020-21	2 nd	3 rd	1 st	5 th	15 th	8 th	3 rd	3 rd
2019-20	5 th	11 th	7 th	6 th	5 th	6 th	14 th	4 th
2018-19	6 th	14 th	9 th	3 rd	2 nd	8 th	13 th	2 nd
2017-18	1 st	8 th	2 nd	8 th	1st	1 st	5 th	2 nd
2016-17	6 th	9 th	5 th	7 th	6 th	10 th	5 th	9 th
2015-16	9 th	8 th	12 th	5 th	6 th	11 th	16 th	4 th
2014-15	1 st	1 st	2 nd	1 st	4 th	2 nd	8 th	3 rd
2013-14	8 th	5 th	16 th	4 th	2 nd	2 nd	15 th	16 th
2012-13	15 th	17 th	16 th	10 th	9 th	16 th	10 th	13 th
2011-12	1 st	5 th	2 nd	3 rd	2 nd	7 th	4 th	10 th
2010-11	8 th	10 th	7 th	1 st	10 th	1 st	12 th	18 th
2009-10	3 rd	5 th	7 th	3 rd	7 th	12 th	14 th	4 th





Premierships

GRADE	YEARS
Men's Club Championship	1976-77, 1988-89, 1999-00, 2002-03, 2005-06, 2011-12, 2014-15, 2017-18, 2022-23, 2023-24
Women's Club Championship	2023-24
1st Grade	1949-50, 1957-58, 1973-74, 1988-89, 2014-15
1st Grade L/O	1974-75, 2000-01, 2005-06
1st Grade T20	2009-10
2nd Grade	1904-05, 1989-90, 2020-21, 2022-23
2nd Grade Women	1982-83, 2020-21
3rd Grade	1902-03, 1920-21, 1958-59, 1969-70, 1974-75, 1987-88 (undefeated), 2004-05, 2010-11, 2014-15
3rd Grade Women	2023-24
4th Grade	1972-73, 2017-18, 2021-22, 2022-23, 2023-24
5th Grade	2010-11, 2017-18, 2023-24
Poidevin-Gray	1949-50, 1955-56, 1968-69, 1977-78, 1985-86
Green Shield	1941-42, 1942-43, 1944-45, 1952-53, 1953-54, 1959-60, 1991-92, 2023-24







THANK YOU TO ALL OUR MWDCC VOLUNTEERS!

Manly Warringah District Cricket Club has an amazing group of dedicated volunteers who give up countless hours to ensure the club runs smoothly. We would like to take this opportunity to thank each and every one of them for their commitment to our great club!

Andrew Fraser Joel Mason Ross Denny David Gainsford Andrew Jamieson Andrew Rochford Steve Beatty Phill Edwards Mikaela Turik Scott McLachlan Sam Hole

Team Managers/Scorers

David Gardiner
Will Gustafson
Helen Horley
Lizzie Lowry
Jono Seward
Simon Greenland
Matt Burke

Henry Lucius
Doug McGrath
Roopa Mehta
Asia Punter
Dom Hatfield
Phil Dalli
Paul Moss

rs/Scorers
Will Harding
Geoff Rogers
Louis Nel
Sandra Ford
Simon Martin
Brendan James

Noah Vumbaca Mark Bryant Toby Horstead Carolyn Whiteley Tom Roche Sam Croll

Ground Managers

Will Gustafson

Ray Bain

Coaches/Support Staff

Roy Vumbaca Ahillen Beadle Andrew Jamieson Doug McGrath Matt White Simon Molyneux Josh Coyte Jay Lenton
Cam Merchant
Mike O'Neill
Kevin Davies
Dom Wheeler
Will Gustafson
Oscar Lucius

Jackson Bird
David Gardiner
Aidan Baker
David Gainsford
Mechelle Hare
Ross Denny
Lachlan Kerr

Sam Mesite Simon Waddington Ross Trewartha Duncan Kerr Bill McLerie Lachlan Coyte Lachlan Trewartha

Player Welfare/Fitness

Simon Couch

Ryan Farrell Phil Leung

Kim Hopkinson

Media Team

Joel Mason Tom Carden Lachlan Kerr Renee Hough George Cumming Sam Webber Stephanie Hughes Will Gustafson Josh Seward Lachlan Kerr lan Bird
Ned Hole
Ollie Melville
Oscar Lucius
Ryan Bishop-Perrett

Adam Lucius
Taylor Beatty
Joel Foster
Michael Osbourne

MICHAEL OSDU





Charity Partners







The Burdekin Association

Happy Days Cambodian Charity

National Breast Cancer Foundation

Club Sponsors

MAJOR SPONSOR



GOLD SPONSOR

CACHET





CLUB SPONSORS








































Player Sponsors






































































































Community Cricket



This season, the Manly Warringah Waratahs were privileged to be part of a number of community initiatives to give back to the wider cricket community.

In conjunction with Western Suburbs, we were lucky enough to be involved in a trip to Orange for 1st Grade's Round 9 fixture. This was also to recognise our appreciation of the important role that country players play in the success of NSW Premier Cricket.

It was a thoroughly successful day, with the headline fixture at Wade Park preceded by a junior coaching clinic run by Central West Country Cricket. The game itself went right down to the wire, Wests ultimately victorious by 12 runs, but not without some serious lower-order fight from the Tahs in the chase. Thank you to Cricket NSW, Wests, Orange Cricket & Orange Council for supporting this event and for your contribution to such a successful day.

Quickly becoming a tradition on the Tahs cricket calendar, Sunday 18th February saw us once again host a National Breast Cancer Foundation Fundraiser at Manly Oval, as our Men's 1st Grade side took on Northern Districts in the Semi final of the Limited Overs Cup.

What a great day it was, and we extend our appreciation to everyone for attending. Special mentions to Women's Club Captains Emily Hatfield and Sallie Molyneux for their tireless efforts organising and facilitating the event, alongside Gina Gainsford, Janelle Fowle and Phill Edwards. Big thanks also to Guest speakers Melinda Gainsford-Taylor and Dr Karen Shaw for their insights into such an important cause, as well as Anthony Caruso for doing a terrific job as MC of the event.

On Wednesday 15th November, the Tahs were also privileged to be part of a Celebrity Charity Cricket Match with Western Suburbs to raise crucial awareness for brain cancer, in honour of young Archie Gray who tragically passed away in 2022. The goal of raising \$50,000 was quickly smashed as donations came flooding in to reach upwards of \$85,000 by the end of the event, highlighting Archie's legacy and the incredible impact he had on the people around him.

With both Manly and Wests' 1st Grade sides being joined by celebrities such as Brett Lee, Steve Menzies, Michael Hooper, Nedd Brockmann and Pat Richards, to name just a few, it was an amazing night under lights at Pratten Park. The highlight was undoubtedly Archie's younger brother, Charlie Gray, making a half-century and raising his bat to the skies.

Thank you to Western Suburbs District Cricket Club for involving us, particularly to President Mike Swann for his efforts coordinating the event alongside Archie's family. To the organisers, volunteers, those who donated or bought a bucket hat in Archie's memory, and everyone who attended, thank you for your support on what was a memorable evening. Rest easy Archie.







President's Report

Never in our 146-year existence has our Club won six (yes 6!) Premiership 'flags', which is why season 2023/24 will go down as our most successful season ever! To win 6 flags in one season is unprecedented, not only at Manly, but across the entirety of NSW Premier Cricket.

What an extraordinary achievement this was and one we should all be very, very proud of. To give you an idea of how impressive this is, the Club has now won a total of 57 titles, with over 10% of them being achieved this season alone!

Every one of our teams played finals cricket. In the Women, we were:
1st Grade semi finalists
2nd Grade semi finalists
Brewer Shield grand finalists
3rd Grade Premiers
And of course, Club Champions for the first time!

In the Men, we were:

1st Grade grand finalists, and semi finalists in the Limited Overs comp

2nd Grade semi finalists

3rd Grade grand finalists

PG's quarter finalists

4th Grade Premiers (for a record 3 years in a row, with skipper Adam Parkinson in all 3. He has now won an amazing 5 Premierships for Manly!)

5th Grade Premiers (Captain Simon Waddington's first Premier cricket Premiership in 36 years!)

Green Shield Premiers (for the first time since 1992)

And **Club Champions** for the 10th time, going back-to-back for the first time ever, beating 19 other clubs for this prestigious title.

It is also the first time the Men have won 4 flags in a season. How's that for a Club performance? Just incredible! Of course, this on field success is a legacy of everything we do off the field and it would not be possible without



the outstanding contributions of all our coaches, captains, scorers, managers, selectors and volunteer staff, all of whom played an integral role in our success this season.

The Women's coaching staff was brilliantly led by Duncan Kerr, who is still smiling after our inaugural Club Champs win, with terrific support from Matty White, Dom Wheeler, Mechelle Hare, Bill McLerie, Simon Molyneux, Will Gustafson, Mike O'Neill and Chairman of Selectors Ross Denny.

It really was a breakthrough season for our Women who all now have the experience of playing finals cricket. Let's continue this great momentum next season!

The Men were led by Club Coach Roy Vumbaca who has again been outstanding this season — his contribution has been such an important factor in our back-to-back Club Champs and successes of the past 2 seasons. As Roy said at the Presentation night, the players don't just hope to win anymore, they expect to win. That is not arrogant, it is just the hunger Roy has helped to instill in our playing group. To only lose one of our last 30 matches between the Christmas break and the finals series, is a record that will be very tough to beat.

Roy was ably supported by Jay Lenton, Jackson Bird, Sam Mesite, Dave Gardiner, Ahillen Beadle, Cameron Merchant, Ross Trewartha, plus PG's coach Aiden Baker and our successful Green Shield coach Kev Davies.





Thanks to our Club Chiro Simon Couch and Physio Ryan Farrell — who both play important roles in ensuring our players get on the field each week.

And last but not least, big thanks to the man who seems to spend 50 hours a week on Manly stuff, our Director of Cricket David Gainsford!

To the Club's Board – thank you for your respective contributions again this year, namely:

David Gainsford – Honorary Deputy President and Director of Cricket.

Steve Beatty – Honorary Secretary, one of the greatest administrators our Club has seen.

Scott McLachlan – Honorary Treasurer who does a brilliant job controlling our finances.

Joel Mason – Media & Commercial Manager, who also manages our Annual Presentation night.

Sam Hole – Events Manager & MC of all our events.

Ross Denny – Women's Cricket Manager.

Phill Edwards – Community Manager (and Clubman of the Year for 2023/24).

Andrew Jamieson – Leadership & Gear Manager. And what a brilliant leader he is. You may be retiring from playing Jamo, but we've got you locked in for at least the next 10 years on the Board mate! Congrats on a great playing career.

A huge thanks to all our loyal sponsors, in particular our major sponsor Mounties Group – this was the 28th year of our incredible partnership.

Thanks also to our Club patrons Mike Baird AO, Michael Regan MP and James Griffin MP.

Finally, a big thanks again to Dom Wheeler and Will Gustafson for pulling together this Annual Report. Will was a very deserving winner of this year's President's Award.

Enjoy the off season and see you all again for the 2024/25 season, in what will be our 147th year, only three seasons out from the big 150!

Andrew Fraser Honorary President 2023/24







Secretary's Report

To the wider cricket community involved with Manly Warringah District Cricket Club, the Board has the pleasure of submitting the 146th Annual Report, including the financial statements, covering the 2023/24 cricket season.

What an incredible year! 7 Grand Final appearances, 4 Premierships, the Women's AND Men's Club Championships. A truly historic performance by all the players, coaches, support staff and volunteers.

Winning 2 Club Championships is a reward to the collective, with special congratulations to all our on-field leaders. Andrew Jamieson, Simon Waddington, Sallie Molyneux and Saskia Horley were all awarded Captain of the Year in their respective grades by the Sydney Premier Cricket Association.

The coaching staff led by David Gainsford, Roy Vumbaca and Duncan Kerr have been outstanding. Roy and Duncan were both awarded SCA Coach of the year respectively, each acknowledging the award is for their entire coaching groups.

To all the volunteers, in every team, every grade, every match and every training – thank you very much. You are a crucial part of the Manly cricket family.

We thank our Patrons Michael Regan, James Griffin and Mike Baird for their support during the season.

Green Options are contracted by Council to prepare and maintain our grounds and their expertise and dedication is vital to our success.

The Club continues to invest in the future of cricket with major capital works projects at Seaforth Oval, Mike Pawley Oval and the planned Manly Warringah Cricket Academy indoor centre in Cromer.

MWDCC had 9 players in 2023/24 that represented NSW or a Big Bash franchise.



One hundred and sixty players donned the Waratah's Cap in 2023/24. 99 men and 61 women. Nine Men's players and sixteen Women's players qualified for their official MWDCC playing number, listed below. Below players are also to be congratulated for debuting in First grade.

It has been a pleasure to serve on our Board for another season.

Men's Player Numbers

1568 Bertie Foreman, 1569 Lachlan Ford, 1571 Lachlan Barnsley, 1572 Joshua Coyte, 1573 Kai Croft, 1574 Brodie McDowell, 1575 Julian Osbourne

Women's Player Numbers

115 Lara Graham, 116 Alana Horsfall, 117 Ebony Hoskin, 118 Georgia Adams, 119 Charlotte Allen, 120 Elizabeth Cambridge, 121 Lily Crabbe, 122 Anisha Dissanayake, 123 Gabby Dunnage, 124 Annabel Kyme, 125 Grace Pike, 126 Sophia Randall, 127 Erica Sharma, 128 Elissa Andrews, 129 Tait Camburn, 130 Samantha Bates, 131 Daisy Addison

First Grade Debutants

Bertie Foreman, Lachlan Coyte, Jordan Daly, Lachlan Ford. Michael Counsell

Isabella Zovi, Lara Graham, Alana Horsfall, Ebony Hoskin, Georgia Adams, Elizabeth Cambridge, Samantha Bates, Hannah Moss, Gabby Dunnage, Anisha Dissanayake, Sophie Lowry

Steve Beatty Honorary Secretary 2023/24



No matter what stage of life you are in, we are here to help.

Take our financial health check and see how we can help empower you to live your best possible life, through holistic financial planning.

proud supporters of winning on and off the pitch

1300 346 837 investblue.com.au

investblue it's possible.





International and First Class Representatives

	TEST PLAYERS		NSW	Name	Debut
			118	P C Charlton	21/12/1888
	Australia		161	F M Ridge	14/12/1895
1	S M J Woods	11 G Thomas	216	W R McIntyre	15/12/1905
2	P C Charlton	12 P M Toohey	217	F S Middleton	15/12/1905
3	R B Minnett	13 K J Wright	223	H Whiddon	06/12/1907
4	J M Gregory	14 G R Beard	233	J E Hodgkinson	12/12/1908
5	A Mailey	15 M G Bevan	243	R V Minnett	11/12/1909
6	K R Miller	16 G R Robertson	244	J A Randell	11/12/1909
7	R A Saggers	17 P Wilson	267	A Mailey	08/11/1912
8	J W Burke	18 S Clark	278	E A Bull	06/02/1914
9	G F Rorke	19 J Bird**	304	J M Gregory	19/11/1920
10	P I Philpott	20 S O'Keefe	326	R A Bubb	22/11/1924
			328	L W Gwynne	22/11/1924
	England		344	F S Cummins	26/12/1925
1	C W J Athey		438	R A Saggers	13/01/1940
2	P Jarvis		441	B A Cook	15/11/1940
3	D V Lawrence		442	V Trumper (Jnr)	15/12/1940
4	J E R Gallian**		464	T F Brooks	01/01/1947
			467	K R Miller	24/10/1947
	South Africa	West Indies	471	A K Walker	26/11/1948
1	M Morkel	1 A L Kallicharran	472	J W Burke	10/12/1948
			497	P I Philpott	01/01/1955
	New Zealand	Scotland	507	G F Rorke	22/11/1957
1	B Martin	1 S Horley**	508	G Thomas	22/11/1957
_		_ 0,	515	R S Taylor	29/01/1960
	T20 International		521	T H Lee	29/12/1962
1	S O'Keefe (Australia	3)	525	B A Rothwell	01/01/1964
2	M Morkel (South A		551	M B Pawley	08/11/1969
3	M Turik (Canada)		569	P M Toohey	25/10/1974
4	S Horley (Scotland)		571	G R Beard	14/11/1975
	o Horrey (ocoliana)		602	M D O'Neill	22/10/1982
	Test Umpires		612	P H Marks	17/02/1984
1	T F Brooks OAM – 2	24 Tests	626	G R Robertson	12/02/1988
_	1 1 510010 071111 2		631	S B J Whitfield	09/02/1989
	Interstate and Ove	rseas First Class Players	636	M G Bevan	16/11/1990
1	Kevin Wright (SA &	_	649	C A Glassock	02/11/1994
2	Adam Crosthwaite	,	667	M J Phelps	20/10/1998
3	Steve Herzberg (TA		670	S D Bradstreet	11/12/1998
4	Nathan Buck (Leice		678	J M Heath	17/12/1999
5	Jackson Bird (TAS)*	•	691	M A Cameron	23/01/2003
6	James Munting (SA		698	S N J O'Keefe	18/11/2005
7		t (Nth Districts, NZ)**	721	T Cruickshank	29/10/2010
8		ds/Bradford MCCU)**	726	N Bills	10/03/2011
9	Aaron Beard (Essex		737	J Lenton	06/11/2015
10	Mikaela Turik (Cana		743	M Edwards	08/02/2018
11	Tom Lammonby (So		745	J Edwards	16/10/2018
12	Mickey Edwards (Yo		746	O Davies	02/03/2023
13			765	R Hadley	14/03/2023
13 14	Kelly Castle (Essex C		213	S Horley	22/09/2019
15	Georgia Adams (Su:		267	S Mehta	19/01/2023
13	Saskia Horley (Midd	iior Interstate/Overseas	207 270	G Adams	19/01/2023
	- Note: Maniy Jun		2/0	J Addilis	19/12/2023





Champagne Cricketers

Score	Name	Grade	Round	Opponent
104*	Oliver Davies	1st Grade T20	Round 2	Mosman
120*	Kai Croft	5th Grade	Round 1	Sutherland
125*	Joel Foster	1st Grade	Round 2	North Sydney
134*	Brodie McDowell	5th Grade	Round 2	North Sydney
107*	Jack Melchiore	5th Grade	Round 3	UNSW
140*	Jack Melchiore	5th Grade	Round 4	Gordon
118	Lachlan Coyte	2nd Grade	Round 5	Hawkesbury
108	Joel Foster	1st Grade	Round 7	Fairfield-Liverpool
115	Reuben Kapoor	5th Grade	Round 10	Campbelltown-Camden
108	Lauren Kua	W 1st Grade	Round 10	Northern District
109*	Georgia Adams	W 1st Grade	Round 10	Northern District
107*	Elizabeth Cambridge	Brewer Shield	Round 10	Gordon
107*	Jack Melchiore	5th Grade	Round 12	Randwick-Petersham
114	Joel Davies	1st Grade	Round 16	Penrith
211*	Jay Lenton	1st Grade	Quarter Final	Gordon
122	Oliver Davies	1st Grade	Quarter Final	Gordon
100*	Isaiah Vumbaca	2nd Grade	Quarter Final	St George
105	Sam Hole	3rd Grade	Quarter Final	Parramatta
131	Reuben Kapoor	5th Grade	Quarter Final	Sydney University
108	Oliver Davies	1st Grade	Semi Final	Northern District
165*	Jack Edwards	1st Grade	Semi Final	Northern District
127	Myles Kapoor	5th Grade	Grand Final	Parramatta

BOWLING

DOVVEIIVO				
Figures	Name	Grade	Round	Opponent
5 for 26	Sam Tomlinson	3rd Grade	Round 1	Sutherland
6 for 58	Lachlan Trewartha	3rd Grade	Round 4	Gordon
5 for 39	Isaiah Vumbaca	2nd Grade	Round 5	Hawkesbury
6 for 25	Josh Lawson	3rd Grade	Round 5	Hawkesbury
5 for 30	James Waddington	4th Grade	Round 5	Hawkesbury
5 for 14	Kai Croft	5th Grade	Round 5	Hawkesbury
7 for 42	Julian Osbourne	5th Grade	Round 7	Fairfield-Liverpool
5 for 31	Will Skinner	4th Grade	Round 8	Sydney
5 for 33	Josh Seward	1st Grade	Round 10	Campbelltown-Camden
6 for 26	Raj Ganeshraj	5th Grade	Round 10	Campbelltown-Camden
6 for 22	Michael Counsell	2nd Grade	Round 11	Bankstown
5 for 54	Josh Coyte	3rd Grade	Round 12	Randwick-Petersham
6 for 42	Will Skinner	4th Grade	Round 12	Randwick-Petersham
5 for 109	Bertie Foreman	1st Grade	Round 13	Sydney University
5 for 48	Isaiah Vumbaca	2nd Grade	Round 13	Sydney University
7 for 26	Matthew Sunshine	2nd Grade	Round 14	Parramatta
7 for 38	Bertie Foreman	1st Grade	Round 16	Penrith, 1 st innings
6 for 61	Bertie Foreman	1st Grade	Round 16	Penrith, 2 nd innings
6 for 10	Andrew Jamieson	2nd Grade	Round 16	Penrith, 1 st innings
5 for 16	Andrew Jamieson	2nd Grade	Round 16	Penrith, 2 nd innings
5 for 22	Jayden Kennedy	4th Grade	Round 16	Penrith
5 for 39	Andrew Jamieson	2nd Grade	Semi Final	Western Suburbs
5 for 10	Kai Croft	5th Grade	Semi Final	Gordon





Figures	Name	Grade	Round	Opponent
5 for 16	Julian Osbourne	Green Shield	Round 7	North Sydney
5 for 26	Bill Martin	Green Shield	Grand Final	Parramatta
5 for 49	Roop Dhillon	Poidevin Gray	Round 4	North Sydney
5 for 27	Josh Seward	Poidevin Gray	Round 5	Eastern Suburbs
5 for 6	Elizabeth Cambridge	Brewer Shield	Round 4	North Sydney
5 for 37	Ebony Hoskin	W 1st Grade	Round 10	Northern District
5 for 36	Ebony Hoskin	W 1st Grade	Round 14	Penrith
5 for 11	Erica Sharma	W 2nd Grade	Round 15	Sydney

FIELDING

Figures	Name	Grade	Round	Opponent	
5 catches	Oscar Lucius	4th Grade	Round 5	Hawkesbury	
5 catches	Sam Webber	3rd Grade	Round 12	Randwick-Petersham	
5 catches	Oscar Lucius	4th Grade	Round 14	Parramatta	

2023/24 Major Award Winners

1st Grade:	Batting Award: Oliver Davies – 552 runs @ 78.86
(Min 300 runs and 20 wkts)	Bowling Award: Bertie Foreman – 50 wickets @ 18.66

1st Grade Women:Batting Award: Lauren Kua – 631 runs @ 45.07

(Min 200 runs and 10 wkts)
Bowling Award: Ebony Hoskin – 28 wickets @ 11.46

2nd Grade: Batting Award: Ben Bryant – 711 runs @ 47.40

(Min 300 runs and 20 wkts) Bowling Award: Andrew Jamieson – 44 wickets @ 11.66

2nd Grade Women: Batting Award: Elizabeth Cambridge – 495 runs @ 41.25

(Min 200 runs and 10 wkts) Bowling Award: Lara Hughes – 27 wickets @ 8.48

3rd Grade: Batting Award: Sam Hole – 417 runs @ 27.80 (Min 300 runs and 20 wkts) Bowling Award: Josh Lawson – 33 wickets @ 15.27

3rd Grade Women: Batting Award: Mia Waddington – 208 runs @ 34.67 (Min 200 runs and 10 wkts) Bowling Award: Jasmin Wilson – 29 wickets @ 8.59

4th Grade:Batting Award: Brodie McDowell – 397 runs @ 39.70(Min 300 runs and 20 wkts)Bowling Award: Will Skinner – 43 wickets @ 12.53

5th Grade:Batting Award: Jack Melchiore – 471 runs @ 94.20

(Min 300 runs and 20 wkts)
Bowling Award: Julian Osbourne – 39 wickets @ 7.77

Poidevin-Gray:Batting Award: Evan Dunnachie – 177 runs @ 44.25

(Min 125 runs and 8 wkts)
Bowling Award: Josh Seward – 13 wickets @ 15.92

Green Shield:Batting Award: Myles Kapoor – 355 runs @ 71.00

(Min 125 runs and 8 wkts)
Bowling Award: Julian Osbourne – 22 wickets @ 11.27

Brewer Shield: Batting Award: Annabelle Croll – 239 runs @ 29.88 (Min 200 runs and 10 wkts) Bowling Award: Kaya Punter – 26 wickets @ 11.96







Male Players' Player: Bertie Foreman

Female Players' Player: Elizabeth Cambridge

Bob Lind Junior Player of the Year: Bertie Foreman

Junior Female Player of the Year: Elizabeth Cambridge

Michael 'Juice' Shepheard

Senior Male Player of the Year: Andrew Jamieson

Senior Female Player of the Year: Lauren Kua

Langdon Gould Scholarship: Julian Osbourne

President's Award: Will Gustafson

Gary Flowers Most Improved Male: Ned Hole

Most Improved Female: Erica Sharma

George Lowe Medal: Matthew Sunshine

Keith Marks Memorial Trophy: Phill Edwards

(Clubman of the Year)







Player Milestones and Records

1	c	t	G	r	a	d	۵
4	Э	L	U	ь,	а	u	ᆫ

Jay Lenton	6,000 runs	Ryan Hadley	200 wickets
Ryan Farrell	3,000 runs		
Joel Foster	2,000 runs	Bertie Foreman	50 wickets
Jack Edwards	2,000 runs	Joel Davies	50 wickets
Ollie Davies	2,000 runs		
Joel Davies	1,000 runs	Jay Lenton	300 dismissals
Matt Brewster	1,000 runs		

All Grades

Cameron Merchant	8,000 runs	Adam Parkinson	250 wickets
Ahillen Beadle	6,000 runs	Michael Counsell	200 wickets
Jay Lenton	6,000 runs	Ryan Hadley	200 wickets
		Andrew Jamieson	200 wickets
Sam Hole	4,000 runs	Tom Kaye	200 wickets
		Andrew Rochford	200 wickets
Matt Brewster	3,000 runs		
Joel Davies	3,000 runs	Isaiah Vumbaca	150 wickets
Ollie Davies	3,000 runs	Josh Seward	150 wickets
Isaiah Vumbaca	3,000 runs		
		Lachlan Trewartha	100 wickets
Ben Bryant	2,000 runs	Joel Davies	100 wickets
Lachlan Charles	2,000 runs	Roop Dhillon	100 wickets
Joel Foster	2,000 runs		
Brynn Mendel	2,000 runs	Fraser Noack	50 wickets
		George Cumming	50 wickets
Josh Cooper	1,000 runs	Lara Hughes	50 wickets
Lachlan Coyte	1,000 runs	Josh Lawson	50 wickets
Reiley Dunlop	1,000 runs	Chelsea McLerie	50 wickets
Jake Hutchings	1,000 runs	Matt Sunshine	50 wickets
Saskia Horley	1,000 runs	Will Skinner	50 wickets
Andrew Jamieson	1,000 runs	Sam Webber	350 dismissals
Shivani Mehta	1,000 runs	Jay Lenton	300 dismissals
Oliver Melville	1,000 runs	Reiley Dunlop	100 dismissals
Keelan Mendel	1,000 runs	Oscar Lucius	100 dismissals
Ellis Raymond	1,000 runs		
Jack Melchiore	1,000 runs	Simon Waddington	100 catches
		Cameron Merchant	100 catches
		Isaiah Vumbaca	50 catches
		Zach Trewartha	50 catches

1st grade 10th wicket partnership record: 106 – Tom Kaye (61*) & Josh Seward (58) 5th grade 6th wicket partnership record: 132 – Myles Kapoor (127) & Kai Croft (49)





Leading Batting Averages 2023/24

Men	Name	Matches	Inn	N/O	100s	50 s	HS	Runs	Avg
1	Oliver Davies	8	8	1	3	3	122	552	78.86
2	Joel Foster	16	18	3	2	3	125*	721	48.07
3	Ben Bryant	17	18	3	0	8	92	711	47.40
4	Jack Melchiore	17	18	4	3	1	140*	594	42.43
5	Jay Lenton	18	17	1	1	3	211*	678	42.38
6	Jordan Daly	17	16	4	0	5	90	505	42.08
7	Reuben Kapoor	11	10	1	2	0	131	369	41.00
8	Brodie McDowell	18	18	3	1	4	134*	604	40.27
9	Joel Davies	14	14	2	1	2	114	463	38.58
10	Ryan Farrell	13	12	3	0	2	58*	330	36.67
Women	Name	Matches	Inn	N/O	100s	50 s	HS	Runs	Avg
Women 1	Name Saskia Horley	Matches 11	Inn 10	N/O 3	100 s	50 s	HS 99*	Runs 400	Avg 57.14
				-					_
1	Saskia Horley	11	10	3	0	4	99*	400	57.14
1 2	Saskia Horley Elizabeth Cambridge	11 24	10 23	3	0 1	4 5	99* 107*	400 818	57.14 51.13
1 2 3	Saskia Horley Elizabeth Cambridge Lauren Kua	11 24 17	10 23 16	3 7 2	0 1 1	4 5 5	99* 107* 108	400 818 631	57.14 51.13 45.07
1 2 3 4	Saskia Horley Elizabeth Cambridge Lauren Kua Shivani Mehta	11 24 17 12	10 23 16 11	3 7 2 2	0 1 1 0	4 5 5 4	99* 107* 108 88	400 818 631 388	57.14 51.13 45.07 43.11
1 2 3 4 5	Saskia Horley Elizabeth Cambridge Lauren Kua Shivani Mehta Mia Waddington	11 24 17 12 9	10 23 16 11 9	3 7 2 2 2	0 1 1 0	4 5 5 4 1	99* 107* 108 88 52*	400 818 631 388 233	57.14 51.13 45.07 43.11 33.29
1 2 3 4 5 6	Saskia Horley Elizabeth Cambridge Lauren Kua Shivani Mehta Mia Waddington Gabby Dunnage	11 24 17 12 9	10 23 16 11 9	3 7 2 2 2 4	0 1 1 0 0	4 5 5 4 1	99* 107* 108 88 52* 60*	400 818 631 388 233 260	57.14 51.13 45.07 43.11 33.29 32.50
1 2 3 4 5 6 7	Saskia Horley Elizabeth Cambridge Lauren Kua Shivani Mehta Mia Waddington Gabby Dunnage Annabelle Croll	11 24 17 12 9 12	10 23 16 11 9 12	3 7 2 2 2 2 4 4	0 1 1 0 0 0	4 5 5 4 1 1 2	99* 107* 108 88 52* 60* 86*	400 818 631 388 233 260 244	57.14 51.13 45.07 43.11 33.29 32.50 27.11

Leading Bowling Averages 2023/24

Men	Name	Matches	Overs	Mdns	Runs	Wkts	Avg	5 WI	ВВ
1	Julian Osbourne	15	179.2	52	377	44	8.57	1	7 for 42
2	Andrew Jamieson	17	203.0	51	513	44	11.66	3	6 for 10
3	Will Skinner	15	200.1	31	560	44	12.73	2	6 for 42
4	Fraser Noack	19	159.2	30	428	32	13.38	0	4 for 7
5	Kai Croft	18	123.5	21	384	26	14.77	2	5 for 10
6	Josh Lawson	19	221.2	57	614	38	16.16	1	6 for 25
7	Isaiah Vumbaca	19	145.2	26	506	31	16.32	2	5 for 39
8	George Cumming	17	189.3	33	515	31	16.61	0	4 for 37
9	Chris Halloran	13	122.0	33	334	20	16.70	0	4 for 15
10	Ryan Hadley	13	139.2	26	406	23	17.65	0	4 for 25
Women	Name	Matches	Overs	Mdns	Runs	Wkts	Avg	5 WI	ВВ
Women 1	Name Lara Hughes	Matches 19	Overs 107.3	Mdns 25	Runs 265	Wkts 31	Avg 8.55	5 WI	BB 4 for 3
1	Lara Hughes	19	107.3	25	265	31	8.55	0	4 for 3
1 2	Lara Hughes Jasmin Wilson	19 18	107.3 74.4	25 13	265 249	31 29	8.55 8.59	0	4 for 3 4 for 16
1 2 3	Lara Hughes Jasmin Wilson Sallie Molyneux	19 18 16	107.3 74.4 84.0	25 13 22	265 249 194	31 29 21	8.55 8.59 9.24	0 0	4 for 3 4 for 16 3 for 7
1 2 3 4	Lara Hughes Jasmin Wilson Sallie Molyneux Erica Sharma	19 18 16 20	107.3 74.4 84.0 92.2	25 13 22 10	265 249 194 264	31 29 21 26	8.55 8.59 9.24 10.15	0 0 0 1	4 for 3 4 for 16 3 for 7 5 for 11
1 2 3 4 5	Lara Hughes Jasmin Wilson Sallie Molyneux Erica Sharma Sienna James	19 18 16 20 16	107.3 74.4 84.0 92.2 56.5	25 13 22 10 3	265 249 194 264 184	31 29 21 26 18	8.55 8.59 9.24 10.15 10.22	0 0 0 1	4 for 3 4 for 16 3 for 7 5 for 11 3 for 13
1 2 3 4 5	Lara Hughes Jasmin Wilson Sallie Molyneux Erica Sharma Sienna James Ebony Hoskin	19 18 16 20 16 13	107.3 74.4 84.0 92.2 56.5 94.1	25 13 22 10 3 11	265 249 194 264 184 321	31 29 21 26 18 28	8.55 8.59 9.24 10.15 10.22 11.46	0 0 0 1 0 2	4 for 3 4 for 16 3 for 7 5 for 11 3 for 13 5 for 36
1 2 3 4 5 6	Lara Hughes Jasmin Wilson Sallie Molyneux Erica Sharma Sienna James Ebony Hoskin Charlotte Croll	19 18 16 20 16 13	107.3 74.4 84.0 92.2 56.5 94.1 48.1	25 13 22 10 3 11 7	265 249 194 264 184 321 161	31 29 21 26 18 28 14	8.55 8.59 9.24 10.15 10.22 11.46 11.50	0 0 0 1 0 2	4 for 3 4 for 16 3 for 7 5 for 11 3 for 13 5 for 36 4 for 29

Please Note: Above stats include T20 stats but do not include PG's or Green Shield stats.





Club Coaches Report

It has been widely acknowledged by many people within our Club, and many people from outside it, that the MWDCC Men's playing group achieved a tremendous level of success again this season. The reason for that assessment is no doubt based on where each of our teams, and the Club itself, placed in their various competitions. Club Champions for consecutive years, 4th Grade, 5th Grade and Green Shield Premiers, 1st and 3rd Grade runners up, 2nd Grade Semi-finalists and PGs Quarter finalists. Certainly, a lot to celebrate and be proud of as a Club. Within this annual report, many of the remarkable player and team performances contributing to these standings are clearly detailed and documented.

From a coaching perspective, and in no way devaluing these remarkable team and club achievements, they were not the true measure of our success this season. Rather, they were a product of where our real success was. Our real success was the development and growth in the playing group's approach to training, resilience in difficult times to 'find a way', responding positively to individual challenges set, and above all, upholding and driving our team and club standards and expectations, week after week. These qualities have been a feature of our playing group for several years now, however, it was evident particularly in the second half of this season that they went to a higher level again.

There was a clear shift in mindset around success. There was a strong expectation that we should be winning every game, regardless of the grade, the situation, or the players unavailable. Importantly though, this expectation was borne out of belief, not arrogance. Belief resulting from players knowing they have worked hard at training, often independently, having challenged themselves so they are confident to perform. Belief knowing when they take the field, they are one group of eleven, who will together 'find a way' to get the job done.

There are three significant groups within our Club who provide the foundation for where we are as a playing group and why this success exists. The first are our team and club captains who have again been phenomenal this season. It takes strong leaders for the Club to be in this position, and Jay Lenton, Andrew Jamieson, Sam Hole, Adam Parkinson and Simon

Waddington are all remarkable leaders. They set very high standards but are realistic and understanding of their players, and



best of all, make cricket fun and enjoyable. Our teams have achieved because of the benchmarks they set every over of a match, every week. Our Club Captains, Zach Trewartha and Isaiah Vumbaca, have modelled, reinforced and encouraged what the expectations are of a Manly cricketer, on and off the field, individually and as a community.

Secondly, the coaching, training and support staff consisting of Aidan Baker, Ahillen Beadle, Jackson Bird, Simon Couch, Andrew Dawes, Ryan Farrell, David Gainsford, David Gardiner, Will Gustafson, Will Harding, Jay Lenton, Doug McGrath, Chris Melville, Cameron Merchant, Sam Mesite, Mike O'Neill, Bobby Rollins, Ross Trewartha and Noah Vumbaca, You have high expectations of our players and work them hard, but are always supportive, understanding and caring. The character they show on the field reflects your involvement with them at training. You are a wonderful group of people to work with and so important to the success of this Club. Whatever is asked of you, is never any trouble. In particular, thank you to Jay Lenton for your insightful input on how we need to approach training, preparation and match days. And as always thank you David Gainsford for being the cornerstone of every bit of this success.

Thirdly, to all **members of the Board**, thank you for the tireless work you do to support what happens on the field. It is so integral and greatly appreciated. You perform your roles so skilfully and efficiently which allows coaching staff and players to focus solely on what they need to do.

A further indicator of the real success of our Club was the player end of season survey feedback. Across the group, there was a clear determination to want to improve further. Whilst recognising that this year's achievements were good, players still identified a lot more they want to achieve and most encouragingly, a desire to work even harder and smarter to attain this.





It is an absolute privilege and joy to coach at this prestigious Premier Cricket Club. Being a part of a successful Club is pleasing, but the real enjoyment comes from spending time with so many impressive people across our staff and players. No better group of talented, loyal and club minded people could you find.

I look forward to working with you all next year where we will find a way to be even better again.

Roy Vumbaca Head Coach 2023/24







1st Grade Report

Competition	Ladder	Team	Р	W2	W1	D	L1	L2	Wkts Lost	Runs For	Wkts Taken	Runs Agst	Points
Belvidere	2 nd	Manly-Warringah	15	1	10	1	3	0	123	3992	156	3435	73
T20	5 th	Manly-Warringah	4	0	1	0	3	0	27	557	21	562	3

Another year of falling agonisingly close to a Belvidere Cup. We all know what transpired in the final, I can't fault any of our guys for the continued fight we had not only during the final few days of our season, but for the whole year. After much reflection I won't let that determine our year and I won't apologise for another extremely successful season. The resilience on and off the field of not just the First Grade group but the whole Club, with all the hurdles thrown our way in 2023/24, shows how special playing cricket for the Manly Warringah District Cricket Club really is.

Making Semi finals in all 5 grades (all hosting AGAIN), 4 Grand Finals, taking home a 4th Grade Premiership (back to back to back), a 5th Grade Premiership, and Green Shield Premiership, all while winning a Club Championship. I am not sure you will come across a more successful season anywhere in any sport, and that includes me saying this last season!

Remiss of me not to mention the incredible success of the Women's Program. Finals in all Grades, a 3rd Grade Premiership and a Club Champs. Incredible, simply incredible. Huge congratulations to Adam Parkinson, Jayden Kennedy and Simon Waddington for their Premierships and Sam Hole and Andrew Jamieson for their respective achievements all year.

A big congratulations to St George for winning the Belvidere Cup this season. They were the benchmark team all year long.

We are blessed with the talent that we have playing for Manly. I want to thank each one of our representative players for the priceless interaction they have with the Club, the time they give to all shows exactly what sort of people they are. I personally want to thank them for their assistance and backing of me this year as captain, it certainly is appreciated and an incredible experience to play alongside and captain you all.

We take for granted the amount of effort that goes on behind the scenes to make Premier Cricket seasons run smoothly, even more so at our great Club as we have one of if not the best groups of volunteers in the country. I personally would like to thank:

The Board and President Andrew Fraser for all their continued support and desire for continuous improvement at the Club. Geoff Rogers for his tireless efforts on the scorebook again this season. The 30+ media gurus we have running the best social media for an amateur sporting team in the country. The incredible coaching staff led this year by Roy Vumbaca, Jackson Bird, Cameron Merchant, Ahillen Beadle, David Gardiner, Will Gustafson, Doug McGrath, David Gainsford, Matt White & Sam Mesite, we thank you all. The other captains, again a year of behind the scenes chaos, but we love it. David Gainsford for stepping in taking on Chairman of Selectors in one of the worst years for selections, thank you for your calmness, clarity and commitment to the captains and the players while maintaining the rest of your duties at the Club.

We always want to pick on performance and have players pushing for higher opportunities and that was very evident again this season. Manly was represented heavily in higher honours this season. Jackson Bird (NSW, Sydney Sixers); Jack Edwards (NSW, Sydney Sixers, Steve Waugh Medalist); Ollie Davies (NSW, Sydney Thunder); Ryan Hadley (NSW, Sydney Sixers); Joel Davies (NSW, Sydney Sixers).

First Grade used 22 players this season with some very special and memorable debuts to note. Lachlan Barnsley made his Club debut in a T20 this season. Lachlan Ford made the move from Wests and debuted. Lachlan Coyte, in one of the cooler debuts in Premier Cricket, made his First Grade debut in his hometown of Orange, surrounded by family and friends. It truly was a highlight of the year. Then we get to the two older debutants I have ever had the privilege of handing caps to. Jordan Daly made his debut against Sydney Uni, starring with 90, while Michael Counsell debuted against Parramatta at Manly Oval, bowling thunderbolts. Bertie Foreman our little Bert also debuted, will talk more about him below. The most pleasing thing about the number of debutants is the





way they all conducted themselves and proved to not only the Club but themselves that they are First Grade cricketers, and good ones at that.

Ahillen Beadle. I am unsure if this bloke ages, I think he is mid 40's now but no one knows. Playing specifically red ball cricket for us now has proven a treat for both AB and our team. The rock at the top and an invaluable voice of reason for me and the group. One more AB?

Joel Foster. I have a feeling this time next year I might just be writing this bloke's name in the list of representative honours above. Would have been in the SCA team of the year albeit for a little indiscretion late in the season. 816 runs @ 39, a serious year from Foz. Two blistering 100's and a mindset ready to take on anyone. A great year for Joel and will be a clinching factor in getting us close to the top again next season.

Ollie Davies. Every year I seem to say how high is this guy's ceiling? It got higher again this year. I've mentioned it before, but Ollie's desire to play cricket for Manly is infectious. Breaking into the NSW team in both formats this year has made him into a player who unfortunately I don't think we'll see much more of at club land. Finishing the season with 5 hundreds in his final 5 games is just unheard of. He single-handedly gave us a shot of winning the final outright with his incredible century. Scores of 104*, 122, 105* and 108 for Manly to go with his 129, 116 and 122 for NSW makes for some ridiculous numbers this year.

Jack Edwards. The Steve Waugh Medalist! If that doesn't set the tone for the season JED, I don't know what will. Now not just a genuine all-rounder, but one of if not the best young all-rounder in the country. While we didn't see as much of Jed this season, like Ollie his passion and love for Manly when playing is incredibly compelling. Being so young yet being a role model for so many is something Jed has achieved quickly. His 165* in the Semi final was an absolute highlight and a true testament to where he is at with his cricket. While we may not see him or Ollie frequently for a while at club land, it's a little touching knowing this Club has played a huge role in two of NSW if not Australia's future long term cricketers.

Joel Davies. JD, he finally did it, scored his 1st First Grade 100 for the Club and a what a belter it was against Penrith. Now that monkey is off his back, Premier Cricket is his oyster. A taste for higher honours last season in squads for both Shield and One Day fixtures. Joel's starting to understand what is required

to make it at the next level. His work ethic to improve and get better shone through for me this season, no longer did he rely solely on talent, he managed to filter this into getting better in his training. A personal highlight for me was presenting him with his Sydney Sixers cap. Breakout year next year. I think he may just take a medal another one of our players did this year.

Ned Hole. Neddy, the most improved player in the Club and rightfully recognised at our presentation night. I challenged the group of 2's boys that won the comp two years ago to step up and score bulk runs and cement a spot in 1's, and that is exactly what Ned has done. Ned has nailed the number 6/7 role for us this season, averaging close to 30 and playing some crucial knocks in winning cricket matches for us this year. Ned got a taste of a full season in 1's and some invaluable finals experience which I think will only make him hungrier to go again next year. One of the most hit bat pads I've seen!

Bertie Foreman. Albert Prince Foreman! O'Reilly Medalist in his debut season in Premier Cricket at just 19. I'd like to personally thank Joel Davies, for looking past Albert being a Pom and having a beer with him when they played each other in the U19's. What a pickup for the Club. From day 1 Bert bought in. How the Coyte's and Skinner survived a season living with him I do not know, so I thank that household, 50 wickets @ 18 with the ball and surprisingly 341 @ 23 with the bat. I say surprisingly as his first handful of innings we thought he had never held a bat before. His passion, pommy cockiness and annoying trait of calling it 'Manly Beach' made Bert a staple of the Club, not many have had as big an effect in their time at Manly as he did this season. Whether we get him back next year or not, we wish him every bit of success with his career and will be following him closely.

Ryan Hadley. Big Ray missed a chunk of the first half of the season with injury, however came back firing. Bowling faster than years previous he proved again too good for Premier Cricket. Rewarded with a replacement contract for the Sixers just added to his bow in the white ball skillset. The leader of our attack was rewarded with another Shield game towards the back end of the season. If he stays fit and on the park during this preseason, Hads is set for a replica of the season he had in 2022/23 — bulk wickets, bowling fast and more representative honours. The way he wears his heart on his sleeve and gives everything for this Club is a big reason why we are always thereabouts come April.





Tom Kaye. TK, Mr Reliable. Knew his role, played his role, executed his role all year. While not taking bulk wickets every game, he played the perfect role bowling in partnerships with someone at the other end. I can't fault the way TK conducted himself this season and his ability to do what was required when required. One of the all-time innings played in Orange this year to almost win the impossible. Thanks for the season TK.

Josh Seward. Joshy, a full season in First Grade and a full season of continuous learning. I backed Joshy from day dot, and he certainly showed at times this year why he is a very very good First Grade bowler. A highlight was his 5fa against Campbelltown leading into Christmas, he defended a smallish total with aplomb. Like TK his innings in Orange, putting on a record 10th wicket partnership should be more recognised than it has been, simply incredible.

Ryan Farrell. Again my quiet eyes and ears next to me at 1st slip. While not playing as many games this year due to his up and coming career of keeping our own on the park at CNSW, Faz was as steady as ever when he played. One of the harder decisions leaving him out of the finals series, but to no one's surprise the professionalism and way he handled it was top notch.

Matt Brewster. Brewman, like Faz, was incredibly tough to leave him out of our finals run. He played First Grade the whole season up until finals. Again, he handled it in the highest order. Matthew Brewster is a First Grade cricketer and will be one for many years to come. His openness to move up and down the order was a real credit to him this year. Many have kicked up a stink in the past about where they bat, but Brew was just happy to be contributing where he could. He will cement himself next year and continue to bloom.

Jackson Bird. While Birdy only played the 1 fixture this season, his input at training and around our playing group was second to none. Very blessed as a Club to have a Test Cricketer there most weekends to talk to and offer help.

Jay Lenton. Scored 211* in the Quarter Final.

Some special mentions. Lachy Coyte grabbed his opportunity in First Grade and didn't look back, two very good 50's in 3 games before injury struck. I am looking forward to having Coytey in 1's on a more regular basis in the seasons to come. Jordy Daly, one of the more memorable debuts, 90 against Sydney Uni. Jacob O'Sullivan played the bits and pieces role at times for us this season, which is never easy, I thank Sul for his openness and communication for where he was at during the year. Lachlan Barnsley, Lachlan Ford, Brynmor Mendel, Michael Counsell and Isaiah Vumbaca all played First Grade as well this year.

David Gardiner and Henry Lucius. Geez lads, where would we be without you two. Every weekend, plus Tuesdays and Thursdays for Loz. The dedication and love you put into the Club and into First grade is unprecedented. We can't thank you enough for the care and time you give us all. It may not get the recognition it should each week, but I can guarantee you that I and the boys appreciate you both very much. We don't just play for the 10 others on the field every week, we play for you guys as well. Thank you!

Roy Vumbaca. Roy, basically a copy and paste of what I said last season. What an unbelievable season for you. Club Championship, 3 Premierships, 4 Grand Finals, 5 home Semi Finals plus a PG's Quarter Final. Top it all off with the thoroughly deserved SCA Coach of the Year. Your emergence as one of the best coaches in Premier Cricket is well and truly evident now. I can't wait to join you next year and go even bigger.

Thank you to all those who support, follow and encourage everyone in this Club. It is what makes it so special. Let's not be content with this season — bigger and better next year! Up the Tahs.

Jay Lenton 1st Grade Captain 2023/24





1st Grade Batting Statistics

Position	Name	Matches	Inn	N/O	100s	50 s	HS	Runs	Avg	Ct/St
1	Joel Foster	22	24	3	2	3	125*	816	38.86	6
2	Jay Lenton	24	23	1	1	3	211*	749	34.05	37/7
3	Oliver Davies	12	12	2	4	3	122	703	70.30	2
4	Joel Davies	20	20	2	1	3	114	587	32.61	3
5	Edmund Hole	22	21	3	0	3	72	495	27.50	9
6	Matt Brewster	22	23	3	0	2	53	418	20.90	6
7	Ahillen Beadle	15	19	2	0	4	76	408	24.00	10
8	Bertie Foreman	20	20	3	0	3	68*	393	23.12	13
9	Ryan Farrell	13	12	3	0	2	58*	284	31.56	6
10	Jack Edwards	7	8	1	1	0	165*	264	37.71	1
11	Lachlan Coyte	4	4	0	0	2	81	181	45.25	4
12	Jordan Daly	4	4	0	0	1	90	142	35.50	1
13	Thomas Kaye	20	17	10	0	1	61*	137	19.57	5
14	Josh Seward	24	11	5	0	1	58	115	19.17	4
15	Jacob O'Sullivan	13	9	2	0	1	50*	109	15.57	5
16	Brynmor Mendel	4	3	0	0	0	29	55	18.33	2
17	Ryan Hadley	14	10	5	0	0	19*	48	9.60	6
18	Lachlan Barnsley	1	1	0	0	0	10	10	10.00	0
19	Isaiah Vumbaca	1	1	0	0	0	2	2	2.00	0
20	Lachlan Ford	9	2	2	0	0	2	2	N/A	1
21	Michael Counsell	3	2	0	0	0	1	1	0.50	0

Please Note: Above stats include 1st Grade T20 stats.







1st Grade Bowling Statistics

Position	Name	Matches	Overs	Mdns	Runs	Wkts	Avg	5 wkts	BB
1	Bertie Foreman	20	333.5	71	997	52	19.17	3	7 for 38
2	Josh Seward	24	185	26	717	29	24.72	1	5 for 33
3	Ryan Hadley	14	159.3	28	485	28	17.32	0	4 for 25
4	Thomas Kaye	20	220	52	731	27	27.07	0	3 for 36
5	Joel Davies	20	123.2	14	498	17	29.29	0	3 for 31
6	Jacob O'Sullivan	13	41	3	221	10	22.10	0	3 for 30
7	Oliver Davies	12	20	0	123	5	24.60	0	3 for 18
8	Jack Edwards	7	44	6	168	5	33.60	0	2 for 13
9	Ahillen Beadle	15	29	5	97	4	24.25	0	3 for 39
10	Lachlan Ford	9	41.3	1	242	4	60.50	0	3 for 46
11	Joel Foster	22	60	3	282	4	70.50	0	1 for 14
12	Michael Counsell	3	18	1	80	3	26.67	0	1 for 14

Please Note: Above stats include 1st Grade T20 stats.







1st Grade Career of Current Players

Player	1	NO	100 s	50s	HS	Runs	Avg	Ct/St	0	M	R	W	Avg	5WI	ВВ
Lachlan Barnsley	1	0	0	0	10	10	10.00	0	0	0	0	0	0	0	N/A
Ahillen Beadle	205	32	9	29	157	5820	33.64	70	1077.3	162	4119	179	23.01	3	5/11
Jackson Bird	22	11	0	0	15	87	7.91	4	381.1	58	1447	66	21.92	3	6/19
Matthew Brewster	54	5	1	4	103	1017	20.76	25	0	0	0	0	0	0	N/A
Benjamin Bryant	42	6	0	7	85	944	26.22	10	0	0	0	0	0	0	N/A
Michael Counsell	2	0	0	0	1	1	0.50	0	18	1	80	3	26.67	0	1/14
Lachlan Coyte	4	0	0	2	81	181	45.25	4	0	0	0	0	0	0	N/A
Jordan Daly	4	0	0	1	90	142	35.50	1	0	0	0	0	0	0	N/A
Joel Davies	55	7	1	10	114	1528	31.83	19	291.1	40	1167	50	23.34	0	3/17
Oliver Davies	74	10	10	9	165	2644	41.31	41	47	4	241	12	20.08	0	3/15
Jack Edwards	83	8	4	10	165*	2188	29.17	42	552.2	82	2188	98	22.33	2	6/40
Ryan Farrell	140	27	2	17	126*	3101	27.44	83	239.1	19	1163	27	43.07	1	5/32
Lachlan Ford	2	2	0	0	2*	2	N/A	1	41.2	1	242	4	60.5	0	3/46
Bertie Foreman	20	3	0	3	68*	393	23.12	13	333.3	71	997	52	19.17	3	7/38
Joel Foster	104	15	5	8	160	2652	29.80	32	453.3	47	2091	68	30.75	2	8/23
Ryan Hadley	58	27	0	0	38*	465	15.00	38	1118.4	182	4091	205	19.96	9	8/48
Edmund Hole	24	3	0	3	72	513	24.43	9	0	0	0	0	0	0	N/A
Andrew Jamieson	1	0	0	0	8	8	8.00	3	26	6	110	4	27.5	0	1/22
Thomas Kaye	34	16	0	1	61*	303	16.83	6	379	83	1313	48	27.35	0	4/9
Jay Lenton	188	32	15	30	211*	6300	40.38	265/42	0	0	0	0	0	0	N/A
Brynmor Mendel	4	0	0	0	29	59	14.75	2	0	0	0	0	0	0	N/A
Cameron Merchant	232	38	13	35	146	6715	34.61	77	46.4	2	249	9	27.67	0	2/47
Jacob O'Sullivan	21	4	0	1	50*	218	12.82	7	43.3	3	230	11	20.91	0	3/30
Joshua Seward	17	7	0	1	58	130	13.00	4	277	43	1093	41	26.66	1	5/33
Zach Trewartha	2	1	0	0	5	5	5.00	0	0	0	0	0	0	0	N/A
Isaiah Vumbaca	23	4	1	0	103	319	16.79	9	30.4	0	170	7	24.29	0	2/5
Simon Waddington	22	5	0	0	36	205	12.06	16	323.4	56	1196	41	29.17	0	4/11
Sam Webber	5	1	0	1	50	93	23.25	14/3	0	0	0	0	0	0	N/A

Note: 2-day, 1-day and T20 stats for all years are included in above 1st grade numbers. The SCA determined that T20 stats should be included as official 1st grade statistics for all years, and have been updated retrospectively. In previous Annual Reports, only some T20 years were included in 1st grade stats.





2nd Grade Report

Ladder	Team	Р	wo	W1	D	L1	LO	Wkts Lost	Runs For	Wkts Taken	Runs Agst	Points
1 st	Manly-Warringah	16	1	11	1	3	0	120	3312	156	2793	81

Congratulations to Mitch Hinds and Bankstown for winning the Albert Cup. They were a mainstay in the top 4 all season and were deserved winners. While it was extremely disappointing not to get an opportunity to take them on in the Grand Final, I'm sure the boys will learn from the heartache of losing a Semi final in the manner we did. Congratulations to the other 4 grades on reaching the Grand Final, and to Parko and Waddo and their teams on the Premierships. To Lukas and the Green Shield boys, what an achievement to win the Club's first Green Shield Premiership in 32 years.

To Roy Vumbaca, Jay Lenton and the coaching staff, thank you for all your hard work and dedication this season. To win back-to-back Club Championships in the manner in which we did is something to be extremely proud of. Both Roy and Jay have driven the lofty standards we set as a Club, and it is no coincidence that we have had so much success during their tenure. The care Roy has for each and every player at the Club and the professionalism he brings to the role helps make Manly a very special place to play cricket.

A huge congratulations to my boys on another fine season. To finish Minor premiers for the 3rd time in 4 seasons is an amazing achievement and something that the whole squad can proud of. The first half of the season proved to be a mixed bag. Some good wins over Sutherland, UNSW, Gordon, Hawkesbury, Sydney and Wests and a few disappointing losses to North Sydney, Fairfield and Campbelltown, who all finished in the bottom half of the ladder. It would be fair to say that this period saw the side struggle through motivation and complacency issues which meant that we probably weren't at our best for large parts of matches. This was completely understandable given the length of time we have spent towards the top of the competition.

As we always do, the team found a way to get back to our winning ways and post-Christmas things really clicked into gear, as the side went undefeated into the finals series. While some of these wins were far from perfect the side found confidence in knowing several individuals were stepping up each week to help win games. The boys would go into the finals series full of confidence after sneaking into top spot with an outright victory against fellow finals contenders Penrith in the last round.

We were lucky enough to head to the beautiful Coogee Oval for the Qualifying final against St George, where the batsmen put on an absolute clinic, batting for a day and half with St George calling the game with no chance of chasing our mammoth total of 9/393.

Back to Coogee for the Semi final where we would play Wests, who had been given a second bite at the cherry after going down to ND's the week before. Unfortunately, like two seasons ago we would leave our worst performance to the last game. We were totally outplayed by a side who were up for the contest. Full credit to Wests who bowled beautifully on the Sunday morning, tearing through our top order, which we would never recover from. We were extremely disappointed to be the only team not to make the Grand final but a season to be proud of for all involved.

Thanks to our outstanding Board for everything they do to make this the premier amateur sporting club in the country. Especially to Frase, Gains, Steve and Maso who go above and beyond in their commitment to the Club on daily basis, on behalf of the playing group, thank you to you all.

To our amazing volunteers who make this Club so great. Thank you for all you do to help each and everyone in the playing group. A special thanks to our wonderful manager Will Harding for his constant support of 2nd Grade over the last decade. The level of positivity he brings to cricket each Saturday is infectious and we are truly grateful for all he does for the group. Thanks again "Sweet Chilly" you legend, I will miss our trips to away games together but not your constant chat about how great the Chelsea Football Club is. Thanks also to all those who helped with game day management and scoring especially Matty Kaye, Mark Bryant, Harj Dhillon and Alex Vumbaca.





Isaiah Vumbaca. A fine all-round season from Izzy. 361 runs @ 30 and 31 wickets @ 16. The highlights being his 100* in the QF v St George and match winning 5fa in Round 13 against Sydney Uni. A mainstay in the team for the last 6 years, the side always benefits from his leadership and team first attitude. A teammate we all love to play with who is at his best when the going gets tough. Has been my right-hand man for the last few seasons and someone I will miss playing with dearly. Thanks for everything Vum!

Ben Bryant. The leading run scorer in the competition, 711 runs @ 47. Ben won us several games this season with the bat. Super consistent all season and a great example for young players on placing a high price on your wicket. Benny scored runs in all types of conditions this season, putting the team in a positive position each time. A player who has a great tactical understanding of the game, Ben added valued leadership in the field.

Brynn Mendel. Another solid season for Brynn. He was asked to play several different roles with the bat and always gave his absolute best. 370 runs @ 31 wasn't prolific by his standards but a solid season nevertheless. Also did a fine job with the gloves snaring 21 catches. When Brynn gets going there is no better player to watch. I'm sure he will continue to develop his all-round game and go on to become a long time First grader for Manly.

Lachlan Coyte. After a fine start to the season with the bat, Coytey was rewarded with a well-deserved First grade debut in Round 9 against Wests. To make it even more special the match was played in his hometown of Orange. After a more than impressive start in 1's, injury would stall his progression. The challenge of opening the batting after a long layoff and batting in the lower middle order made things difficult for Coytey in our finals run. I have no doubt he will take great confidence from the successful start to his First grade career and go on to bigger and better things next season.

Jacob O'Sullivan. A challenging season for Sul with the bat in 2's but extremely positive signs with his progression with the ball. Sul was victim of the up down nature of First and Second grade. Playing a limited role in the lower middle order in 1's and then having to bat 3 or 4 in 2's is a significant challenge many players at Manly have had to face in recent years. Despite his individual struggles, Sully never strayed from being the ultimate team man. I'm sure with some hard work things will turn for you next year mate and you will go on to have a long and rewarding First grade career.

Zach Trewartha. Zachy was a mainstay in the team this season. Again, fell victim to having to drop down to 3's for the finals when the state players returned. Another player who is prepared to perform any role asked of him with little fuss or fanfare. A great teammate to walk out with, as you know he will give his all, no matter the circumstance. A breakout season in Second grade is not far away for Zach, he just needs to find that self-belief in the big moments.

Lachlan Barnsley. In his first full season with the club, Barnes made a great impression on the team. While he struggled to reach his usual high standards in the first half of the season, he was able to play some important knocks under pressure in the back half of the season. Missed out in the finals but I'm sure will get back to his best next season.

Roop Dhillon. In his second season in 2's, Roop struggled to find the consistency he desires with the ball. A player of immense talent, Roop will only be stronger for facing these challenges so early in his career. After having limited opportunities with the bat, he found a place at the top of the order late in the season where he did very well. I have no doubt Roop will go on to have a long and rewarding career as a First grade all-rounder. Just needs to find that consistency and belief in his ability with both bat and ball.

Michael Counsell. 29 wickets @ 18, a real breakout year for big Mick, which culminated in a First grade debut and QF appearance. It was great to see Mick find that consistency he has long desired in the higher grades. The big fella bowled some amazing spells throughout the year and helped win us a number of games. I look forward to watching Mick spearhead the attack in the coming seasons.

Jordan Daly. A solid season from Jordy with 363 runs @ 45 and a long-awaited First grade debut in Round 13 against Sydney Uni. After more than a decade at the club it was great to see all his hard work and dedication pay off. Jordy played some amazing innings under pressure to win us games this season and it was so pleasing to see him get the rewards he deserves. Another great leader, I wish him the best of luck as he takes over as skipper next season.

Matt Sunshine. 20 wickets @ 17 are solid numbers in 12 matches in 2's. One of the rarest teammates I've ever taken the field with, but a heart of absolute gold. With limited experience at this level Matt did an amazing job and really came of age as a genuine wicket





taker. His 7fa against Parramatta will long live in the memory of those that witnessed it. He ripped through their top order on a flat Old Kings wicket. Keep working hard Matty and the sky is the limit.

Lachlan Ford. In his first season with the club Fordy proved to be a real asset to us. Injury meant that he didn't have the season he would have been hoping for numbers wise, but showed signs of what he can bring to the table with the ball in the higher grades. Fordy is a fine bowler who I'm sure will regain form and confidence next season.

Andrew Boulton. Another young player with an abundance of potential. Boults had limited opportunities in Second grade this season with the bat after an off-season injury put his bowling plans on hold. Everyone at the club knows the potential he has and wishes nothing but an injury free season in 2024/25 for Boults. Keep working hard mate and good things will come your way.

Thanks also to the following players who played matches in Second grade this season: Ahillen Beadle, Ryan Farrell, Tom Kaye, Matt Brewster, Ned Hole, Sam Hole, Josh Coyte, Fraser Noack, Josh Lawson, Sam Webber and Nick Rigg.

Finally, in announcing my retirement, I just want to say what an absolute privilege it has been to represent the Manly Warringah District Cricket Club for the last 8 seasons. I feel truly blessed to have been part of such an amazing Club with so many great people. I will miss the Saturdays playing the game I love and the camaraderie that comes with playing team sport. Thanks to all the teammates and coaches I have had during that time. To call Manly Oval home has been an honour.

Andrew Jamieson
2nd Grade Captain 2023/24







2nd Grade Batting Statistics

Position	Name	Matches	Inn	N/O	100s	50 s	HS	Runs	Avg	Ct/St
1	Ben Bryant	17	18	3	0	8	92	711	47.40	7
2	Brynmor Mendel	13	13	1	0	3	79	370	30.83	21
3	Jordan Daly	13	12	4	0	4	80*	363	45.38	2
4	Isaiah Vumbaca	18	16	4	1	2	100*	361	30.08	9
5	Lachlan Barnsley	17	16	1	0	2	52	296	19.73	6
6	Lachlan Coyte	11	12	0	1	1	118	291	24.25	5
7	Roop Dhillon	18	16	8	0	1	66	293	36.63	4
8	Ahillen Beadle	4	4	0	0	1	67	199	49.75	1
9	Andrew Jamieson	17	13	1	0	1	64	182	15.17	8
10	Zach Trewartha	11	10	2	0	0	40*	142	17.75	7
11	Ryan Farrell	4	4	1	0	0	40*	94	31.33	2
12	Matthew Sunshine	12	8	4	0	0	42*	76	19.00	3
13	Jacob O'Sullivan	7	6	0	0	0	16	58	9.67	2
14	Matt Brewster	2	2	0	0	0	45	51	25.50	3/1
15	Edmund Hole	3	3	1	0	0	39	49	24.50	0
16	Michael Counsell	15	6	2	0	0	6*	24	6.00	2
17	Lachlan Ford	8	5	2	0	0	15	24	8.00	1
18	Andrew Boulton	5	4	0	0	0	13	24	6.00	1
19	Thomas Kaye	2	2	0	0	0	16	21	10.50	0
20	Nick Rigg	1	1	0	0	0	13	13	13.00	0
21	Samuel Hole	2	2	0	0	0	7	9	4.50	2









2nd Grade Bowling Statistics

Position	Name	Matches	Overs	Mdns	Runs	Wkts	Avg	5W	BB
1	Andrew Jamieson	17	203	51	513	44	11.66	3	6 for 10
2	Isaiah Vumbaca	18	145.1	26	506	31	16.32	2	5 for 39
3	Michael Counsell	15	161.2	25	531	29	18.31	1	6 for 22
4	Matthew Sunshine	12	127.3	27	340	20	17.00	1	7 for 26
5	Roop Dhillon	18	123	10	498	17	29.29	0	3 for 8
6	Lachlan Ford	8	70	8	236	8	29.50	0	3 for 47
7	Jacob O'Sullivan	7	52.4	9	168	5	33.60	0	2 for 14
8	Edmund Hole	3	11	2	33	2	16.50	0	2 for 33
9	Zach Trewartha	11	10	0	22	1	22.00	0	1 for 18
10	Joshua Lawson	1	18	5	25	1	25.00	0	1 for 15
11	Fraser Noack	1	7	0	26	1	26.00	0	1 for 26
12	Joshua Coyte	1	14	4	29	1	29.00	0	1 for 29
13	Thomas Kaye	2	20	2	60	1	60.00	0	1 for 34
14	Ahillen Beadle	4	15	0	80	1	80.00	0	1 for 24
15	Jordan Daly	13	1	0	5	0	N/A	0	0 for 5







3rd Grade Report

Ladder	Team	Р	WO	W1	D	L1	LO	Wkts Lost	Runs For	Wkts Taken	Runs Agst	Points
2 nd	Manly-Warringah	16	1	10	0	5	0	139	2773	160	2697	73

"It's like déjà vu all over again"

It was to be déjà vu for 3rd grade in season 2023/24, ultimately drawing a tightly fought Grand final to be bridesmaids once again. Despite the heartache of a second consecutive drawn final, full credit must go to the Sydney University side who put together a fantastic season to finish as runaway Minor premiers and eventual champions.

Third grade is blessed to have so much support from our volunteers at this great Club — so a massive thank you must go to the many people that give their time, allowing this team to go out each weekend and enjoy their cricket to the fullest. Special mention must go to our ultimate 12th man Noah Vumbaca who has continued to be the heart and soul of this side. Not only does Noah do everything for us off the field, it was incredible to see him and President's Award winner Will Gustafson achieve their own on-field success in that infamous finish at Mike Pawley Oval. Lastly, Roy Vumbaca also needs special mention for everything he has achieved as Head Coach over the past 2 seasons and bringing the best out of our people!

Despite the disappointment of missing out on the Mitchell Cup, it was another phenomenal season for a 3rd grade side that looked a long way away from a Grand final after losing 3 of its first 4 games. Unavailabilities meant ongoing changes throughout the first part of the season, truncating any momentum and continuity we looked to build.

The turning point however came in round 5, when the side put together a comprehensive outright victory against Hawkesbury that was headlined by Josh Lawson's 9 wickets for the match. Josh went from a 5th grade Grand finalist last season to a 2nd grade debutant in less than 12 months, improving week after week to lead the attack in 3's.

More strong results in the lead up to Christmas against Wests (featuring an 18 from 4 balls by Ellis Raymond to seal a bonus point!) and Campbelltown dragged us back into the mix. Outside of a humbling out at St Pauls against eventual champions Sydney Uni, we continued our strong form right through to March with tight wins against Mosman, Parramatta and Randwick.

One thing that stood out throughout the regular season was the side's ability to pull itself out of tight situations and pinch results through all-round contributions. Campbelltown by 5 runs, Parramatta by 3 runs, Mosman by 7 runs, Randwick by 2 wickets — we won games we probably had no right in winning — a characteristic of any great team. While batting was the Achilles heel (no shock to anyone that follows Manly cricket closely), the number of innings played by Evan Dunnachie, Fraser Noack, Josh Coyte, and even our resident tail enders Trewartha/Lawson that won us these games cannot be understated — a true testament to the side's tenacity!

So after 16 rounds and finishing with a wet sail, we had reached 2nd place in the standings and set up a QF with previous champions Parramatta. A great all-round batting display led by skipper Hole (105) and Merchant (73) got us through this first test, before a great SF win over Easts led by 3rd grade one-hit wonders O'Sullivan (5fa) and B.Mendel (65) saw us through to the GF.

A beautiful weekend at University Oval greeted us and with a favourable toss we batted, dragging ourselves to an even 200 thanks to fighting contributions from Z.Trewartha and F.Noack. With 104 overs to take 10 wickets we were confident of driving a result, however a gritty afternoon of batting left us needing 8 wickets in the final session. Enter Evan Dunnachie who bowled nearly 20 overs unchanged, taking 4 wickets to drag us back into the contest and make for a nervy final hour of play. It wasn't to be however, with the Students reaching 197/6 to seal the Cup.

Disappointment yes, but in a season that saw many fresh faces and 33 players featuring, it was such a monumental effort to come this far, and one everyone should be truly proud of.





I want to finish by thanking some of the other players in this group that made the season possible and so enjoyable. Firstly to Lachie Charles, our stand-in captain multiple times throughout the year, I know it wasn't the season and finish in 3rd grade he deserved, but his development as a leader was a treat to see and I hope he continues rolling out for the Waratahs in the future. To Sam Webber, a constant source of wisdom and one of the Club's great servants, we'll get that Premiership eventually! And finally to Cam Merchant, it's not often you get an 8,000+ runs player join your side, so for 'Nappa' to bring not only all the on-field experience but his energy and perspective off the field as well, was the catalyst for this team to achieve what it did.

Andrew Boulton. It's remarkable that Boults is into his 4th season around this 3rd grade side, despite having just turned 17 years old. 224 runs at 32 (our highest average) doesn't jump off the page, however Andrew consistently scored runs when the team needed him the most, including match-winning half centuries in tight wins over Mosman & Campbelltown. I can't wait to see Boults back bowling again; he certainly won't be featuring in 3rd grade if so.

Lachlan Charles. Our gracious leader throughout the season when the skip was on leave, Lach didn't quite have the year with the bat he would have loved, however it can't be overstated how important this man is to the side. Lach has a fantastic cricketing mind on the field, and is becoming one of the Club's stars off it. Whispers of retirement have done the rounds after another Premiership in 4th grade, however I hope we get to see him go around once again next year!

Josh Coyte. A real breakout year for Josh who consistently featured with both bat and ball, it was fantastic to see Josh find a leading role in our side. A hard-hitting batsman who opened both the batting and the bowling in our Grand final line-up, Josh has got the all-round game to be an asset to any side, including those in the top grades. Josh was also rewarded with a 2nd grade debut this year!

Evan Dunnachie. Another all-rounder who led from the front this year, I don't think there is a more destructive batsman in this grade than Evan. Consistent, hard-hitting runs down the order won us multiple games, but it was Ev's bowling that improved most throughout the year, highlighted by his Grand final spell to give us hope in the final session. Don't be surprised to see Evan featuring in our top grade's white ball sides in the near future.

Josh Lawson. A breakout season for Josh who debuted in 3rd grade this year, the young fast bowler went on to take 33 wickets at 15.2 in a special season. It was fantastic to see Josh improve each week and lead the attack on multiple occasions with his tall action and steep bounce. Josh was also rewarded with a 2nd grade debut and I'm sure he'll feature in our top grades for years to come.

Cameron Merchant. The Dream — so special to have Cam feature this season in 3rd grade. I have no doubt the wisdom he passed on to our group was a key contributor to our finals run and markedly improved the cricket of our young players. I hope we get to see Cam on the field once again next year, he is a profound influence both on and off the field for all those that are in his orbit!

Fraser Noack. The most capped 3rd grader this season; no one has worked harder than Frase to round out their game and become a true all-rounder. A captain's dream, someone who will run in hard and bang away at a good length, Fraser was constantly in the wickets for us while also consistently contributing with the bat. His Grand final 39 dragged us back into the game and encapsulated how important he was to our side.

Ellis Raymond. It cannot be emphasised how iconic Ellis's 18 runs off 4 balls to snatch a bonus point was in our season – and captured the talent this man has with the bat. 325 runs at 23.2 feels like a steady return for someone of Ellis's talent, and I know he still has levels to reach if he continues improving his cricket. Above all, Ellis is one of the best fielders at the club and turned many games with direct hit run outs during the year.

Lachlan Trewartha. A consistent presence in our 3rd grade side for the best part of the past 3-4 years, Lach continued to improve his skills as a spin bowler throughout another strong season. 6 wickets in our first win of the year at Gordon was a highlight, along with a number of crucial contributions with the bat in his comfortable position of #10. I hope Lach gets the opportunity to show his skills at the next level in the coming years.

Zach Trewartha. Only 6 games for Zach in 3rd grade this year, however his Grand final half century was a knock of patience and class by a man more known for his aggression. Somewhat in purgatory jumping between 2nd and 3rd grade, Zach adds so much to any line-up with his all-round skills and leadership presence. It was





great to see Zach back bowling as well, a dropped catch or two away from a 5-wicket haul!

Sam Webber. The most reliable gloveman and leader any side could ask for, Schwebbs once again anchored 3rd grade for large parts of the season. His 45 to steal a home win against Randwick was his stand-out knock of the year, however the most memorable moment was his spell to close out a narrow win against Mosman. Not many teams have a bowler of his calibre behind the stumps ready to be inserted at a moment's notice! There is no better clubman than Sam, and I hope he keeps going around next season.

Special mention must also go to Keelan Mendel, Josh Cooper, Matt Sunshine, George Cumming, Nick Rigg and Oscar Lucius who all played games in 3rd grade this year and contributed to the success we had!

We also had debutants who made their way into the main grade for the first time this season including Premiership winners Brodie McDowell, Jack Melchiore, James Waddington and Will Skinner, along with early season performers in Preston Lee and Sam Tomlinson.

I want to lastly call-out the remaining list of players who featured this year — it is remarkable the number of iterations this team went through to reach the big dance; these included Brynn Mendel, Jacob O'Sullivan, Lachlan Ford, Liam Dinan, Ryan Hadley and Roop Dhillon — so much class amongst this bunch!

The final congratulations must go to our Premiership winning skippers Mr Parkinson & Waddington – such a deserved reward for a pair of fantastic clubmen who lead our young men around with experience and guile! I've got a feeling it will be our turn come 2025...

Fingers and toes crossed for third time lucky.

Sam Hole 3rd Grade Captain 2023/24







3rd Grade Batting Statistics

2 Ellis 3 Eva 4 Jos 5 Lac 6 Car	muel Hole s Raymond an Dunnachie shua Coyte chlan Charles meron Merchant drew Boulton aser Noack	15 15 15 16 14 10 9	15 15 14 15 14 10	0 1 2 0 0	1 0 0 0 0	2 1 1 1	105 62 54 62	417 325 302 295	27.80 23.21 25.17 19.67	2 4 2 1
3 Eva 4 Jos 5 Lac 6 Car	an Dunnachie chua Coyte chlan Charles meron Merchant drew Boulton	15 16 14 10	14 15 14 10	2 0 0	0	1	54	302 295	25.17	2
4 Jos 5 Lac 6 Car	hua Coyte chlan Charles meron Merchant drew Boulton	16 14 10	15 14 10	0	0	1		295		
5 Lac 6 Car	chlan Charles meron Merchant drew Boulton	14 10	14 10	0			62		19.67	1
6 Car	meron Merchant drew Boulton	10	10	•	0	1				
	drew Boulton			1		Т	74	286	20.43	0
7 And		9	0		0	2	77	269	29.89	4
	iser Noack		8	1	0	2	55	224	32.00	0
8 Fra		17	15	5	0	0	39	223	22.30	3
9 Sar	n Webber	15	14	2	0	0	45	200	16.67	18/2
10 Kee	elan Mendel	5	5	0	0	1	83	145	29.00	1
11 Zac	ch Trewartha	6	5	0	0	1	51	141	28.20	2
12 Lac	chlan Trewartha	16	12	6	0	0	14*	69	11.50	1
13 Bry	nmor Mendel	2	2	0	0	1	64	64	32.00	1
14 Jos	h Cooper	4	3	0	0	0	31	43	14.33	0
15 Jos	hua Lawson	15	8	4	0	0	9*	41	10.25	1
16 Pre	eston Lee	3	3	0	0	0	26	40	13.33	1
17 Bro	odie McDowell	4	4	0	0	0	20	34	8.50	2
18 Nic	ck Rigg	4	4	0	0	0	9	28	7.00	0
19 Ma	ntthew Sunshine	6	4	0	0	0	14	26	6.50	2
20 Oliv	ver Melville	1	1	0	0	0	21	21	21.00	0
21 Rya	an Hadley	1	1	0	0	0	19	19	19.00	1
22 Osc	car Lucius	3	3	1	0	0	10	18	9.00	3
23 Ge	orge Cumming	4	4	1	0	0	5	8	2.67	2
24 Jac	ob O'Sullivan	1	1	1	0	0	7*	7	N/A	0
25 Sar	muel Tomlinson	2	2	1	0	0	2*	2	2.00	0
26 Wil	ll Skinner	1	1	0	0	0	2	2	2.00	0
27 Jac	k Melchiore	1	1	0	0	0	2	2	2.00	0
28 Liai	m Dinan	2	2	0	0	0	2	2	1.00	0
29 Roo	op Dhillon	1	1	0	0	0	1	1	1.00	0







3rd Grade Bowling Statistics

Position	Name	Matches	Overs	Mdns	Runs	Wkts	Avg	5 WI	BB
1	Joshua Lawson	15	179.5	51	504	33	15.27	1	6 for 25
2	Lachlan Trewartha	16	167.3	25	499	27	18.48	1	6 for 58
3	Joshua Coyte	16	180.5	33	520	26	20.00	1	5 for 54
4	Fraser Noack	17	138.4	27	375	25	15.00	0	4 for 7
5	Evan Dunnachie	15	132.1	15	391	21	18.62	0	4 for 42
6	George Cumming	4	58.1	11	172	11	15.64	0	4 for 37
7	Matthew Sunshine	6	40.4	2	182	8	22.75	0	3 for 32
8	Samuel Tomlinson	2	13.5	3	61	6	10.17	1	5 for 26
9	Zach Trewartha	6	21	5	49	5	9.80	0	4 for 26
10	Samuel Hole	15	19	5	49	4	12.25	0	2 for 19
11	Jacob O'Sullivan	1	16	4	61	4	15.25	0	4 for 61
12	Ellis Raymond	15	6.1	0	29	2	14.50	0	2 for 21
13	James Waddington	2	19	5	59	2	29.50	0	1 for 15
14	Sam Webber	15	3.4	0	14	1	14.00	0	1 for 14
15	Will Skinner	1	11	0	21	1	21.00	0	1 for 21
16	Josh Cooper	4	15	2	44	1	44.00	0	1 for 28
17	Cameron Merchant	10	1	0	2	0	N/A	0	0 for 2
18	Lachlan Charles	14	2	1	5	0	N/A	0	0 for 5
19	Keelan Mendel	5	4	0	21	0	N/A	0	0 for 21
20	Liam Dinan	2	3	0	25	0	N/A	0	0 for 25
21	Lachlan Ford	1	10	1	36	0	N/A	0	0 for 36







4th Grade Report

Ladder	Team	Р	wo	W1	т	L1	LO	Wkts Lost	Runs For	Wkts Taken	Runs Agst	Points
1 st	Manly-Warringah	16	1	12	1	2	0	122	2878	158	2634	88

Another season draws to a close, and what a phenomenal season it was. Not just for 4th grade, but for the whole Club. Huge congratulations to everyone involved, from the hard-working playing group to the dedicated coaching staff, Board and volunteers. Club Championships for both the Men's and Women's programs, all 11 grades in finals, and 4 Premierships makes for quite an incredible season. Particular congratulations to the Premiership winning captains and coaches, a remarkable effort.

After becoming the first team in the Club's history to win back-to-back Premierships last season, the 4's boys were determined to continue the charge, under the brilliant leadership of skipper Adam Parkinson and vicecaptain Jayden Kennedy. And we did just that. Finishing a game clear in 1st place at the conclusion of the regular season, before a dominant finals run made it three Premierships on the trot! Every single player who represented the 4th grade side this season, and there were 36 of them, formed an important cog in this success. The talent, effort and togetherness of the group a big catalyst for the on-field performances. As was the case in 2022/23, the Tahs often found themselves with their backs to the wall, but as with the whole Club, the 4's boys always found a way to fight back.

The 4th grade season kick-started with three strong team victories against Sutherland, North Sydney and UNSW, before a Round 5 win over Hawkesbury split two disappointing losses to Gordon and St George. With four more one-dayers before Christmas, the Tahs went 4 from 4, dominant against Fairfield-Liverpool before backs-to-the-wall victories over Sydney and Western Suburbs, and a remarkable win inside 2.5 hours against Campbelltown-Camden. Post-Christmas, victories against Bankstown and Randwick-Petersham didn't come easy, before a big batting collapse saw a Round 13 tie with Sydney Uni. The next-man-up, neversay-die mentality was exemplified with a thrilling away win against Parramatta, followed by two more strong team victories over Mosman and Penrith to round out the regular season, booking a home Qualifying final.

Bankstown were the opponents for the QF, an excellent team effort across the board leading the Tahs to a dominant victory. This was followed by an intense, topsy-turvy SF against Western Suburbs, the Tahs' fighting attitude ultimately the difference to secure a home Grand Final at the beautiful Manly Oval. And to put it simply, the Tahs were unstoppable in the GF, a well-rounded batting performance followed by a demolition job from the bowlers, securing the Premiership and confirming the three-peat!

The continued success of this Club and the 4th grade side would not be possible without the dedication of the coaching and support staff across the whole season. To Roy Vumbaca, second year as Club Coach, two Club Championships under your belt speaks volumes of your tireless work ethic behind the scenes. Not just this, but the values and standards, both at training and on game days, you consistently drive to the playing group and your staff, is a major reason for the Club's strong culture and performance. To David Gainsford, words don't do justice the mountain of work you do on a weekly basis to ensure everything is organised for the playing group and staff. Your commitment and passion, and your genuine care and support of everyone, is incredible. Not to mention stepping into the Chairman of Selectors role, dealing with unavailability and selection headaches most weeks, yet still managing to make things work, a huge factor to the Club's success.

Thank you to all the coaching staff, Board, and volunteers who also played a significant role this season, and for your assistance with 4th grade. Particular mention to Billy McLerie for your regular help with warm-ups, and to parents Mark Cooper and Dave McDowell for assisting with scoring throughout the finals series.

Onto the players. With the inevitability of change almost every week due to unavailability, higher grade rep commitments and injury, there were 36 players who represented the Tahs 4th grade side this season. The following players are those who formed the Premiership winning XI:





Jayden Kennedy. Our vice-captain and hard-hitting opening bat, Jayden's destructive power against the new ball sparked fear in opposition bowlers. 501 runs @ 33.4 with many crucial yet entertaining knocks; his first innings efforts in the SF and GF vital in the outcome of both those matches. Jayden is also safe as houses in the cordon, while his calmness and wise counsel was another important source of leadership.

Lachlan Charles. We were blessed with the addition of Charlesy for the finals series, his talent with the bat on show with an entertaining 49 in the SF and a patient half-century in the GF. Both classy knocks to help the team into strong positions. Another excellent pair of hands with a number of catches throughout the finals, while his infectious character provided great enjoyment and comradery within the group.

Josh Cooper. Now a 3-time 4th Grade Premiership winner, Coops began the season with a number of starts but couldn't break through for a big score, until a classy 66 vs Mosman turned things around. Followed by a match-winning 80* in the QF, backed up with another crucial half-century in the GF, showcasing Coops' potential. Someone you love to have in your team, Coops' cagey off-spinners also provided another reliable option with the ball.

Ollie Melville. With Melv in the team, you know that the team will always come first, and that speaks volumes to his character. A breakthrough year with the bat for the great man, dominating in 5th grade and regularly earning his spot in 4's. A lone hand of 70 against Sydney Uni emphasising his talent and a testament to his consistent hard work. An excellent fielder and another handy option with the ball too.

Jake Hutchings. A youngster with an abundance of all-round talent, we only got to see Hutcho for the second half of the season, but that didn't stop him from making his mark. Patience and elegance with the bat, crucial innings against Mosman and Penrith, while his relentless line and length with the ball will be a weapon for the future. Very athletic in the field, it won't be long before we see Hutcho dominating in higher grades.

Brodie McDowell. In his debut grade season, Brodie was sensational with the bat and behind the stumps. A crucial member of the middle-order, able to be patient when needed but can also take down bowling attacks, Brodie's 94* against Wests, battling severe cramp, highlighted his talent, while his unbeaten 52* in the SF

guided the team home under pressure. Kept very well too, and will be up the grades in a matter of time.

Adam Parkinson. Our skipper. Parko's leadership was central to his 4th grade side making it 3 consecutive Premierships, with calmness under pressure and great support and guidance for all squad members. Played multiple match-winning innings to dig the team out of trouble, 48* vs Bankstown, 51* vs Wests, and 45 vs Parramatta the standouts. More crucial wickets with his wily leg-spinners, and ever-reliable in the cordon too.

George Cumming. The boy from Orange cemented his role as our lead spinner this season, with 20 wickets @ 17.2, and was unlucky not to have more opportunities with the ball due to the consistency and success of our quicks. A second innings 3fa in the SF pivotal in the outcome of that fixture. Reliable lower-order bat, and our nightwatchman, George's patient innings against Parramatta and in the GF reflect his all-round skills and strong work ethic.

Ryan Bishop-Perrett. To put it simply, RBP is too good for 4th grade, but with the strength of higher grades, we were blessed with his relentless consistency at times throughout the season and again for finals. His man-of-the-match performance in the GF tearing apart the opposition middle order thanks to his ability to move the ball both ways at pace. Also played a crucial innings in the GF, and provided another senior figure around the group.

James Waddington. One member of our dynamic newball combination, Waddo had a brilliant season, taking 32 wickets @ 17.6, his quick arm action and ability to swing the new-ball causing all sorts of problems for opposition batters. 5fa against Hawkesbury and 4fa vs Campbelltown were highlights, but arguably his best effort was the 3 absolute jaffers in the QF to change the game. Another great team man, and handy lower-order bat to boot.

Will Skinner. The spearhead of our bowling attack, Skins formed the other part of a lethal new-ball combination, taking a remarkable 43 wickets @ 12.5 to mark a phenomenal season. Maiden 5fa against Sydney, 6fa vs Randwick, and incredible consistency across long spells in the finals series to lead the attack. One of the great humans and team players, Skins worked very hard on his batting and fielding too, and is one to watch for the future.





We also had a number of other players who featured in 5 or more fixtures in 4th grade this season:

Jack Melchiore. After a phenomenal run of scores in 5's, Choi earned his spot in 4's at various stages, and didn't look out of place with a couple of impressive innings. His gritty 50 vs St George as wickets tumbled around him highlighted his ability to bat long periods.

Keelan Mendel. Keelan is a super talented cricketer, and while he didn't quite have the output of runs in 4's that he hoped for, his all-round potential was clear with a match-winning 57 vs Penrith, multiple important wickets, and his incredible ability in the field.

Oscar Lucius. Another gifted wicket-keeper batter, Lush didn't quite reach his lofty standards this season, but his gutsy 29* against Bankstown proved match-defining, to go with two hauls of five catches behind the stumps. One of the all-time great clubmen too.

Kai Croft. Joining the Club this season from up north, Crofty works hard on his game and is one to watch for the future. Can play multiple roles with the bat, and offers great skills and consistency with both new and old ball. Will continue to get better with experience.

Huge thank you also to all the other players who represented the 4th grade side this season, without whom we could not have achieved this success.

So there you have it. From the first ball of Round 1 on the 30th of September 2023, to the match-winning Grand Final wicket on the 31st of March 2024, this 4th grade side stuck together as a unit, stayed calm under pressure, and had a phenomenal will to win from any position. And more than anything, it was a whole squad effort, with everyone standing up on different occasions and proving decisive in matches.

Unforgettable season for the Tahs, congratulations again to every team across both the Men's and Women's programs. To everyone who made this season possible, from the playing group, coaching staff, Board and volunteers, to parents and families, and the Tahs community, we thank you, and look forward with anticipation to 2024/25.

Will Gustafson 4th Grade Manager 2023/24 What an outstanding season for the Manly Club, it's hard to believe we could eclipse last year's results. Thanks must go to the committee, volunteers and the coaching staff for their hard work and often thankless efforts they put into the Club. Everything that is offered to the players is the envy of most other clubs.

Special mention must go to a few special people, but not limited to, who were a major factor in 4th grade's success. **David Gainsford**, who performs numerous core roles at the Club, easing a captain's job whilst providing great insight and assistance on the playing side. **Jayden Kennedy** the V/C, for his unseen assistance off the field to allow me to have the time to captain the side. **Roy Vumbaca** for his assistance with the players and great insight on the playing group, and of course the glue of the 4th grade set up, **Willy G**. Will allows game day to run smoothly, his passion and care for the Club and the 4th grade team is unbridled and he holds a very special place with every player.

After last year's back-to-back 4th grade Premiership, a 3-peat seemed unimaginable, but not for this fantastic group of humans. Each of the 36 players featuring bought into the culture of team performance over individual accolades and executed our plans to a standard well beyond 4th grade.

Playing at such a strong club like Manly does mean that players often play two grades lower than they would at any other club, and often don't get to bat as high or bowl as much as they would like. Our Premiership players in 4th grade however took this in their stride, which resulted in more Premiership glory, but more importantly, showed their stature as great people.

The playing group was a pleasure to Captain, every person in our squad added value, and played an important part in both the minor premiership and our overall success in lifting the Cup! To watch the players develop and evolve into better cricketers was extremely satisfying, and I look forward to seeing these young men progress throughout the grades and having much success in their personal lives.

It's a very special time to play at a Club that has a fantastic culture and is fighting out each grade at the pointy end of the season. I look forward to seeing what next season brings... is 4 in a row out of the question??

Adam Parkinson 4th Grade Captain 2023/24





4th Grade Batting Statistics

Position	Name	Matches	Inn	N/O	100s	50 s	HS	Runs	Avg	Ct/St
1	Jayden Kennedy	16	18	3	0	2	63*	501	33.40	9
2	Brodie McDowell	10	12	2	0	4	94*	397	39.70	14/1
3	Josh Cooper	17	17	2	0	3	80*	356	23.73	3
4	Adam Parkinson	15	13	4	0	2	56	286	31.78	10
5	Oliver Melville	10	10	1	0	1	70	186	20.67	2
6	Keelan Mendel	11	11	0	0	1	57	184	16.73	1
7	George Cumming	13	11	3	0	1	51	150	18.75	10
8	Luke Watts	6	6	1	0	1	78	135	27.00	2
9	Jack Melchiore	8	8	0	0	1	50	121	15.13	1
10	Lachlan Charles	4	5	0	0	1	55	105	21.00	4
11	Nick Rigg	7	8	2	0	0	19	103	17.17	4
12	Jake Hutchings	4	4	0	0	0	47	100	25.00	2
13	Joshua Coyte	3	4	0	0	1	52	94	23.50	1
14	Jack Donnan	3	3	1	0	0	41	84	42.00	0
15	Ellis Raymond	4	5	2	0	0	43	75	25.00	1
16	Andrew Rochford	3	2	0	0	1	53	72	36.00	0
17	Oscar Lucius	8	6	2	0	0	29*	72	18.00	12
18	Andrew Boulton	2	2	0	0	1	55	55	27.50	0
19	Liam Dinan	4	5	1	0	0	38	51	12.75	0
20	Ryan Bishop-Perrett	6	4	1	0	0	17	49	16.33	0
21	Kai Croft	7	6	0	0	0	19	45	7.50	0
22	James Waddington	16	8	4	0	0	9*	31	7.75	6
23	Preston Lee	7	4	1	0	0	11*	26	8.67	1
24	Evan Dunnachie	3	2	0	0	0	12	24	12.00	2
25	Will Skinner	14	8	4	0	0	9	21	5.25	0







4th Grade Bowling Statistics

Position	Name	Matches	Overs	Mdns	Runs	Wkts	Avg	5 WI	BB
1	Will Skinner	14	188.4	31	539	43	12.53	2	6 for 42
2	James Waddington	16	179.2	36	563	32	17.59	1	5 for 30
3	George Cumming	13	131.1	22	343	20	17.15	0	3 for 10
4	Josh Cooper	17	82.3	20	228	15	15.20	0	3 for 13
5	Adam Parkinson	15	87	10	320	13	24.62	0	3 for 25
6	Ryan Bishop-Perrett	6	62	17	145	11	13.18	0	3 for 28
7	Fraser Noack	1	13.3	3	27	6	4.50	0	3 for 13
8	Andrew Rochford	3	23	5	77	6	12.83	0	3 for 25
9	Jayden Kennedy	16	9.5	3	37	5	7.40	1	5 for 22
10	Julian Osbourne	2	40	14	74	5	14.80	0	3 for 43
11	Kai Croft	7	44	7	122	5	24.40	0	2 for 10
12	Keelan Mendel	11	38.5	4	135	5	27.00	0	2 for 30
13	Joshua Lawson	3	23	1	85	4	21.25	0	2 for 28
14	Preston Lee	7	31	10	81	3	27.00	0	2 for 19
15	Will Matheson	1	6	2	10	2	5.00	0	2 for 10
16	Ellis Raymond	4	10	4	18	2	9.00	0	2 for 12
17	Joshua Coyte	3	12.3	1	49	2	24.50	0	1 for 10
18	Evan Dunnachie	3	25	3	94	2	47.00	0	2 for 40
19	Jake Hutchings	4	0.1	0	0	1	0.00	0	1 for 0
20	Kieran Smith	1	3	0	27	1	27.00	0	1 for 27
21	Jack Donnan	3	9	2	45	1	45.00	0	1 for 45
22	Luke Watts	6	4	2	6	0	N/A	0	0 for 6
23	Liam Dinan	4	1	0	12	0	N/A	0	0 for 12
24	Jordan Brewster	1	6	1	14	0	N/A	0	0 for 14
25	Oliver Melville	10	4	0	37	0	N/A	0	0 for 37









5th Grade Report

Ladder	Team	Р	wo	W1	D	L1	LO	Wkts Lost	Runs For	Wkts Taken	Runs Agst	Points
1 st	Manly-Warringah	16	2	12	1	1	0	95	3109	159	2571	95

What a record breaking season for the Club!

The 5th grade season started well, chasing Sutherland's total down for the loss of just one wicket. Which we did again in Round 3 and similarly in Round 4 where we only lost 2 wickets. Throw in a 7 wicket win against North Sydney in Round 2 and we were off to a flyer. All those games included hundreds to Kai Croft, Brodie McDowell and two to Jack Melchiore. We then beat Hawkesbury outright and had two good wins against St George and Fairfield. Undefeated and all was going well. Everyone was contributing and we could do no wrong.

In Round 8 we battled hard on a slow outfield in 40 degree heat with Reiley Dunlop making a gutsy 76 only to have the temperature tip over 42 degrees in the lunch interval, preventing us from getting back out. Heat abandonment and no points. Then we had a massive collapse against Wests on a green top at Grahams to lose 9/21 after being 1/64 chasing 143. It was a poor performance all round and it gave us the wake up call we needed. This put us back into 2nd place behind Parramatta who were also travelling along well.

We came back strongly with a dominant win over Campbelltown, with Reuben Kapoor notching up his first ton and Raj Ganeshraj returning to Sydney to bag 6 wickets. We followed that up by knocking over Bankstown for 92 before Jake Hutchings hit 31 off 16 to get us home in 16 overs, as he had a party to go to.

Back home then to Randy-Petes we knocked them over for 76 before Jack Melchiore put on another unbeaten hundred to set up the chance of an outright. The bowlers did their job taking another 10 wickets to leave us 14 to win off only 1 over remaining. Jack Melchiore hit the first ball for 6 but then got run out. We needed all 6 balls though, as Reiley Dunlop and Jake Hutchings brought us home with some speedy running between the wickets.

We had a strong win over Sydney Uni but our Round 14 clash with Parramatta was looming. We were 5 points behind them and a win would leap frog us into top place and take valuable bragging rights going into the finals.

However, our playing ranks were decimated and Gains went into over-drive trying to find 11 players to play in this vital match, as our pathway players were locked in their finals qualification push as well. So we had 5 changes from the week before with Shivani Mehta being available for a match, a couple of handy past players in Ed Burgess and Josh Wigney, but also Willy Gustafson and Noah Vumbaca were talked into donning the whites. The last two were keen to help out but were also very keen to bat 10 and 11. Little did they know they were going to be thrust into the hot seat at 9/175 chasing 202 with 14 overs left in the day to hold out for a draw or take the unlikely win.

It was a very tense hour. The crowd started to build with first graders rocking up after their early finish. Willy G was rock solid in defence and Noah played with a little more flamboyance, riding his luck to slay their opening bowler over third man for multiple boundaries to bring up the win!

Mike Pawley Oval has never seen so many people packed in its tiny change room for a victory song. You could finish the season there and be happy, but there was still work to do.

A couple of clinical wins in the last two rounds set up the Minor premiership for the second year running.

Our Qualifying final against Sydney Uni and Semi final against Gordon were good all round performances, highlight by Reuben Kapoor's 131 in the QF and Kai Croft taking 8 of Gordon's 20 wickets.

This set us up for a Grand Final with Parramatta who had, like us, dominated the competition all year. The weather was good and the plan was to bat as long as possible. Late changes with Second grade's SF loss and some tough decisions to make. Reiley Dunlop and Myles Kapoor came back into the 11 and both didn't disappoint. Parramatta bowled very well but our batters were up to the task with great discipline to bat Parramatta out of the game with Myles Kapoor notching up his first grade hundred.





Our bowling group has been phenomenal all year, and it didn't matter who I gave the ball to, the talent and consistency was always well above 5th grade standard. We had two of the quickest in the comp in Julian Osbourne and Chris Halloran and a plethora of seamers with consistency, swing and seam to build pressure and take wickets in Jordan Brewster, Kai Croft, Luke Watts and Will Matheson as well as many other all-rounders.

I thoroughly enjoyed this season and it was great to see the improvement in all players throughout the year. These improvements are obviously due to the big efforts of the players themselves but also thanks to Roy and our fabulous team of coaches, and a massive thanks to legend Doug McGrath. His contribution and efforts in assisting 5th grade and mentoring these young men has been invaluable. Doug is a massive asset to me at training and on game day.

I was also lucky to have other leaders in the playing group like Reiley Dunlop, Chris Halloran and Jordan Brewster. Special thanks to Reiley who captained the team for a few rounds in my absence.

David Gainsford does a mountain of work for the Club and took on the Chairman of Selectors role when Michael Visser departed. He was a massive help to me in finding players and liaising with Kev Davies and Chris Melville at Warringah Shires when we were short. Our pathway program is the envy of many clubs so thanks to Kev, Gains and Chris to help maintain the smooth transition of players and ensure our new players are all ready for the step up into 5th grade.

The following players enjoyed 5 or more games in 5th grade this season.

Jack Melchiore. Jack is proof that hard work and patience pays off. He spent the whole of last season hitting balls when ankle and foot injuries prevented him from running and playing matches. His attendance at training was still one of the highest in the club. His three hundreds were all red. Opposition teams just could not get him out. His discipline and patience will see him score runs in higher grades as well. He also took some freakish catches in gully and slips. Great season scoring 471 runs at an average of 94. Amazing.

Reiley Dunlop. Reiley scored almost 300 runs in 5's this year and did his job as a bat but offers so much more. With a few good young keepers coming into the club, Reiley selflessly offered to stand aside from keeping duties and applied his usual work ethic to improve his

fielding and general ground speed, and the difference in a few months was really noticeable. Reiley has been one of the leaders in this team for a few years now. He captained the few games I missed and like last year, the team always wins when he is leading. His energy and enthusiasm are the backbone that drove the team forward throughout the year.

Julian Osbourne. Jules was one of the new kids on the block and stood up to be noticed. He was our leading wicket taker with 39 wickets. He took wickets in every match including a 7 wicket haul against Fairfield. He was fast and consistent. His fast inswinging yorker was too quick for many 5th graders but his slower ball probably got more wickets and I am struggling to recall a batter who actually picked it.

Reuben Kapoor. After completing his HSC, Reuben played a couple of games in Shires before getting an opportunity in 5's which he took with both hands. I wasn't there but I am told his 115 off 108 balls against Campbelltown-Camden was all class and included shots to all parts of the ground. From here he didn't look back, getting a few starts and another hundred in the QF. He also showed his talent with the gloves forcing his way into the keeping spot with tough competition.

Ollie Melville. Ollie relished the opportunity to bat higher in the order this year. In 5's, he scored over 30 in 6 of his 8 innings – great discipline and focus to see off the new ball and get through the hard stuff. His next challenge is to convert these into big hundreds. He scored 573 runs across all grades without scoring a ton. This is a great effort and a truly consistent year to build on and a great reward for work done to date.

Kai Croft. Kai made an immediate impact when he joined us this year scoring 120* on debut. While he didn't have any other big scores, he did have a few starts and scored a valuable 49 in the GF. But Kai made great contributions with the ball as well taking 21 wickets at 12.48 in 9 matches including two 5 fa's. He is quicker than batters expect, and his consistent outswinger will help him move up the grades.

Chris Halloran. Chris did a mountain of work in the gym to get his body right for this season after a few injuries last season and it gave him an extra yard of pace as well. With this strength and more bowling volume he will quickly get back to what he is capable of. He showed glimpses this year with two 4 fa's. Not many opportunities with the bat but his work ethic will reap rewards soon. A great help with young bowlers as well.





Jordan Brewster. Jordy brought a few years of grade experience to our mostly young bowling line up. He seemed a bit rusty in pre-season and I honestly wasn't sure how he would go. But he worked hard and steadily improved throughout the year. He was at his best when he didn't try to bowl too fast and just focused on bowling full and straight. He did that against Bankstown taking 4/23 on a flattish wicket. He wouldn't be happy with his batting scores, but the talent is there. Batting lower than he is used to probably also didn't help, but such was the talent in our top order this year.

Luke Watts. Luke is another of our all-rounders of the future. He started the season well with 61* in Round 1 and 78 in 4's. He showed a great temperament in these innings but wasn't always able to replicate these. It can be hard opening up with the occasional unplayable delivery, but he got out between 10-30 eight times so needs to work hard on getting through that next stage. He is however also a talented bowler. While returning from injury he was limited to small spells but was able to take 4 wickets in the second innings against Randy-Petes to help us to the outright win.

Will Matheson. Will didn't start the season as expected. He went wickless in the first two matches but beat the bat numerous times and had a couple of catches dropped off his bowling. He put a lot of pressure on himself early but he started to relax into his work and by Round 6 was starting to bowl really well. Unfortunately his back started to give him some pain and his season ended prematurely with injury. He has a lot of talent with the bat and can score quickly. His 28 off 18 against Campbelltown was proof of that. Another talented all-rounder who could easily bat higher.

Lukas Overhoff. Lukas had a great season scoring over 600 runs in all cricket. This included many consistent starts and Lukas is certainly capable of turning these starts into bigger scores. In Manly 5's he averaged 38 with the bat, so is definitely ready to play this level. Just a shame I couldn't find room for him in our finals team when all first-class players came back, but Lukas is one of our stars of the future. He was so calm under pressure in his Green Shield captaincy to take them to the Premiership.

Jack Donnan. Jack had a solid start to the season with three 40s in the first four rounds, but it just shows how tough the competition was for batting spots this year as a form slump in the middle of the season saw him eventually dropped to Shires. He is much better than that though and any other year would have kept his

spot in 5's. Great to see him getting a few more overs with his offies as well. Keep working hard Jack, the results will come.

Liam Dinan. Liam had a great pre-season and came into Round 1 in form earning a spot in 3's. Unfortunately, he found ways to get out all year and his preference to play as a bat when others around him were scoring runs meant that I had the hard decision to rest Liam for the finals when players came back. His bowling however is always on the money. If Manly wasn't so strong this year he would have played a leading role in this team.

Oscar Lucius. Oscar's scores with the bat this year are not a good reflection on his ability or his attitude nor his contribution to the team. He is a valuable team member in any team and always provides a positive aura. I was lucky to have so many great keepers playing 5's throughout year and Oscar has shown he is much better than 5's in that respect.

There were also players who played less than 5 games in 5th grade this year, but despite only playing a few games they all made a valued contribution to 5th grade this season. These players are: Jake Hutchings, Keelan Mendel, Myles Kapoor, Raj Ganeshraj, Brodie McDowell, Ryan Bishop-Perrett, Preston Lee, Josh Wigney, Jack Ritchie, Will Gustafson, Noah Vumbaca, Shivani Mehta, Matt Evans, Beau Kelley, Kieran Smith, Lachlan Trewartha, Ed Burgess, Robbie Tipton, Harry Kershler, Zach Buchanan, Oliver Brincat, Harley Cruickshank, Oliver Goldsworthy, Flynn Pavely and Matthew Melville.

The energy and spirit of the team throughout the year made it a pleasure to be captain and I am very grateful for the effort, support and enthusiasm of the players, coaches, sponsors and supporters. Special thanks to Frase, Steve, Gains and the whole Board. The Club's success is largely thanks to your huge efforts behind the scenes.

Congratulations to all the other captains on a successful year with special mention to Parko, Sal and Lukas and their teams for their Premierships and also to everyone involved for a great 2023/24 season.

Looking forward to trying to defend the Premiership next year already.

Simon Waddington 5th Grade Captain 2023/24





5th Grade Batting Statistics

Position	Name	Matches	Inn	N/O	100 s	50 s	HS	Runs	Avg	Ct/St
1	Jack Melchiore	8	9	4	3	0	140*	471	94.20	5
2	Reuben Kapoor	10	9	1	2	0	131*	367	45.88	10/4
3	Oliver Melville	8	8	1	0	4	88	356	50.86	1
4	Reiley Dunlop	15	16	1	0	3	76	298	19.87	10
5	Kai Croft	11	9	2	1	0	120*	271	38.71	2
6	Luke Watts	12	12	2	0	1	61*	200	20.00	4
7	Lukas Overhoff	9	6	1	0	1	75	190	38.00	1
8	Myles Kapoor	2	2	0	1	1	127	181	90.50	0
9	Brodie McDowell	4	2	1	1	0	134*	173	173.00	0/1
10	Simon Waddington	15	9	1	0	0	42	147	18.38	10
11	Jack Donnan	8	8	1	0	0	48	114	16.29	0
12	Jake Hutchings	4	5	2	0	1	58	113	37.67	1
13	Will Matheson	10	7	2	0	0	34	100	20.00	4
14	Keelan Mendel	4	4	1	0	0	45*	97	32.33	0
15	Jordan Brewster	17	9	3	0	0	16*	73	12.17	5
16	Chris Halloran	13	8	3	0	0	36	72	14.40	7
17	Preston Lee	4	3	0	0	0	27	70	23.33	0
18	Oscar Lucius	7	5	0	0	0	32	65	13.00	5
19	Joshua Wigney	2	1	1	0	0	46*	46	N/A	2
20	Jack Ritchie	1	1	0	0	0	42	42	42.00	0
21	Liam Dinan	7	5	0	0	0	13	38	7.60	0
22	Lachlan Trewartha	1	1	0	0	0	29	29	29.00	0
23	Noah Vumbaca	1	1	1	0	0	27*	27	N/A	1
24	Edward Burgess	1	1	0	0	0	27	27	27.00	0
25	Julian Osbourne	13	5	3	0	0	11*	22	11.00	3
26	Matthew Evans	3	3	1	0	0	12*	21	10.50	0
27	Kieran Smith	2	1	0	0	0	18	18	18.00	2
28	Beau Kelley	3	1	1	0	0	16*	16	N/A	0
29	Raja Ganeshraj	4	2	1	0	0	9	10	10.00	0
30	Shivani Mehta	1	1	0	0	0	7	7	7.00	0
31	Will Gustafson	1	1	1	0	0	5*	5	N/A	2
32	Oliver Goldsworthy	1	1	1	0	0	4*	4	N/A	0
33	Harley Cruickshank	1	1	0	0	0	2	2	2.00	0









5th Grade Bowling Statistics

Position	Name	Matches	Overs	Mdns	Runs	Wkts	Avg	5 WI	BB
1	Julian Osbourne	13	138.5	38	303	39	7.77	1	7 for 42
2	Kai Croft	11	79.3	14	262	21	12.48	2	5 for 10
3	Chris Halloran	13	122	33	334	20	16.70	0	4 for 15
4	Jordan Brewster	17	163.4	29	538	17	31.65	0	4 for 23
5	Will Matheson	10	70.5	15	281	12	23.42	0	3 for 26
6	Raja Ganeshraj	4	36	17	59	11	5.36	1	6 for 26
7	Simon Waddington	15	73	17	231	10	23.10	0	2 for 19
8	Luke Watts	12	25.2	2	94	8	11.75	0	4 for 25
9	Beau Kelley	3	30	5	124	5	24.80	0	3 for 32
10	Keelan Mendel	4	10	2	38	4	9.50	0	3 for 10
11	Ryan Bishop-Perrett	2	22	4	62	4	15.50	0	2 for 12
12	Liam Dinan	7	27.3	4	62	4	15.50	0	2 for 25
13	Jack Donnan	8	35	8	86	4	21.50	0	2 for 40
14	Jake Hutchings	4	4.3	2	7	3	2.33	0	3 for 2
15	Zachary Buchanan	1	6	3	8	3	2.67	0	3 for 8
16	Lukas Overhoff	9	14	3	40	3	13.33	0	2 for 40
17	Preston Lee	4	13	2	46	3	15.33	0	2 for 18
18	Oliver Melville	8	23	6	57	3	19.00	0	2 for 19
19	Shivani Mehta	1	6	3	8	2	4.00	0	2 for 8
20	Joshua Wigney	2	19	6	36	2	18.00	0	2 for 7
21	Matthew Evans	3	12	0	55	2	27.50	0	1 for 14
22	Harry Kershler	1	2	0	6	1	6.00	0	1 for 6
23	Flynn Pavely	1	5	1	16	1	16.00	0	1 for 16
24	Noah Vumbaca	1	4	1	17	1	17.00	0	1 for 17
25	Robbie Tipton	1	5	0	17	1	17.00	0	1 for 17
26	Harley Cruickshank	1	7	0	30	1	30.00	0	1 for 30
27	Myles Kapoor	2	7	0	39	1	39.00	0	1 for 39
28	Kieran Smith	2	18	0	62	1	62.00	0	1 for 41
29	Jack Melchiore	8	1	0	1	0	N/A	0	0 for 1
30	Will Gustafson	1	3	1	12	0	N/A	0	0 for 12
31	Oliver Goldsworthy	1	3	0	18	0	N/A	0	0 for 18
32	Edward Burgess	1	3	0	20	0	N/A	0	0 for 20
33	Matthew Melville	1	7	0	33	0	N/A	0	0 for 33







Poidevin-Gray Report

Ladder	Team	Р	wo	W1	D	L1	LO	Wkts Lost	Runs For	Wkts Taken	Runs Agst	Points
1 st conf.	Manly-Warringah	5	0	4	0	1	0	45	954	48	757	25

Another what could have been season for PGs as the team presented one of their most well-rounded squads in recent memory. Congratulations firstly to North Sydney who were crowned Premiers of the PGs competition.

The Tahs started off the campaign shakily with a narrow loss to Sutherland before stringing together some consistent performances, including defeating eventual competition victors North Sydney. There were multiple performers throughout the season with special mentions to Akshay Joseph, Evan Dunnachie and Bertie Foreman who were influential in the majority of our games. The team continued to develop throughout the season, our best performance coming against Randwick-Petersham at Petersham Oval.

Unfortunately, we had one of our weakest days when it mattered most. Our Quarter final loss to Randwick-Petersham at home was an identical result to last year. Whilst there are many positives to take from the year it must be acknowledged the level of disappointment in the dressing room with the knowledge we had beaten Randwick-Petersham earlier in the season, and then for North Sydney, who we had also beaten, to win the competition was further salt in the wounds. Luckily the majority of the squad gets another crack with the side once again looking young and on the up for next year.

I would like to take the time to thank coaches Aidan Baker, Roy Vumbaca, Ahillen Beadle, and manager Will Gustafson for their ongoing efforts, as well as Jono Seward for his scoring assistance all season.

Onto the playing group. The following players featured in at least 4 fixtures for PGs this season.

Andrew Boulton. It was great to see Andrew back in the team this year after having had an injury-riddled 18 months of cricket. Andrew once again proved his class showing signs of his best form in multiple innings. The hope for Andrew now is that once he gains confidence in his body, he will be a future leader of the group with both bat and ball.

Josh Cooper. Often the "Mr Fix It" of the side this year. Josh thinks heavily about the game and provides unique solutions to problems. This year Josh provided key cameos with the bat, bowled some crucial pressure overs and was energetic in the field. Over the next 2 years, Josh will be given the ability to feature more decisively with both bat and ball.

Kai Croft. Debuting at the club this year, Kai showcased value with bat and ball. There is no doubt that as Kai continues to grow in confidence, and gains more experience in the competition, his decision-making and confidence will give him the ability to have a massive influence on matches. Kai possesses the ability to bat in the top order and take the new ball, and I hope as his game develops that he will be able to fulfil his potential.

Roop Dhillon. Already well established as a top-line leg spinner in the competition and within Sydney Grade cricket, Roop this year was given the opportunity to show what he had with the bat. The young all-rounder opened the batting and played a role with the ball throughout our campaign. His results in our PGs campaign also provided him the opportunity to open the batting in Second grade. With Roop still having 3 years left in the competition, next year will provide him with the opportunity and confidence to dominate, a role he no doubt can fill.

Evan Dunnachie. Evan's influence in the competition cannot be understated. Evan takes key wickets and scores valuable runs, continually bolstering our scores at the back end of innings. He is one of the best finishers in the club and a consistent boundary-finder. Evan's development with the bat specifically will no doubt see him rise through the club as a batting all-rounder.

Bertie Foreman. Obviously the class player of the First grade side this year having travelled from the UK, Bertie filled the massive hole left by Joel Davies who missed the majority of the PGs campaign through rep commitments. A class player with bat, ball and in the field, Bertie was vital to the campaign. Not only was he valuable due to his on-field performances, but Bertie





also co-captained the side on the field. His professional experience provides a more well-rounded view on the game and overall tactics.

Akshay Joseph. The revelation of our batting line-up. The highly touted Canberran provided stability in our top order as he led the way in building the majority of our innings. Akshay also performed well back home in the ACT and was provided the opportunity to play in the ACT Second XI. Akshay no doubt is a star batsman of the future, and we hope he can continue to build his career at Manly through PGs and higher grades as well.

Josh Lawson. The future leader of our bowling attack, Josh was one of the most improved players at the club this year and this transferred into PGs. Josh showcased skill with the new and old ball, and the PGs format provided him with a chance to work on his change-ups and challenge himself outside of grade cricket. There is no doubt that Josh is on an upward spiral and the team is looking forward to him taking the next step as the leader of the attack as he aspires to bigger and better things on both Saturdays and Sundays.

Brodie McDowell. Another debutant for the side this year. Brodie is an excellent hands-on keeper. His solid grade performances early in the season granted him the chance to play multiple games and he showcased glimpses of his ability. The excitement for Brodie will be

to see him develop in confidence in the competition both with the gloves and with the bat, which I'm sure with his work ethic is highly likely.

Lachie Trewartha. A high-quality spinner, Lachie was ever reliable with the ball and despite a slightly interrupted campaign due to injury, was still one of the key members in balancing the side's spin-heavy bowling attack. He tied down an end regularly and bowled numerous pressure overs. Lachie has been a mainstay within the team over the last 5 years and will be extremely hard to replace.

Important to acknowledge that it takes a squad for all of this to be possible, with Ollie Melville, Oscar Lucius, Keelan Mendel, Nick Kent and Preston Lee all featuring and playing a role at various stages, while Will Skinner and George Cumming were also valuable members of the extended squad.

Congratulations to Evan, Ollie, Lachie and Oscar on their PGs careers that have now spanned as much as 5 years. Onwards and upwards for the majority of the squad, but a missed opportunity to break the long-awaited PGs duck. Til next year.

Josh Seward Poidevin-Gray Captain 2023/24







Poidevin-Gray Batting Statistics

Position	Name	Matches	Inn	N/O	100 s	50 s	HS	Runs	Avg	Ct/St
1	Evan Dunnachie	6	6	2	0	1	71	177	44.25	1
2	Akshay Joseph	3	3	0	0	2	88	154	51.33	2
3	Josh Seward	6	6	0	0	0	46	134	22.33	2
4	Josh Cooper	5	5	0	0	0	28	116	23.20	1
5	Bertie Foreman	5	5	0	0	0	41	108	21.60	5
6	Kai Croft	5	5	1	0	0	35	104	26.00	1
7	Andrew Boulton	5	5	0	0	1	55	100	20.00	0
8	Roop Dhillon	7	7	0	0	0	23	64	9.12	4
9	Preston Lee	2	2	0	0	0	31	40	20.00	0
10	Will Skinner	1	1	0	0	0	33	33	33.00	1
11	Joel Davies	2	2	0	0	0	24	29	14.50	2
12	Joshua Lawson	6	4	3	0	0	9*	13	13.00	0
13	Oliver Melville	5	1	0	0	0	10	10	10.00	2
14	Lachlan Trewartha	4	3	1	0	0	7	10	5.00	0
15	Oscar Lucius	3	2	0	0	0	7	9	4.50	5
16	Brodie McDowell	5	4	1	0	0	2	3	1.00	3
17	Keelan Mendel	6	3	0	0	0	1	1	0.33	1

Poidevin-Gray Bowling Statistics

Position	Name	Matches	Overs	Mdns	Runs	Wkts	Avg	5 WI	BB
1	Josh Seward	6	47	2	207	13	15.92	1	5 for 27
2	Roop Dhillon	7	49	5	197	10	19.70	1	5 for 49
3	Bertie Foreman	5	47.5	4	146	9	16.22	0	3 for 12
4	Evan Dunnachie	6	25	1	127	7	18.14	0	3 for 27
5	Joshua Lawson	6	33.5	4	114	6	19.00	0	3 for 28
6	Joel Davies	2	13.5	2	30	3	10.00	0	3 for 16
7	Will Skinner	1	8	1	29	2	14.50	0	2 for 29
8	Kai Croft	5	17	1	75	2	37.50	0	1 for 23
9	Lachlan Trewartha	4	19	1	78	2	39.00	0	1 for 10
10	Josh Cooper	5	8	0	39	1	39.00	0	1 for 28
11	Keelan Mendel	6	1	0	5	0	N/A	0	0 for 5







Green Shield Report

Ladder	Team	Р	wo	W1	D	L1	LO	Wkts Lost	Runs For	Wkts Taken	Runs Agst	Points
3 rd	Manly-Warringah	7	0	5	1	1	0	35	929	53	804	32

The 2023/24 Manly Green Shield team was selected and from the beginning the coaches noted it was a very solid team with strengths in all areas and a group of young men who enjoyed each other's company and worked hard together. The results justified the confidence of the coaches, and the squad ultimately achieved its cricketing highlight — it really doesn't get much better than winning the most renowned U16 competition in Australia with your best mates, and to do it in front of a packed home crowd at Manly Oval was truly something special.

Greenies is a very short season and whilst blessed with reasonably decent weather, it took a while for the team to show their true colours, with 1 win, 1 loss and 1 wash-out in the first 3 games. We couldn't afford another loss if we were to make finals, so the return from Christmas marked a turning point, going undefeated in the next seven games, which were played over a 2 week period. It was an intense few weeks, with great commitment from the team and supporters during some very tight games.

The finals campaign was dominant as the team played against Western Suburbs, Gordon and Parramatta with some brilliant individual performances. The Grand Final against Paramatta was always going to be tight, given the cohort in that team had been rivals of ours across all of junior reps. Batting first and posting a reasonable score of 218, the bowlers then continued to shine, supported by tight fielding on the sleek and fast running Manly Oval. The fall of the Parramatta captain's wicket was significant as it halted the run scoring, before a timely 5 wicket haul from Bill Martin and a great team effort closed out the occasion in style.

There are many benefits of the intense Green Shield tournament; great grounds, good quality umpires and plenty of support through the summer holiday period. The biggest benefit however is having the guidance and motivation of Kev Davies, who has coached Greenies for a couple of years now, and all have benefited from his coaching, particularly his approach to cricket and the mindset to enjoy it along the way. With the capable

support of assistant coaches Josh Seward and Bertie Foreman, who both passed on plenty of cricket knowledge and a positive influence, the team were set for success from the start. Henry Lucius was a very efficient and organised team manager who kept us all informed and on track. The team share their thanks to each of you for supporting us all and creating such a memorable summer of cricket.

The squad of 15 trained and supported each other during this intense 10 week tournament and were focused on the team outcome, acknowledging rotations were required through the scheduled games and this was done so with good spirit. All players contributed, all players had their ups and downs and the success was built on the strong foundation across the squad. Each player in the squad drove the team to success, on game day and at training.

Myles Kapoor. Myles' all-round skills were on show through the tournament, however it was with the bat that he really excelled, totalling 355 runs through the short form tournament, sometimes single-handedly bringing the team back into the game. The placement of shots showed his dedication and study of the game, well-rehearsed and well prepared for each game. He also had success with the ball, taking 7 wickets with his left arm orthos.

Harry Kershler. New to the squad and the Manly camp, Harry fitted in seamlessly and displayed his bowling strength as well as his all-round adaptability, as he moved up to open the batting for the final four games. Harry is a left arm leg spinner, picking up 13 wickets in 9 games. As a younger aged player, he stood his ground and displayed commitment and flexibility.

Julian Osbourne. The 2023/24 season has been the best to date for Julian, who has built his reputation as a leading bowler. Dominant performances across the season as a whole, and in Green Shield particularly, as a result he was the leading wicket taker of Green Shield by 8 wickets, mixing up his speed with an unplayable slower ball. A strong athlete in the field as well, Julian





brought the energy with his intense warmups, additionally, a huge contribution to the fines tally.

Matthew Melville. Matthew was an all-rounder taking on the position batting at 5 with solid contributions. As vice-captain, his knowledge and experience of the game and opposition players was valuable. Also a trusty off spinner, reliable and consistent, he could land it on a handkerchief. Matthew was also responsible for some of the most memorable catches of the season, patrolling the key positions at mid-wicket and cover.

Sam Roche. Sam had a strong Greenies campaign bowling with great consistency, bringing his best with the new ball each time. Sam built pressure right from the start with his precision, unsettling many opposition batters. In the 3 finals games Sam bowled 21 overs of class, most notably in the Semi final against Gordon where he stepped up and took 3 key wickets leading the attack and giving us a great opportunity to win.

Kai Dalli. Kai joined the Manly squad from the coast and settled well into the team, beginning as an opening batter with solid ball-striking capability. Kai scored an important and quickfire 92 in the Quarter final batting at 5. He could do it all with the bat, and stepped up when the team needed him most. Also was a great asset and balance to the team dynamics with a mature understanding of the game.

Bill Martin. On the 28th of January, Bill Martin became the man of the moment. He had an incredible season in Green Shield, playing a key role with the bat, as well as his 12 wickets of brilliant seam bowling. Nobody knows how but he could get a 30 over old white ball to move like a fresh duke. If you haven't heard yet, he got 5 wickets in the Grand Final, cleaning up the Parramatta side with an iconic spell, ending the game with a perfect yorker to rapturous cheers from the home crowd.

Fraser Pandit. Also known as "Fridge" because of his esky that he brought to every game to share with the boys, Fraser had an elegant and successful Green Shield campaign. The steady opener had a vital role in the team, going through highs and lows. He battled strongly against the new ball with class and a flawless technique. Fraser was also an absolute weapon in the field.

Miles Milliner. The youngest member of the Greenies squad, Miles by tradition had the responsibility of looking after a Shrek toy, which he did not do particularly well! But he was a freak of a batsman with a stunning 76 in the Grand Final, the top scorer of the

match. Teams were scared of this man coming in at 6, he could completely take the game away, regularly hitting massive sixes, and he really turned it up for the Semi and Grand Final.

Harry McCracken. Harry has been a key spinner among this group for years through junior reps, and in Greenies, he showed what he was all about. He was turning them square on any pitch, in any situation, in any conditions. Maybe his most impactful & significant game was against St George at Hurstville Oval, a match winning 43 off 28 took our total from 160 to 222, truly something special demonstrating his all-round talent.

Caleb Conners. Caleb brought excellent knowledge and skill as a cricketer, and was a great team man, crucial towards the team's ultimate success. With the flexibility to bat in a number of positions, Caleb was also an absolute weapon with the gloves throughout the Green Shield season. He took every catch off the spinners and was always in control of every situation.

Angus Greenland. Gussy brought so much fun to the Green Shield season, both on and off the field. He was making people laugh and feel comfortable which is something very necessary in what was an intense, high pressure competition. Gus was also excellent with the gloves with very few chances going down, he was the man all bowlers wanted to see behind the stumps.

Lachlan Jurcevic. Lachie is a seam bowler that makes bowling fast look easy. He brought the vibes with his speaker and his chat both on and off the field. Additionally, in the Green Shield season, he had great control with the ball, with the ability to execute any plan at any time in the match, making him a great option to give the ball to towards the end of a game.

Thomas Walker. Playing an age up from the younger age group, Thomas slotted into the squad perfectly, becoming an important asset to the group, and making pace bowling look easy. The English seamer had moments of resemblance to Ollie Robinson and James Anderson in his Greenies campaign. Tall and fast, he put on a jolly good show for a young gun.

Thanks to all the boys, all the coaches and managers, thanks to all the parents, and thanks to Manly for being such a great club to represent. We were all extremely pleased to bring the trophy back after so many years.

Lukas Overhoff Green Shield Captain 2023/24





Green Shield Batting Statistics

Position	Name	Matches	Inn	N/O	100 s	50s	HS	Runs	Avg	Ct/St
1	Myles Kapoor	10	9	4	0	4	95*	355	71.00	5
2	Lukas Overhoff	10	7	0	0	2	96	240	34.29	9
3	Kai Dalli	10	8	0	0	1	92	166	20.75	1
4	Miles Milliner	10	7	0	0	1	76	165	23.57	1
5	Fraser Pandit	10	9	2	0	2	59*	146	20.86	3
6	Matthew Melville	10	6	0	0	0	42	82	13.67	1
7	Bill Martin	9	6	1	0	0	29	73	14.60	2
8	Harry Kershler	10	6	2	0	0	24	64	16.00	5
9	Harry McCracken	8	4	2	0	0	43*	59	29.50	2
10	Sam Roche	10	5	1	0	0	11	28	7.00	3
11	Caleb Conners	6	4	1	0	0	13	27	9.00	9
12	Thomas Walker	5	1	0	0	0	14	14	14.00	0
13	Angus Greenland	6	1	1	0	0	9*	9	N/A	2/2
14	Julian Osbourne	10	1	1	0	0	0*	0	N/A	7
15	Lachlan Jurcevic	4	1	0	0	0	0	0	0.00	0

Green Shield Bowling Statistics

Position	Name	Matches	Overs	Mdns	Runs	Wkts	Avg	5 WI	BB
1	Julian Osbourne	10	76.4	5	248	22	11.27	1	5 for 16
2	Harry Kershler	10	74.5	9	223	13	17.15	0	4 for 17
3	Bill Martin	9	46.4	4	171	12	14.25	1	5 for 26
4	Myles Kapoor	10	51	6	157	7	22.43	0	2 for 25
5	Sam Roche	10	55.3	7	185	6	30.83	0	3 for 24
6	Harry McCracken	8	38	1	165	5	33.00	0	3 for 41
7	Lachlan Jurcevic	4	9.5	0	49	2	24.50	0	1 for 23
8	Matthew Melville	10	24	2	99	2	49.50	0	1 for 7
9	Thomas Walker	5	14	3	39	0	N/A	0	0 for 6







METAL ROOFING & CLADDING ROOF TILING & SLATING REPAIRS & MAINTENANCE GUTTERS & SPECIALIST ROOFING







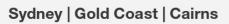


PROPERTY EXPERTS

OUR EXPERTISE

- + Tailored Insurance solutions specific to Corporate Commercial and Small to Medium Enterprise
- + Specialist in Property Portfolio & Risk

 Management with exclusive programs
 underwritten by Australia's largest insurers
- + Strategic policy placement ensuring CorpSure remain at the forefront in delivery of claims settlement
- + Personalised in house claims handling with experienced claims professionals



Head Office: Level 4, 50 Cavill Avenue

Surfers Paradise QLD 4217

P 1300 822 743
E info@corpsure.net.au
www.corpsure.net.au





Women's Head of Cricket Report

This was my second season as Head of Women's Cricket and what a year it was! I was very humbled to win the SCA Coach of the Year award, but more importantly to me was the success of the Club and all the people involved with the Women's program winning the Club Championship. It meant so much to all of us as a playing group and of course to the entire Club.

We set a goal at the start of the year to win the Club Championship, some thought maybe a little ambitious, but I thought why not aim high. Everyone bought into my enthusiasm and drive, and as a result we got all 4 teams into the Semi finals and 2 teams into Grand finals with one team, the mighty Third grade side, winning a Premiership!

But none of these achievements are ever possible unless you surround yourself with good people. My coaches were amazing, with Dom Wheeler doing a mighty job again with First grade who were defeated in the Semi final by a Sydney side who ultimately went on to win the comp. So close, especially winning the majority of their games in the latter part of the season.

Saskia Horley was our Captain and also a NSW Breakers player. She always led from the front and had a remarkable year being named First Grade Captain of the Year. Saskia was the epitome of a good leader, always willing to chat to the junior players, make time for everyone and always gave 100% in everything she did for us. Thank you Sas, as always, and an award well deserved.

We also picked up Ebony Hoskin who had a fantastic season as our opening bowler for First grade and also a WBBL Thunder player alongside Saskia. Lauren Kua was picked by Cricket NSW to be part of the First Grade team of the Year Merit XI. A fantastic recognition for our top order batter and vice captain.

In the team this year we also had one of our overseas players the very experienced Georgia Adams — an outstanding player with excellent pedigree (her father Chris Adams played for England). She added another level of experience to the team and scored 100 on debut in a remarkable knock. Unfortunately for us, but great for her, Georgia got picked to play for England A in New Zealand so had to leave us and missed out playing our Semi final game. Georgia was picked up by NSW and after some great performances was made

captain of NSW. A fantastic year for her and as a Club we are very proud. Georgia has also just committed to coming back next season!



Second grade was again coached by Mechelle Hare and captained by Renee Hough, who had been our Third grade captain for the last few seasons and deserved her promotion. The team did one better this year in getting to the Semi finals but couldn't quite get to the big dance the following week. Always a team with lots of player movements, but managed this year to have a nucleus of players who remained the constant. Lizzie Cambridge won many awards this year and was named Second Grade Player of the Year by Cricket NSW.

Our Brewer team was coached by Bill McLerie and captained by Sophie Lowry and managed by mum Liz Lowry who did a fantastic job keeping the team well informed as well as performing an array of duties on game day – thank you Liz. This team did a remarkable job in making the Grand Final and if not for an amazing knock by the Greater Hunter Coast player Caoimhe Bray, it might have been a little closer. Nevertheless, a few changes throughout the year the team did very well with the future of Manly Women's cricket looking very bright indeed.

Our Third grade team did all that was asked of them by coming first in the competition and then winning the Grand Final in amazing scenes at Balgowlah Oval. The Molyneux double of Coach and Captain, i.e. Simon and Sallie, had the team playing some fantastic cricket, only losing a couple of games all year. Congratulations must go to Sallie Molyneux who was named Third Grade Captain of the Year — a just reward for her great leadership. Also well done to Mia Waddington who had the previous season off due to travel and injury, and was named Player of the Grand Final.

We started the pre-season a little later than normal and I planned fitness sessions for the girls as much as we could weather depending for about 6 weeks. The First grade team plus a few other players had a productive weekend up in Newcastle for some team bonding time, a few games and some planning for the season ahead.





Our motto for the Club this year was "all in 100%". A combination of ideas from myself and my brilliant right hand man Matty White, which was designed to make sure we all thought about being one Club and working together and giving everything we possibly could each and every game.

Our teams as always were ably supported this year by a great team including Ross Denny who was our Chairman of Selectors again this year and also a Board member. Teams are selected with consultation from Captains and Coaches and this year for the first time we had many players to pick from and so sometimes selections were quite difficult. Ross had a weekly challenge on his hands and as always is outstanding in all he does, so thanks again Ross.

Other very important members of our team included my right hand man and coach for hire when someone was away — Matty White — who is always upbeat, positive and offered great extra fielding sessions going into the last portion of the year. Matty is a wealth of knowledge and during the year we had him give the teams some great talks on what it takes to be the best you can be. Something he and I firmly believe can make a difference in how people think and act. After all we are mentors to many of the players. Thank you Matty.

David Gainsford our Director of Cricket did his utmost to try and help at many of our sessions as a specialist bowling coach and had the players starting to think about bowling plans and more about game awareness. He is a busy man across the whole Club, but always found time to help us out with his words of wisdom. Thanks as always Gains. A special mention now goes to our exceptional assistant coaches without whom this year we wouldn't have got to where we did. They are Lachlan and Josh Coyte, Lachlan Kerr, Lachlan Trewartha and Oscar Lucius. All of them outstanding contributors every session and from all of us a big, big thank you to you all.

Every team also needs a Will Gustafson. Will once again was our net captain and did an outstanding job. He attends every training and then when he's not helping the men's side of the club manages to come to games on the Sunday to help out where he can there as well. He also won the President's Award this year — a much coveted award and it couldn't have gone to a better recipient!

Next for a big thank you are our Club Captains Sallie Molyneux and Emily Hatfield who again did a fine job keeping us up to date with all the social events, all the volunteer events, as well as the constant positive communication to the squad and being so approachable – PLUS winning and playing in the same Third grade team. Outstanding as always. Thank you Sallie and Emily.

I would also like to thank all our scorers, managers and volunteers who did an amazing job week in, week out — thank you all. Special mention also to our Board for their continued support of our Women's cricket program and the support they have given me. As I said last year nothing is ever a problem and as we all do, want to see this grow into the best Women's program in Sydney. This growth is also underpinned by the strong MWJCA junior girl's competitions. The future is looking bright with strong seasons from the Manly junior representative teams with the U13 Mollie Dive and U15 Margaret Peden teams both making finals.

I'd like to thank everyone else involved in our season this year. It was certainly the best season Manly Women's Cricket has had to date and the fact we have only been going for 7 seasons is a testament to all who have been involved, not only this year but in years gone by as well.

Thank you all and we are already looking forward to the 2024/25 season.

Duncan Kerr Head of Women's Cricket 2023/24





1st Grade Women's Report

Ladder	Team	Р	w	D	L	В	Overs Faced	Runs For	Overs Bowled	Runs Agst	Points
3 rd	Manly-Warringah	18	11	1	6	0	586.4	2744	608.1	2548	76

The 2023/24 season was one that the Manly Women's First Grade side was seeking to improve on last year's near miss of the finals. The first 6 rounds of the season started with T20's, coming out with 3 wins and 3 losses which was reasonable given the young and inexperienced side we had on the park due to our representative players being unavailable for the start of the season because of WBBL.

Leading up to the Christmas break, we were sitting just outside the top 4. After the long break, the girls knew that they had to dig in and create a consistent platform that would hoist them into the top part of the ladder to remain competitive with the other teams vying for the finals in early March. In the first 7 rounds back from Christmas, the team was undefeated with 6 wins and a washout which put us into 2nd place. Round 17 against St George-Sutherland was the top of the table clash with the winner most likely to become Minor premiers. St George batted first and were restricted to 132 in their 50 overs with the wickets shared amongst our bowlers. To their credit, St George bowled some excellent line and lengths, particularly early in their innings which made it difficult for us to find any sort of momentum. It came down to the final 5 overs where we required 15 runs. However, some outstanding fielding and bowling resulted in a win to St George. The following week however, the girls got back on the horse and smashed Campbelltown-Camden to end the regular season in 3rd position.

This set up a huge Semi final clash against Sydney at Drummoyne Oval. Sydney was successful on the day but nonetheless, it was a history making season for Manly, as well as the First Grade girls who made the finals for the first time ever in the Club's history.

I look forward to seeing how much improvement there is to come in the First Grade team as well as the Club overall on the Women's side as there is an abundance of talent coming through. I thoroughly enjoyed this season as I got to see how a Club can come together as one and support each other in the good, the bad, and the ugly. Onto bigger and better things next year!

It has been an outstanding season for all involved and I would like to thank our First Grade Coach Dom Wheeler for all his efforts throughout a very busy and stressful season. Additionally, thank you to all the volunteers who gave us generous amounts of time to make everyone's lives easier. Thank you to the Board, David Gainsford and Andrew Fraser for their consistent support of the Women's program as well as Duncan Kerr for all his time and effort.

The following players enjoyed 5 or more games in First Grade this season:

Lauren Kua. Loz had a very successful year, becoming our leading run scorer for the season. She showed on multiple occasions her ability to lead from the front with her powerful cricket shots through and over the field. She was also able to snag handy wickets when the team needed it as well as some direct hit runouts.

Georgia Adams. Gads was an exceptional overseas addition to our group. While providing great leadership to those young players coming through the ranks of the club, she also showcased her ability with bat and ball. Her handy off-spin resulted in increased pressure on the opposition and her positive batting demeanour allowed her to consistently hit runs for us.

Kristie Crawford. Crawf is one of the most underrated players in grade cricket. Her ability to consistently make the batter play made it very difficult for the opposition to score from. Her competitive nature was second to none, which in turn set a great example for other players to follow, especially in times when it felt like our backs were against the wall.

Anisha Dissanayake. Nish was another handy overseas player for First Grade. While only playing the 5 games, she definitely made a great impact on the season. Her crafty leg-spin challenged the opposition and her energy in the field lifted the spirits of all around her.

Eliza Henry. Eliza is a well improved player who is learning the craft of off-spin. She is one of the many young talented players that Manly fortunately has. I





have seen her batting come a long way this year, with multiple occasions where the team has been in trouble and she has remained composed and constructed a great innings. She is an absolute jet in the field and stopped many runs that not many others would have even got close to. I look forward to seeing where Eliza can go in her career by refining some of her off-spin bowling and continuing to apply herself with the bat.

Alana Horsfall. Alana is one of the Club's upcoming stars. She displayed great maturity when she came to the crease in situations that required a level head. Her ability to rotate the strike and keep the scoreboard moving forward was a highlight of her batting this season. In addition, while not keeping for First Grade, her efforts on the boundary week in week out were exceptional and didn't go unnoticed.

Ebony Hoskin. Saucey was exceptional this year. Our leading wicket-taker. She played a key role in setting the tone by opening the bowling, which on multiple occasions resulted in top order collapses for the opposition. She brings such a positive energy to the environment and is not afraid to make a fool out of herself, making those around her feel very comfortable. In addition, I have seen her batting come on leaps and bounds ahead of where she was in the winter. It has been great to see her grow in self-confidence and this resulted in positive outcomes at club and state level.

Annabel Hutt. Annie had a challenging start to the year with limited opportunity. Even with this, Annie still continued to support all of her teammates each week and always looked to improve at training. I look forward to seeing where Annie goes in her Manly career.

Laura Judson. Laura is another talented player that has come through the Manly pathway. She has shown glimpses of brilliance with the ball in particular and showed this when she had the opportunity in Second Grade. Laura is an exciting talent that is still yet to completely show NSW Premier Cricket was sort of player she is, and I look forward to seeing this.

Katie Letcher. Katie was brilliant behind the stumps this year, with plenty of highlights. The part that impressed me the most was her ability to make such a great contribution with the bat. This has been an area that Katie has worked on, and it showed the hard work that she had been putting in. She was able to frequently hit

multiple boundaries within her first 10 balls which only carried the momentum towards Manly, a great asset to the First Grade team.

Chelsea McLerie. Chels has been one of the most improved from last season. Her bowling confidence has been amazing to see and she is reaping the rewards as well. Her discipline to hit her line and length allowed us to maintain pressure and even if Chels didn't get wickets, they came from the other end. I can only see Chels getting better and becoming a stalwart for Manly First Grade for many years to come.

Shivani Mehta. Shiv had another good season with Manly, starting the year in great form. She remained composed in the T20 part of the season by rotating strike and finding the boundary. Another part of Shiv's game is the ability for her to get up and down the wicket very quickly, which allowed her to take advantage of the opposition's poor boundary fielders. Also the most athletic fielder in the entire Club!

Hannah Moss. Mossy is one of Manly's top emerging talents. From the moment she debuted for the First Grade side, she took the opportunity with both hands, in particular with the ball. Her ability to continuously attack the stumps was a highlight, especially when the pressure was on to perform. She was a bowler that the captain could look to straight away. I look forward to seeing her evolve her bowling craft as well as develop her batting style in order to climb up the order.

Mia Phelps. Mia was First Grade's opening bowler, and while she doesn't send down rockets, it is all about consistency. On multiple occasions, Mia was able to shift the momentum Manly's way early in the innings by claiming a wicket or creating great pressure for other bowlers. Her dedication to travel from Canberra most weekends, shows her commitment to the Club.

Isabella Zovi. Bella is another up and coming talent at Manly. Bella's work ethic is great and she is always looking to improve. It was great to have Bella involved in the First Grade set-up as she was able to improve from a technical as well as tactical side of things. I look forward to seeing where Bella can go with her cricket given that she has so much natural talent.

Saskia Horley 1st Grade Captain 2023/24





1st Grade Women's Batting Statistics

Position	Name	Matches	Inn	N/O	100 s	50 s	HS	Runs	Avg	Ct/St
1	Lauren Kua	17	16	2	1	5	108	631	45.07	4
2	Saskia Horley	11	10	3	0	4	99*	400	57.14	4
3	Shivani Mehta	12	11	2	0	4	88	388	43.11	11
4	Eliza Henry	18	16	2	0	0	46	214	15.29	3
5	Georgia Adams	7	4	1	1	0	109*	171	57.00	4
6	Alana Horsfall	11	9	1	0	0	31	158	19.75	2/2
7	Katie Letcher	17	13	3	0	0	28	151	15.10	14/5
8	Lara Graham	10	10	2	0	0	35	126	15.75	2
9	Elizabeth Cambridge	4	4	1	0	0	25*	75	25.00	0
10	Isabella Zovi	9	6	2	0	0	40	59	14.75	1
11	Ebony Hoskin	13	6	3	0	0	25*	42	14.00	6
12	Kristie Crawford	17	7	2	0	0	11	40	8.00	4
13	Hannah Moss	5	3	1	0	0	11	21	10.50	2
14	Annabel Hutt	10	5	2	0	0	11	19	6.33	3
15	Laura Judson	6	6	2	0	0	8*	14	3.50	0
16	Chelsea McLerie	14	4	1	0	0	6*	12	4.00	2
17	Emily Horstead	3	1	0	0	0	11	11	11.00	1
18	Mia Phelps	12	3	2	0	0	4*	9	9.00	1
19	Gabby Dunnage	1	1	0	0	0	7	7	7.00	0
20	Anisha Dissanayake	5	1	0	0	0	3	3	3.00	0
21	Molly Kidd	4	1	0	0	0	2	2	2.00	0







1st Grade Women's Bowling Statistics

Position	Name	Matches	Overs	Mdns	Runs	Wkts	Avg	5 WI	ВВ
1	Ebony Hoskin	13	93.4	11	321	28	11.46	2	5 for 36
2	Kristie Crawford	17	73	5	321	17	18.88	0	3 for 24
3	Chelsea McLerie	14	77.2	2	302	14	21.57	0	3 for 19
4	Mia Phelps	12	62	2	271	12	22.58	0	3 for 30
5	Eliza Henry	18	66.1	4	296	12	24.67	0	2 for 5
6	Lauren Kua	17	52	1	306	12	25.50	0	3 for 40
7	Georgia Adams	7	37	7	122	7	17.43	0	4 for 21
8	Lara Graham	10	37	0	231	5	46.20	0	3 for 21
9	Saskia Horley	11	43	8	154	4	38.50	0	2 for 22
10	Hannah Moss	5	24	3	83	3	27.67	0	2 for 18
11	Mia Nel	2	2	0	13	2	6.50	0	1 for 6
12	Samantha Bates	1	4	0	21	2	10.50	0	2 for 21
13	Shivani Mehta	12	4	2	5	1	5.00	0	1 for 5
14	Isabella Zovi	9	8	0	29	1	29.00	0	1 for 18
15	Molly Kidd	4	6	0	41	1	41.00	0	1 for 16
16	Anisha Dissanayake	5	9.5	0	65	1	65.00	0	1 for 6
17	Elizabeth Cambridge	4	1	0	8	0	N/A	0	0 for 8
18	Emily Horstead	3	2	0	16	0	N/A	0	0 for 16
19	Laura Judson	6	2	0	12	0	N/A	0	0 for 12
20	Annabel Hutt	10	12	0	110	0	N/A	0	0 for 8







2nd Grade Women's Report

Ladder	Team	Р	w	D	L	В	Overs Faced	Runs For	Overs Bowled	Runs Agst	Points
2 nd	Manly-Warringah	16	11	0	5	2	409.5	1708	494.3	1475	86

The Women's Second Grade side had an outstanding season in 2023/24, filled with some remarkable performances and team spirit. The team demonstrated significant growth, both individually and collectively, leading to several memorable victories. Our players showcased their skills and sportsmanship in every match, contributing to a season we can all be proud of.

We extend our heartfelt gratitude to our dedicated coaches and support staff. Mechelle Hare, our team coach, has been an incredible mentor, guiding our players with patience and expertise. Duncan Kerr, our Head of Women's Cricket, provided strategic insights that were crucial for our success. Matty White, our Assistant Coach, supported the team with unwavering enthusiasm. Special thanks to Louis Nel, our scorer, whose meticulous records kept us on track. We also appreciate the contributions of other players and coaches who stepped in to help throughout the season.

Elizabeth Cambridge. Lizzie was the top run-scorer of the team, amassing an impressive 495 runs @ 41.25 this season. Her consistent batting performances provided a solid foundation for the team regularly, while her ability to anchor the innings and build partnerships was crucial to our success. She is also a very handy off-spin bowler, becoming a crucial part of our bowling line up throughout the season.

Lara Hughes. Lara was our standout bowler, taking 27 wickets @ 8.48. Her ability to take crucial wickets at key moments was instrumental in our victories. Lara's precise and aggressive bowling style often left the opposition struggling to build momentum.

Stephanie Hughes. As our wicket-keeper, Steph displayed exceptional skills behind the stumps, taking an incredible 12 catches and 11 stumpings this year. Her sharp reflexes and quick decision-making led to several key dismissals. Steph's communication and leadership on the field were also invaluable to the team's performances.

Mia Nel. Mia contributed both as a batter and a spin bowler, showing versatility and commitment in her dual roles. Her ability to adapt to different match situations made her a valuable player in the line-up. Mia's consistent performances with the bat and her strategic spin bowling provided balance to the team.

Molly Kidd. Molly was a key bowler for our team, consistently delivering economical spells and taking important wickets when needed. Her disciplined bowling helped maintain pressure on the opposition. Molly's commitment to improving her skills was evident in her performances throughout the season.

Erica Sharma. Erica's bowling prowess added depth to our attack. She bowled with precision and control, often putting the opposition on the back foot. Erica's ability to swing the ball in late, resulted in 23 wickets @ 10.3, and her tactical approach made her a formidable bowler to face.

Brooke Frew. As both a batter and a bowler, Brooke provided the team with great flexibility. Her all-round abilities were crucial in balancing the team dynamics. Brooke's dedication and hard work were reflected in her consistent performances in both disciplines.

Gabby Dunnage. Gabby, our opening batter, set the tone for our innings with her aggressive and confident batting. Her performances were vital in giving us strong starts and building momentum. Gabby's fearless approach to the game and determination made her a standout player.

Laura Judson. Laura was a reliable bowler who consistently bowled tight lines, making it difficult for the opposition to score runs freely. Her accuracy and control were key in restricting the opposition's scoring. Laura's calm demeanour and focus under pressure were also assets to our team.

Emily Horstead. Emily's contributions as a batter and bowler made her a valuable all-rounder for the team. Her ability to perform in both disciplines added great balance to the side. Emily's enthusiasm and energy on the field were infectious and motivated her teammates.

Annabel Hutt. Annabel, as a batter, played several crucial innings for us, helping to stabilize the team's





batting order. Her technique and patience at the crease were instrumental in building a number of solid innings. Annie's positive attitude and resilience were exemplary for the team to look up to.

Hannah Moss. Hannah was another classy all-rounder for us this season, contributing with both bat and ball, and earning herself a well-deserved call up to First grade at the back end of the season.

Isabella Zovi. Isabella is a gritty batter with outstanding technique, who hates to give her wicket away. She provided great stability for us, playing many different roles for us with the bat this year.

As we reflect on this season, we should all be extremely proud of our achievements and the progress every single player has made this year. The hard work, dedication, and team spirit exhibited by everyone in Second grade has been truly inspiring. We look forward to building on this season's success and continuing to grow as a team in the years to come. Thank you to all the players, coaches, and supporters for making this season an unforgettable one. Here's to many more successful seasons ahead for Manly.

Renee Hough 2nd Grade Captain 2023/24







2nd Grade Women's Batting Statistics

Position	Name	Matches	Inn	N/O	100 s	50 s	HS	Runs	Avg	Ct/St
1	Elizabeth Cambridge	15	15	3	0	4	90	495	41.25	3
2	Mia Nel	14	11	5	0	0	48*	196	32.67	5
3	Gabby Dunnage	9	9	2	0	0	41	163	23.29	0
4	Hannah Moss	13	9	3	0	1	55*	141	23.50	3
5	Emily Horstead	11	9	0	0	0	37	137	15.22	0
6	Isabella Zovi	9	7	2	0	1	56	134	26.80	1
7	Annabel Hutt	9	6	1	0	0	30	74	14.80	3
8	Stephanie Hughes	16	6	2	0	0	25	57	14.25	12/11
9	Renee Hough	17	10	2	0	0	17*	57	7.13	2
10	Brooke Frew	10	7	2	0	0	27	53	10.60	0
11	Mia Waddington	1	1	0	0	0	25	25	25.00	1
12	Molly Kidd	13	7	2	0	0	13	24	4.80	2
13	Laura Judson	7	4	1	0	0	11*	19	6.33	1
14	Natalie Guyot	2	1	0	0	0	8	8	8.00	1
15	Lara Hughes	16	5	1	0	0	3	7	1.75	6
16	Erica Sharma	17	4	4	0	0	4*	6	N/A	6
17	Annabelle Croll	1	1	0	0	0	5	5	5.00	0
18	Darcey Whiteley	7	2	1	0	0	4*	4	4.00	0
19	Kaya Punter	2	1	0	0	0	3	3	3.00	0
20	Sienna James	1	1	0	0	0	1	1	1.00	0
21	Olivia Champion	1	1	1	0	0	1*	1	N/A	0









2nd Grade Women's Bowling Statistics

Position	Name	Matches	Overs	Mdns	Runs	Wkts	Avg	5 WI	ВВ
1	Lara Hughes	16	97.2	23	229	27	8.48	0	4 for 3
2	Erica Sharma	17	81.5	9	237	23	10.30	1	5 for 11
3	Molly Kidd	13	65.4	12	192	13	14.77	0	2 for 13
4	Elizabeth Cambridge	15	62.1	10	243	9	27.00	0	3 for 14
5	Mia Nel	14	46	8	145	8	18.13	0	2 for 14
6	Hannah Moss	13	48	4	168	7	24.00	0	2 for 7
7	Annabel Hutt	9	22.1	1	96	4	24.00	0	2 for 15
8	Sallie Molyneux	1	10	3	15	3	5.00	0	3 for 15
9	Kaya Punter	2	3	0	19	2	9.50	0	1 for 4
10	Sophie Lowry	1	2	0	20	2	10.00	0	2 for 20
11	Isabella Zovi	9	8	0	38	2	19.00	0	2 for 18
12	Brooke Frew	10	4	0	15	1	15.00	0	1 for 15
13	Emily Horstead	11	9	0	46	1	46.00	0	1 for 27
14	Darcey Whiteley	7	11	0	59	1	59.00	0	1 for 14
15	Laura Judson	7	34	3	98	1	98.00	0	1 for 15
16	Elissa Andrews	4	3	0	27	0	N/A	0	0 for 7







3rd Grade Women's Report

Ladder	Team	Р	w	D	L	В	Overs Faced	Runs For	Overs Bowled	Runs Agst	Points
1 st	Manly-Warringah	18	13	2	3	0	434	2020	440	1206	105.3

Wow. What a season. I thought last season was great, but this season was something else. I am so proud of everything we achieved as a team this year. We had many familiar faces and quite a few new faces, and then halfway through the season some more familiar faces ioined us after their overseas endeavours.

After the first game back from Christmas, we jumped Parramatta in a 1v2 match to be leading the competition, and we were able to maintain this top position for the rest of the season and gain the Minor Premiership, which was such a great achievement. Our strength was definitely our bowling attack, on multiple occasions we were able to defend scores of under 100 runs. In particular, in the Semi final against UTS North Sydney, they had us all out for 96. The pressure was definitely on us, but it was great to see the discipline and belief within the team and specifically the bowling attack who bowled them out for just 56 and sent us off to our second consecutive Grand Final appearance!

The Grand Final. At the fortress. What a day. We really showcased our well rounded talent in this match. We had never beaten this St-George Sutherland outfit, but after a team dinner and a CP special, the powerpoint queen, we had the belief that we could do this, and we were going to win this game. We made a shaky start with the bat, but Mia Waddington (our player of the match), put in the hard yards and retired on 52*. Everyone else made contributions and we ended up with 145 to defend. Our bowling attack shared around the wickets and forced mistakes from the batters, only allowing them to get 109 runs. When Sophia got that last wicket, knocking down middle stump and everyone storming the field from the Balgowlah Oval Members Pavilion is a moment that still gives me goosebumps and a moment I will cherish for the rest of my life.

Our team showed significant improvement every week and that's with great thanks to the whole coaching staff. Special mentions go to Dunc, for everything you do each and every week. My dad Simon, who stepped us this year to coach our team, thank you for the snakes and instilling belief in our team that I'm not sure we knew we had at the start of the season. Josh Coyte, thanks for taking our team under your wing and helping to improve our fielding out of sight – there were various comments made from other coaches of other teams specifically about how good our fielding was, and that is thanks to you and your efforts. Of course, our #1 cheerleader, Matty White, thank you for being you and your "Mattspiration".

And lastly, thanks to Ross, our Chairman of Selectors. I don't envy your job one bit so thank you for always having time for me and our 3rd grade team, we all really appreciate everything you do for us and Manly as a whole. Who could forget the Board, thank you to Frase, Gains, Steve and the whole Board. The Club would not be where we are if it wasn't for all your hard work.

Here are all the players that enjoyed 5 or more games in W3's this season:

Daisy Addison. Daisy started the season with us, however we lost her halfway through the season to Brewers. She was an absolute firecracker for our team, getting tons of runs and taking a few wickets along the way too. She got 193 runs in 3's, making her the 4th highest run scorer in our team! She also took 7 handy wickets in her quick stint in our team. Such a fun person to have in the team, we hope you can play a few more games with us next season Dais!

Sophie Beukers. Omg. Sophie Beukers. At the start of the season we didn't have a wicket-keeper due to Steph moving up to 2's permanently and Soph stood up and volunteered to take that job. And what a job she did. She improved out of sight each and every week. Not only did she take the reins of wicket-keeper, she also became our permanent opening batter. At first, she was very nervous about doing this but every week she proved exactly why she was the woman for the job. I





think the highlight was her 30*, so amazing to see the hard work and extras paying off. I could not be prouder of Soph and so thrilled for all the success that came her way this season.

Olivia Champion. We had the pleasure of welcoming Liv Champion back into our team in the latter half of the season from Brewers. She is an intelligent and composed cricketer who fit in seamlessly with our team. She bowls very accurate meds and has a really good batting technique. She got in right at the perfect time with our team because she finished the season with a medal around her neck. Hopefully you can enjoy some more games in our team next year Liv!

Sophia Chick. If you googled 'consistency', a photo of Sophia Chick would come up. This girl deserves more rewards than she gets. She is our opening quick and for very good reason. She bowls with such consistent line, length and speed that batters just cannot play. Whilst her stats don't reflect the most wickets, she bowled some really hard overs throughout the season, bowling at the best batters and bogging them down at the beginning of an innings. She is the life of this team, offering so much both on and off the field.

Emily Hatfield. I don't think there is anyone who works harder than Emily Hatfield. She is the type of person everyone wants in their team, doing everything for the team, not for her own accolades. She is a weapon in the field, I was always relieved when I saw the ball going to her, the safest pair of hands in the team. A highlight this season was Emily making her first ever 50*, it was such an amazing achievement, and I could not be more proud of her.

Sienna James. Some off season recruiting from yours truly ended up in the DMs of Sienna James. Coming back from a few years away from the game, and what a comeback she made. She made 50* in the first game back and was our X-factor this year both with the bat and the ball. She really stood up in times when we needed it, batting out the hard overs and bowling at set batters and making a breakthrough. She's a much-loved member of this team and I hope she enjoyed the season as much as our team loved having her back.

Natalie Jonkers. Natty J. Another one that just couldn't help herself. She was the infamous fast bowler of Manly Cricket, and then she went to England for 18 months, got a boyfriend, came back to Australia and is now a batter. You can't make this stuff up. Natalie "I can't block the ball" Jonkers is also someone everyone wants

in their team. She ended up with 134 runs from just 5 games and also took some absolute speccys in the field. I'm so happy you decided to come back and play with us Nat, and I hope we convinced you enough to play 3's again next season.

Ash Karcher. After studying hard for the HSC and a big schoolies trip, Ash thought it was only appropriate to come back and play a bit of cricket. A real handy left-handed bat is someone we absolutely needed. She plays with so much class and has the safest hands behind the stumps, you couldn't tell she hadn't played cricket in over a year at all. Unfortunately, Ash hurt her wrist towards the end of the season which meant she had to miss a few games. Can't wait to play again with you next season Ash!

Emma Lyon. Emma was an example of a player who just keeps showing up. Her bowling and fielding continued to improve immensely this season. Emma's skills will continue to improve in the future as she is always keen to adapt and change her technique. Although she didn't get to play in the finals series, she is a forever valued member of this team and I can't wait for next year to watch her improve even more.

Grace Pike. Gracie was another newbie this season and we absolutely loved having her in the team. She was a really handy middle order bat, a position we have really missed in previous seasons. She made 136 runs, which in some way doesn't really reflect how she plays. She is someone that can get in and hold down an end when we're in trouble. She bats with a very traditional technique and is so enjoyable to watch. Her best bowling stats were 3/6... maybe I'll have to chuck her the ball a bit more next season;)

Didi Prins. Didi is one of the keenest cricketers I've met. I can't recall a time she missed a training session unless she had a genuinely legit reason and she was always striving to get better each session. Although she didn't play as many games as she may have hoped, there was significant improvement this year in her bowling and fielding, but the biggest improvement was in her batting. She epitomises what a team player is and I am looking forward to seeing you improve further next year as well Didi.

Cam Pryor. CP. The slideshow queen. For those of you that don't know, CP loves a slideshow and created a 'Slaying of the Slayers' slideshow the night before the Grand final. CP is the type of person everyone wants on their team. We both started playing for Manly in the





same year and seeing CP progress as a cricketer and as a person has been something so special to witness. CP's best figures this year were 2/17 in the GRAND FINAL, and bowling their best batter who has given many people on this team demons in the past. What a moment to take such important wickets, it was so exciting and I'm so thrilled for you CP.

Sophia Randall. Sophia, or more affectionately known as Bells, was the leg spinner we didn't know we needed this season. The jellybean was full of energy and fit in seamlessly to the team this year. Her best figures were 3/36 against Parramatta, but I think the highlight was her 2/6 off 4 overs against Bankstown. They needed 20 runs off the last 10 overs and Bells held down the fort at one end bowling crucial overs and collecting 2 very important wickets, carrying us to a tight win. If this girl starts to back her ability more, watch out cricket world.

Mia Waddington. Well well well... she just couldn't stay away from cricket could she. After 2 years off with an ACL injury and living it up in the USA, she came back and what a statement she made. Player of the final and 3rd top run scorer after only playing 6 games is pretty impressive stuff. She may have been gone a couple years, but I think her bowling actually got quicker, some speed that 3rd grade has never seen and I think there may be a couple players from other teams who are still wearing bruises and may never play cricket again. All I'm saying is I'm glad she's on my team. You're

absolutely what our team needed this season, and we're so glad you could enjoy the Premiership with us.

Jasmin Wilson. Leading wicket taker of the comp. Enough said. It was so good having Jas in our team this year. She was so reliable with the ball, taking 29 wickets, with best figures of 4/16. Jas was a ball of energy in our team, always making a difference in the field with her accuracy and ability to be in any fielding position and having confidence that she would do the job. You have so much talent Jassy and I'm so glad you were able to showcase that this season.

These girls made it so easy to captain this team, it was such an honour. Thank you for believing in me, trusting me and playing for each other. I believe that our bond we all have with each other is the reason we made it so far this season. Please never lose your kind, unique and competitive personalities.

Congratulations to Simon Waddington, Adam Parkinson and Lukas Overhoff for also picking up Premierships this season. Congratulations also to Zach Trewartha, Isaiah Vumbaca, Roy Vumbaca and the whole Men's group for picking up their 2nd Club Champs in a row and to Duncan Kerr, Emily Hatfield and all the girls on our maiden Club Champs. What a year, hey!

Sallie Molyneux 3rd Grade Captain 2023/24







3rd Grade Women's Batting Statistics

Position	Name	Matches	Inn	N/O	100 s	50 s	HS	Runs	Avg	Ct/St
1	Emily Hatfield	19	17	3	0	1	50*	262	18.71	6
2	Sienna James	15	13	3	0	2	51*	250	25.00	4
3	Mia Waddington	8	8	2	0	1	52*	208	34.67	6
4	Daisy Addison	8	7	3	0	1	50*	193	48.25	1
5	Sophie Beukers	16	14	2	0	0	30	184	15.33	6/7
6	Natalie Jonkers	7	7	2	0	1	50*	134	26.80	4
7	Grace Pike	17	15	3	0	0	17	126	10.50	5
8	Gabby Dunnage	2	2	2	0	1	60*	90	N/A	1
9	Elizabeth Cambridge	1	1	1	0	1	69*	69	N/A	3
10	Jasmin Wilson	18	13	2	0	0	20	68	6.18	6
11	Ashleigh Karcher	5	5	2	0	0	27*	50	16.67	0
12	Sophia Randall	16	5	3	0	0	20*	45	22.50	1
13	Erica Sharma	2	2	0	0	0	23	39	19.50	1
14	Olivia Champion	7	5	1	0	0	19*	37	9.25	0
15	Renee Hough	3	1	1	0	0	33*	33	N/A	0
16	Sallie Molyneux	15	9	5	0	0	12*	28	7.00	3
17	Cameron Pryor	16	7	2	0	0	10	28	5.60	3
18	Dyandra Prins	14	3	0	0	0	16	26	8.67	2
19	Lily Crabbe	7	5	2	0	0	10	24	8.00	1
20	Sophia Chick	19	5	1	0	0	11	21	5.25	4
21	Emma Lyon	14	6	2	0	0	10*	16	4.00	1







3rd Grade Women's Bowling Statistics

Position	Name	Matches	Overs	Mdns	Runs	Wkts	Avg	5 WI	BB
1	Jasmin Wilson	18	73.4	13	249	29	8.59	0	4 for 16
2	Sallie Molyneux	15	74	19	179	18	9.94	0	3 for 7
3	Sienna James	15	56.3	3	184	18	10.22	0	3 for 13
4	Sophia Chick	19	82.2	26	190	14	13.57	0	3 for 7
5	Sophia Randall	16	44	4	146	10	14.60	0	3 for 36
6	Mia Waddington	8	37	15	58	9	6.44	0	3 for 12
7	Cameron Pryor	16	39	5	143	9	15.89	0	2 for 17
8	Daisy Addison	8	27	8	78	7	11.14	0	2 for 0
9	Lily Crabbe	7	18	7	66	6	11.00	0	2 for 0
10	Emily Hatfield	19	6	2	10	3	3.33	0	2 for 0
11	Erica Sharma	2	6	0	20	2	10.00	0	1 for 9
12	Olivia Champion	7	13	2	24	2	12.00	0	2 for 10
13	Natalie Jonkers	7	1	0	4	0	N/A	0	0 for 4
14	Dyandra Prins	14	3	0	9	0	N/A	0	0 for 9
15	Emma Lyon	14	2	0	9	0	N/A	0	0 for 9
16	Grace Pike	17	7	1	16	0	N/A	0	0 for 7







Brewer Shield Report

Ladder	Team	Р	w	D	L	В	Overs Faced	Runs For	Overs Bowled	Runs Agst	Points
4 th	Manly-Warringah	15	10	2	3	0	477.3	1558	486.4	1365	75

An outstanding year for the Manly Women's teams in season 2023/24! Winning the Club Championship for the first time and qualifying all teams for the finals series was great reward for all the hard work and commitment shown by everyone. Special mention to the 3rd grade girls led by 'Super Sal' in taking out the Premiership. Congratulations to the Manly Men's teams also winning the Club Championship (again), with 4th grade, 5th grade and Green Shield all lifting the trophy aloft. Special mention to Simon Waddington in captaining 5th grade to his first Grade Premiership!

To Women's Head coach Duncan Kerr and all our other coaches, Dom Wheeler, Mechelle Hare, Matty White and Simon Molyneux, thanks for your support throughout the season. The team vibe is always strong at Manly. To all the assistant coaches Josh Coyte, Lachy Coyte, Lachy Trewartha, Oscar Lucius, Saskia Horley & Lachy Kerr thanks for giving up your time to help all the girls with their cricket. A big thank you also to the one and only Willy G our net manager, the most committed person at Manly cricket. Congrats on winning the President's Award this year — totally deserved! Thanks to Chairman of Selectors Ross Denny for the countless hours contributed throughout the year. To the Manly Board and in particular David Gainsford, your support is always much appreciated.

It takes a lot of time and effort for a successful cricket team to function. Manager Liz Lowry did an amazing job for us this season, thanks Liz! Thanks also to Sam Croll for the support and game day assistance. We also had amazing support from a wonderful parent group, with everyone helping during the season. Special mention to our scoring group Asia, Sandra, Matt B & Carolyn.

The Brewer Shield team had a great season, ultimately reaching the Grand final for the first time in Manly history. While the result did not go our way in the final, the season was still a successful one. Congratulations to the Greater Hunter Coast team on winning the Brewer Shield for the first time, inspired by the young outstanding cricketer Caoimhe Bray, an absolute superstar in the making.

The Brewer season commenced with a series of T20 games, with the girls winning three of their first four games. Our first 50 over game of the season resulted in an amazing tie with NDs, 178 all. Annabelle Croll with an outstanding contribution of 86* and 4 run outs. Next up a Brewer tradition, the bus trip! We headed off to the Illawarra to take on the improving Southern Swans. Manly had a solid win, all the girls contributing to a 3 wicket victory. Thanks to our trusty bus driver Dunc.

Going into the Xmas break the Brewers were nicely placed within the top 6. In the remaining round games, the team gained momentum losing only one of the remaining matches to finish the regular season in 4th position. Highlights throughout these games included Lizzy Cambridge 107*, Darcey Whiteley 4/11, Sophie Lowry 3/16, Annabelle Croll 51 and Charlotte Croll 71.

Heading into the Elimination Final against Parramatta, the girls went in as underdogs. Parramatta had beaten us soundly during the season. Sending Parramatta in to bat enabled our bowlers to pile on the pressure, rolling them for 115 with Lily Crabbe and Kaya Punter taking 3 wickets each. Charlotte Croll and Kaya Punter then anchored the innings to get us home.

Taking on the 1st placed NDs team in the Semi final, the girls were excited and confident. Sticking to our formula we asked NDs to bat. Our pace bowling attack led by Darcey and Lily proved too consistent along with our spinners Eve and Kaya, enabling Charlotte Croll to whip through the NDs middle order finishing with 4 wickets. Chasing 141 for victory, all the girls contributed, completing the run chase in the 48th over six wickets down! It was amazing to watch the girls grow in confidence and resilience. A well-deserved win.

Into the Grand Final against Greater Hunter Coast for the first time in Manly history. We stuck to our plan of bowling first. After 2 quick wickets to our opening bowlers, we felt this could be our day. The game turned on its head, with rising star Caoimhe Bray scoring a chanceless double century. Chasing a big total proved a little too much for the girls unfortunately in the end.





An incredible season for the Brewer girls. All in all, 25 players contributed to our overall success. Luckily, we have a lot of talent to draw from at Manly, so thanks to Lizzy Cambridge, Lara Hughes, Hannah Moss, Bella Zovi, Erica Sharma, Emily Horstead, Sophia Randall, Ash Karcher, Tait Camburn, Caitlin du Preez, Keira Terrey & Brooke Frew helping out and making it a special year.

Sophie Lowry. Captained the Brewers this year. A fierce competitor who leads with her actions. A selfless leader who always had a team first mentality. From a personal level while her stats were not what she had aimed for, Sophie was clutch for the team in pressure situations, leading the Brewers to their first Grand Final. This was an amazing achievement for Sophie and one she should be very proud of.

Darcey Whiteley. The leader of our attack. Through Darcey's experience and skill with the ball the Brewers were able to keep the pressure on right from the getgo. Very handy with the bat as well, Darcey often kept the innings together and scored some very vital runs often in pressure situations. 18 wkts @ 13 was a good reflection of Darcey's bowling skills.

Annabelle Croll. An exceptional wicket keeper along with a free scoring batter. Annabelle was always ready to contribute for the team. Her leadership qualities were also infectious for the team. A highest score of 86* against 1st placed NDs highlighted her season.

Charlotte Croll. Our Brewer Shield opening batter. Charlotte had a good year particularly towards the end of the season, getting the team off to a solid start in the big games. A high score of 71 really proved Charlotte could go big. An accurate medium pace bowler also, Charlotte would always get a wicket or two for us.

Eve Burke. One of the younger girls in the Brewer team, Eve's enthusiasm and energy always brought a spark to the team, while her athletic ability has given her the confidence to display her all-round skills. She has great potential to go further in her cricket journey.

Saoirse Ford. A great team player. Saoirse was the team's barometer. A very dedicated and committed cricketer, always endeavouring to improve herself at every facet of her game. A scattering of good results always had Saoirse striving to contribute more.

Kaya Punter. After experiencing a taste of 2nd grade last year, Kaya was set for a big year, and her improvement continued throughout the season. The

Brewers leading wicket taker with 26 poles, it was a successful season for Kaya. Also batting in the top order, Kaya was always up for the challenge. An exceptional fielder, with great hands with a strong arm, taking her on in the field usually ended up in a run out.

Daisy Addison. A very skillful cricketer. A competent top order batter with a great eye. Her athletic ability made her a threat in the field as well. Her resilience and fighting qualities made Daisy a favourite amongst her teammates.

Charlotte Allen. Another of the young fast bowlers coming through. Unfortunately, her season was interrupted by injury, but Charlotte bounced back strongly. Improving with the bat, Charlotte added some much need runs in the lower order. She also has a rocket of an arm, a very committed & diligent cricketer.

Liv Champion. One of the more experienced girls in the Brewer set up, Liv would always produce a very consistent line and length with the ball. Her teammates could always count on Liv in the field as she always gave 100%. Works hard on her batting which produced a few cameo innings in the second half of the season.

Annabel Kyme. Still in Peden, Annabel is developing into a top shelf all-round cricketer. Had some amazing catches that turned games in our favour. A very technical batter with great eye hand coordination, as well as a very capable and accurate inswing bowler. I'm sure in the coming years she will be a star.

Arabella Handley. Ari was set for a huge year in her cricket journey. An unfortunate back injury was to rule her out for most of the season, but Ari should be commended on her support for the team and turning up to cheer along at most games.

Lily Crabbe. Lily had a great season often opening the bowling with her casual style. This unassuming style helped Lily to become a great strike weapon in our attack. Very accurate and always at the stumps, her teammates were confident in Lily with ball in hand.

I'm sure many of this Brewer team will go on to bigger and better honours in their cricket journey. I hope they all reach as high as they want to go. We all had a lot of laughs along the way, and the girls certainly enjoyed themselves! Looking forward to next season already!

Bill McLerie Brewer Shield Coach 2023/24





Brewer Shield Batting Statistics

Position	Name	Matches	Inn	N/O	100s	50 s	HS	Runs	Avg	Ct/St
1	Charlotte Croll	18	17	1	0	1	71	279	17.44	3
2	Annabelle Croll	13	12	4	0	2	86*	239	29.88	13/4
3	Kaya Punter	17	15	0	0	0	39	197	13.13	2
4	Elizabeth Cambridge	4	3	2	1	0	107*	179	179.0	0
5	Darcey Whiteley	11	7	0	0	0	36	124	17.71	6
6	Sophie Lowry	17	14	2	0	0	15	75	6.25	3
7	Emily Horstead	6	5	0	0	0	34	73	14.60	0
8	Saoirse Ford	18	14	4	0	0	22	71	7.10	1
9	Charlotte Allen	17	8	4	0	0	27	70	17.50	3
10	Eve Burke	16	10	4	0	0	18*	58	9.67	12/2
11	Daisy Addison	15	13	0	0	0	22	55	4.23	1
12	Arabella Handley	4	4	1	0	0	19*	35	11.67	3
13	Brooke Frew	4	4	0	0	0	10	32	8.00	1
14	Annabel Kyme	11	8	3	0	0	11	26	5.20	3
15	Isabella Zovi	1	1	0	0	0	21	21	21.00	0
16	Hannah Moss	4	4	0	0	0	14	21	5.25	2
17	Caitlin Du Preez	2	2	0	0	0	9	16	8.00	0
18	Tait Camburn	4	1	1	0	0	14*	14	N/A	2
19	Olivia Champion	8	4	1	0	0	6	9	3.00	1
20	Ashleigh Karcher	1	1	0	0	0	7	7	7.00	0







Brewer Shield Bowling Statistics

Position	Name	Matches	Overs	Mdns	Runs	Wkts	Avg	5 WI	ВВ
1	Kaya Punter	17	106.4	18	311	26	11.96	0	3 for 3
2	Darcey Whiteley	11	77.5	20	182	17	10.71	0	4 for 11
3	Charlotte Croll	18	47.4	7	161	14	11.50	0	4 for 29
4	Lily Crabbe	13	58.5	13	157	13	12.08	0	3 for 19
5	Sophie Lowry	17	38	3	135	8	16.88	0	3 for 16
6	Annabel Kyme	11	11.4	1	44	6	7.33	0	2 for 6
7	Charlotte Allen	17	62	7	193	6	32.17	0	1 for 9
8	Elizabeth Cambridge	4	8	1	16	5	3.20	1	5 for 6
9	Brooke Frew	4	9	1	18	4	4.50	0	2 for 4
10	Lara Hughes	3	10	2	36	4	9.00	0	3 for 18
11	Eve Burke	16	39	2	186	4	46.50	0	1 for 9
12	Hannah Moss	4	13	3	59	3	19.67	0	2 for 15
13	Daisy Addison	15	3.4	0	22	2	11.00	0	1 for 4
14	Tait Camburn	4	7	1	25	2	12.50	0	2 for 13
15	Olivia Champion	8	16	2	59	2	29.50	0	1 for 9
16	Erica Sharma	1	4	1	7	1	7.00	0	1 for 7
17	Keira Terrey	2	2	0	13	1	13.00	0	1 for 13
18	Emily Horstead	6	16	1	65	1	65.00	0	1 for 6
19	Saoirse Ford	18	23	4	72	1	72.00	0	1 for 8
20	Sophia Randall	1	2	0	8	0	N/A	0	0 for 8
21	Arabella Handley	4	6	0	18	0	N/A	0	0 for 10







2023/24 Consolidated Statistics

Player	M	Inn	NO	100 s	50 s	HS	Runs	Avg	CT/ST	0	M	R	W	Avg	5W	ВВ
Georgia Adams	7	4	1	1	0	109*	171	57.00	4	37	7	122	7	17.43	0	4/21
Daisy Addison	23	20	3	0	1	50*	248	14.59	2	30.4	8	100	9	11.11	0	2/0
Charlotte Allen	17	8	4	0	0	27	70	17.50	3	62	7	193	6	32.17	0	1/9
Lachlan Barnsley	18	17	1	0	2	52	306	19.13	6	0	0	0	0	N/A	0	N/A
Ahillen Beadle	19	23	2	0	5	76	607	28.90	11	44	5	177	5	35.40	0	3/39
Sophie Beukers	16	14	2	0	0	30	184	15.33	6/7	0	0	0	0	N/A	0	N/A
Ryan Bishop-Perrett	9	6	1	0	0	17	49	9.80	1	84	21	207	15	13.80	0	2/12
Andrew Boulton	16	14	1	0	3	55	303	23.31	1	0	0	0	0	N/A	0	N/A
Jordan Brewster	18	9	3	0	0	16*	73	12.17	5	169.4	30	552	17	32.47	0	4/23
Matt Brewster	24	25	3	0	2	53	469	21.32	9/1	0	0	0	0	N/A	0	N/A
Ben Bryant	17	18	3	0	8	92	711	47.40	7	0	0	0	0	N/A	0	N/A
Zachary Buchanan	1	1	0	0	0	0	0	0.00	0	6	3	8	3	2.67	0	3/8
Eve Burke	16	10	4	0	0	18*	58	9.67	12/2	39	2	186	4	46.50	0	1/9
Elizabeth Cambridge	24	23	7	1	5	107*	818	51.13	6	71.1	11	267	14	19.07	1	5/6
Tait Camburn	4	1	1	0	0	14*	14	N/A	2	7	1	25	2	12.50	0	2/13
Olivia Champion	16	10	3	0	0	19*	47	6.71	1	29	4	83	4	20.75	0	2/10
Lachlan Charles	18	19	0	0	2	74	391	20.58	4	2	1	5	0	N/A	0	0/5
Sophia Chick	19	5	1	0	0	11	21	5.25	4	82.2	26	190	14	13.57	0	3/7
Josh Cooper	21	20	2	0	3	80*	399	22.17	3	97.3	22	272	16	17.00	0	3/13
Michael Counsell	18	8	2	0	0	6*	25	4.17	2	179.2	26	611	32	19.09	1	6/22
Joshua Coyte	20	19	0	0	2	62	389	20.47	2	207.2	38	598	29	20.62	1	5/54
Lachlan Coyte	15	16	0	1	3	118	472	29.50	9	0	0	0	0	N/A	0	N/A
Lily Crabbe	20	7	3	0	0	10	24	6.00	2	76.5	20	223	19	11.74	0	3/19
Kristie Crawford	17	7	2	0	0	11	40	8.00	4	73	5	321	17	18.88	0	3/24
Kai Croft	18	15	2	1	0	120*	316	24.31	2	123.3	21	384	26	14.77	2	5/10
Annabelle Croll	14	13	4	0	2	86*	244	27.11	13/4	0	0	0	0	N/A	0	N/A
Charlotte Croll	18	17	1	0	1	71	279	17.44	3	47.4	7	161	14	11.50	0	4/29
Harley Cruickshank	1	1	0	0	0	2	2	2.00	0	7	0	30	1	30.00	0	1/30
George Cumming	17	15	4	0	1	51	158	14.36	12	189.2	33	515	31	16.61	0	4/37
Jordan Daly	17	16	4	0	5	90	505	42.08	3	1	0	5	0	N/A	0	0/5
Joel Davies	20	20	2	1	3	114	587	32.61	3	122.5	14	498	17	29.29	0	3/31
Oliver Davies	12	12	2	4	3	122	703	70.30	2	20	0	123	5	24.60	0	1/39
Roop Dhillon	19	17	8	0	1	66	294	32.67	4	123	10	498	17	29.29	0	3/8
Liam Dinan	13	12	1	0	0	38	91	8.27	0	31.3	4	99	4	24.75	0	2/25
Anisha Dissanayake	5	1	0	0	0	3	3	3.00	0	9.5	0	65	1	65.00	0	1/6
Jack Donnan	11	11	2	0	0	48	198	22.00	0	44	10	131	5	26.20	0	2/40
Reiley Dunlop	16	17	1	0	3	76	305	19.06	10	0	0	0	0	N/A	0	N/A
Evan Dunnachie	18	16	2	0	1	54	326	23.29	4	157.1	18	485	23	21.09	0	3/16
Gabby Dunnage	12	12	4	0	1	60*	260	32.50	1	0	0	0	0	N/A	0	N/A
Jack Edwards	7	8	1	1	0	165*	264	37.71	1	44	6	168	5	33.60	0	2/13
Ryan Farrell	17	16	4	0	2	58*	378	31.50	8/1	0	0	0	0	N/A	0	N/A
Lachlan Ford	18	7	4	0	0	15	26	8.67	3	121.2	10	514	12	42.83	0	3/46
Saoirse Ford	18	14	4	0	0	22	71	7.10	1	23	4	72	1	72.00	0	1/8
Saoil Se 7 Ol a	10	T-4	7	U			/ 1	7.10	_	23	7	12	_	72.00	U	1/0





Player	M	Inn	NO	100 s	50 s	HS	Runs	Avg	CT/ST	0	M	R	W	Avg	5W	ВВ
Bertie Foreman	20	20	3	0	3	68*	393	23.12	13	333.3	71	997	52	19.17	3	7/38
Joel Foster	22	24	3	2	3	125*	816	38.86	6	60	3	282	4	70.50	0	1/14
Brooke Frew	14	11	2	0	0	27	85	9.44	1	13	1	33	5	6.60	0	2/4
Raja Ganeshraj	4	2	1	0	0	9	10	10.00	0	36	17	59	11	5.36	1	6/26
Oliver Goldsworthy	1	1	1	0	0	4*	4	N/A	0	3	0	18	0	N/A	0	0/18
Lara Graham	10	10	2	0	0	35	126	15.75	2	37	0	231	5	46.20	0	3/21
Will Gustafson	1	1	1	0	0	5*	5	N/A	2	3	1	12	0	N/A	0	0/12
Natalie Guyot	2	1	0	0	0	8	8	8.00	1	0	0	0	0	N/A	0	N/A
Ryan Hadley	15	11	5	0	0	19*	67	11.17	7	158.5	28	485	28	17.32	0	4/25
Chris Halloran	13	8	3	0	0	36	72	14.40	7	122	33	334	20	16.70	0	4/15
Arabella Handley	4	4	1	0	0	19*	35	11.67	3	6	0	18	0	N/A	0	0/8
Emily Hatfield	19	17	3	0	1	50*	262	18.71	6	6	2	10	3	3.33	0	2/0
Eliza Henry	18	16	2	0	0	46	214	15.29	3	66.1	4	296	12	24.67	0	2/5
Edmund Hole	25	24	4	0	3	72	544	27.20	9	11	2	33	2	16.50	0	2/33
Samuel Hole	17	17	0	1	2	105	426	25.06	4	19	5	49	4	12.25	0	2/19
Saskia Horley	11	10	3	0	4	99*	400	57.14	4	43	8	154	4	38.50	0	2/22
Alana Horsfall	11	9	1	0	0	31	158	19.75	2/2	0	0	0	0	N/A	0	N/A
Emily Horstead	20	15	0	0	0	37	221	14.73	1	27	1	127	2	63.50	0	1/6
Ebony Hoskin	13	6	3	0	0	25*	42	14.00	6	93.4	11	321	28	11.46	2	5/36
Renee Hough	20	11	3	0	0	33*	90	11.25	2	0	0	0	0	N/A	0	N/A
Lara Hughes	19	5	1	0	0	3	7	1.75	7	107.2	25	265	31	8.55	0	4/3
Stephanie Hughes	17	6	2	0	0	25	57	14.25	12/11	0	0	0	0	N/A	0	N/A
Jake Hutchings	8	9	2	0	1	58	213	30.43	3	4.4	2	7	4	1.75	0	3/2
Annabel Hutt	19	11	3	0	0	30	93	11.63	6	34.1	1	206	4	51.50	0	2/15
Sienna James	16	14	3	0	2	51*	251	22.82	4	56.3	3	184	18	10.22	0	3/13
Andrew Jamieson	17	13	1	0	1	64	182	15.17	8	203	51	513	44	11.66	3	6/10
Natalie Jonkers	7	7	2	0	1	50*	134	26.80	4	1	0	4	0	N/A	0	0/4
Laura Judson	13	10	3	0	0	11*	33	4.71	1	36	3	110	1	110.00	0	1/15
Myles Kapoor	2	2	0	1	1	127	181	90.50	0	7	0	39	1	39.00	0	1/39
Reuben Kapoor	11	10	1	2	0	131	369	41.00	11/6	0	0	0	0	N/A	0	N/A
Ashleigh Karcher	6	6	2	0	0	27*	57	14.25	0	0	0	0	0	N/A	0	N/A
Thomas Kaye	22	19	10	0	1	61*	158	17.56	5	240	54	791	28	28.25	0	3/36
Jayden Kennedy	17	19	3	0	2	63*	501	31.31	9	9.5	3	37	5	7.40	1	5/22
Harry Kershler	1	1	0	0	0	0	0	0.00	3	2	0	6	1	6.00	0	1/6
Molly Kidd	17	8	2	0	0	13	26	4.33	2	71.4	12	233	14	16.64	0	2/13
Lauren Kua	17	16	2	1	5	108	631	45.07	4	52	1	306	12	25.50	0	3/40
Annabel Kyme	11	8	3	0	0	11	26	5.20	3	11.4	1	44	6	7.33	0	2/6
Joshua Lawson	19	9	5	0	0	19*	60	15.00	1	220.5	57	614	38	16.16	1	6/25
Preston Lee	14	10	1	0	0	27	136	15.11	2	44	12	127	6	21.17	0	2/18
Jay Lenton	24	23	1	1	3	211*	749	34.05	37/7	0	0	0	0	N/A	0	N/A
Katie Letcher	17	13	3	0	0	28	151	15.10	14/5	0	0	0	0	N/A	0	N/A
Sophie Lowry	19	14	2	0	0	15	75	6.25	3	40	3	155	10	15.50	0	3/16
Oscar Lucius	18	14	3	0	0	32	155	14.09	20	0	0	0	0	N/A	0	N/A
Emma Lyon	14	6	2	0	0	10*	16	4.00	1	2	0	9	0	N/A	0	0/4
Will Matheson	11	8	3	0	0	34	103	20.60	4	76.5	17	291	14	20.79	0	3/26
Brodie McDowell	18	18	3	1	4	134*	604	40.27	16/2	0	0	0	0	N/A	0	N/A



Manly Warringah District Cricket Club – 2023/24 Annual Report



Player	M	Inn	NO	100s	50 s	HS	Runs	Avg	CT/ST	0	M	R	W	Avg	5W	ВВ
Chelsea McLerie	14	4	1	0	0	6*	12	4.00	2	77.2	2	302	14	21.57	0	3/19
Shivani Mehta	13	12	2	0	4	88	395	39.50	11	10	5	13	3	4.33	0	2/8
Jack Melchiore	17	18	4	3	1	140*	594	42.43	6	1	0	1	0	N/A	0	N/A
Oliver Melville	19	19	2	0	5	88	563	33.12	3	27	6	94	3	31.33	0	2/19
Brynmor Mendel	19	18	1	0	4	79	489	28.76	24	0	0	0	0	N/A	0	N/A
Keelan Mendel	20	20	1	0	2	83	426	22.42	2	52.5	6	194	9	21.56	0	3/10
Cameron Merchant	10	10	1	0	2	77	269	29.89	4	1	0	2	0	N/A	0	0/2
Sallie Molyneux	16	9	5	0	0	12*	28	7.00	3	84	22	194	21	9.24	0	3/7
Hannah Moss	22	16	4	0	1	55*	183	15.25	7	85	10	310	13	23.85	0	2/7
Mia Nel	16	11	5	0	0	48*	196	32.67	5	48	8	158	10	15.80	0	2/14
Fraser Noack	19	16	6	0	0	39	239	23.90	5	159.1	30	428	32	13.38	0	4/7
Julian Osbourne	15	5	3	0	0	11*	22	11.00	4	178.5	52	377	44	8.57	1	7/42
Jacob O'Sullivan	21	16	3	0	1	50*	174	13.38	7	109.4	16	450	19	23.68	0	4/61
Lukas Overhoff	10	7	1	0	1	75	202	33.67	1	14	3	40	3	13.33	0	2/40
Adam Parkinson	15	13	4	0	2	56	286	31.78	10	87	10	320	13	24.62	0	3/25
Flynn Pavely	1	0	0	0	0	0	0	N/A	0	5	1	16	1	16.00	0	1/16
Mia Phelps	12	3	2	0	0	4*	9	9.00	1	62	2	271	12	22.58	0	3/30
Grace Pike	17	15	3	0	0	17	126	10.50	5	7	1	16	0	N/A	0	0/4
Dyandra Prins	14	3	0	0	0	16	26	8.67	2	3	0	9	0	N/A	0	0/3
Cameron Pryor	16	7	2	0	0	10	28	5.60	3	39	5	143	9	15.89	0	2/17
Kaya Punter	19	16	0	0	0	39	200	12.50	2	109.4	18	330	28	11.79	0	3/3
Sophia Randall	17	5	3	0	0	20*	45	22.50	1	46	4	154	10	15.40	0	3/36
Ellis Raymond	19	20	3	0	1	62	400	23.53	5	16.1	4	47	4	11.75	0	2/12
Nick Rigg	12	13	2	0	0	19	144	13.09	4	0	0	0	0	N/A	0	N/A
Andrew Rochford	3	2	0	0	1	53	72	36.00	0	23	5	77	6	12.83	0	3/25
Josh Seward	24	11	5	0	1	58	115	19.17	4	185	26	717	29	24.72	1	5/33
Erica Sharma	20	6	4	0	0	23	45	22.50	7	91.5	10	264	26	10.15	1	5/11
Will Skinner	15	9	4	0	0	9	23	4.60	0	199.4	31	560	44	12.73	2	6/42
Kieran Smith	3	2	0	0	0	18	27	13.50	3	21	0	89	2	44.50	0	1/27
Matthew Sunshine	18	12	4	0	0	42*	102	12.75	5	168.1	29	522	28	18.64	1	7/26
Keira Terrey	2	0	0	0	0	0	0	N/A	0	2	0	13	1	13.00	0	1/13
Robbie Tipton	1	0	0	0	0	0	0	N/A	0	5	0	17	1	17.00	0	1/17
Samuel Tomlinson	2	2	1	0	0	2*	2	2.00	0	13.5	3	61	6	10.17	1	5/26
Lachlan Trewartha	17	13	6	0	0	29	98	14.00	1	167.3	25	499	27	18.48	1	6/58
Zach Trewartha	17	15	2	0	1	51	283	21.77	9	31	5	71	6	11.83	0	4/26
Isaiah Vumbaca	19	17	4	1	2	100*	363	27.92	9	145.1	26	506	31	16.32	2	5/39
Noah Vumbaca	1	1	1	0	0	27*	27	N/A	1	4	1	17	1	17.00	0	1/17
James Waddington	18	8	4	0	0	9*	31	7.75	6	198.2	41	622	34	18.29	1	5/30
Mia Waddington	9	9	2	0	1	52*	233	33.29	7	37	15	58	9	6.44	0	3/12
Simon Waddington	15	9	1	0	0	42	147	18.38	10	73	17	231	10	23.10	0	2/19
Luke Watts	18	18	3	0	2	78	335	22.33	6	29.2	4	100	8	12.50	0	4/25
Sam Webber	16	14	2	0	0	45	200	16.67	21/2	3.4	0	14	1	14.00	0	1/14
Darcey Whiteley	18	9	1	0	0	36	128	16.00	6	88.5	20	241	18	13.39	0	4/11
Jasmin Wilson	18	13	2	0	0	20	68	6.18	6	73.4	13	249	29	8.59	0	4/16
Isabella Zovi	19	14	4	0	1	56	214	21.40	2	24	1	93	3	31.00	0	2/18

Note: Stats include all 1st Grade One Day and T20 matches, but do not include PG's or Green Shield stats.





Club Records 1878 - 2024

FIRST GRADE MEN	Name	Record	Year
Highest Individual Score	M Phelps	233*	1999-00
Highest Season Aggregate	A Crosthwaite	1,455	2014-15
Highest Season Average	J Burke	80.75	1947-48
Most Wickets in a Season	J Randall	78	1909-10
Best Bowling Average	J Burke	6.13	1952-53
Best Bowling Figures	J M Gregory	9 for 24	1923-24
Most Dismissals by a Wicketkeeper	J Lenton	60 (53ct/7st)	2022-23
SECOND ODADE MEN	Maria	D I	W
SECOND GRADE MEN	Name	Record	Year
Highest Individual Score	C A Glassock	261	2001-02
Highest Season Aggregate	D Gee	843	1904-05
Highest Season Average	A Lowe	86.70	2012-13
Most Wickets in a Season	J Randall	88	1904-05
Best Bowling Average	R Walton	6.54	1972-73
Best Bowling Figures	R Bennett	9 for 30	1948-49
Most Dismissals by a Wicketkeeper	A Dignan	45 (36ct/9st)	1996-97
THIRD GRADE MEN	Name	Record	Year
Highest Individual Score	B Clemow	287*	1992-93
		973	
Highest Season Aggregate	G Lowe		1930-31
Highest Season Average Most Wickets in a Season	R Farnell F Brand	84.33	1920-21
	F Lawler	79 5.81	1922-23
Best Bowling Average		10 for 33	1899-00
Best Bowling Figures	F Ames		1920-21
Most Dismissals by a Wicketkeeper	B Bilton	38 (34ct/4st)	1986-87
	R Holmes	38 (32ct/6st)	1979-80
FOURTH GRADE MEN	Name	Record	Year
Highest Individual Score	J Gurd	202	1953-54
Highest Season Aggregate	R Hamman	672	2013-14
Highest Season Average	D Patterson	62.80	1982-83
Most Wickets in a Season	W Bassett	97	1936-37
Best Bowling Average	G Tucker	5.53	1991-92
Best Bowling Figures	G Blades	10 for 27	1959-60
Most Dismissals by a Wicketkeeper	J Petersen	38 (37ct/1st)	2013-14
most biomissais by a trientenesses.	0.000.00	00 (01 00, 200)	
FIFTH GRADE MEN	Name	Record	Year
Highest Individual Score	L Anderson	201	2011-12
Highest Season Aggregate	J Stewart	694	1981-82
Highest Season Average	D Wheeler	110.25	2017-18
Most Wickets in a Season	J Maher	55	1981-82
Best Bowling Average	S Hole	7.20	2011-12
Best Bowling Figures	M Youell	9 for 37	1995-96
	0.147 1.1	25 (27 + /2 +)	2000 10
Most Dismissals by a Wicketkeeper	S Webber	35 (27ct/8st)	2009-10





POIDEVIN-GRAY SHIELD	Manaa	Doored	Vacu
	Name	Record	Year
Highest Individual Score	T Parsonage	178	1930-31
Highest Season Aggregate	W Athey	465	1977-78
Highest Season Average	I Howell	198.00	1965-66
Most Wickets in a Season	P Philpott	38	1950-51
Best Bowling Average	G Juul	5.80	1995-96
Best Bowling Figures	P Proudfoot	10 for 88	1953-54
Most Dismissals by a Wicketkeeper	A Lowe	16 (13ct/3st)	2012-13
AW GREEN SHIELD	Name	Record	Year
Highest Individual Score	B Shoebridge	169	1988-89
Highest Season Aggregate	J Davies	501	2018-19
Highest Season Average	C Merchant	219.00	1999-00
Most Wickets in a Season	J Barnes	41	1956-57
	D Hanlin	5.68	1944-45
Best Bowling Average	G Blades	10 for 14	
Best Bowling Figures			1959-60
Most Dismissals by a Wicketkeeper	S Webber	24 (10ct/14st)	2009-10
FIRST GRADE WOMEN	Name	Record	Year
Highest Individual Score	S Horley	129*	2021-22
Highest Season Aggregate	S Horley	646	2021-22
Highest Season Average	S Horley	92.29	2021-22
Most Wickets in a Season	E Hoskin	28	2023-24
Best Bowling Average	E Hoskin	11.46	2023-24
Best Bowling Figures	C McLerie	6 for 24	2021-22
	K Letcher		2023-24
Most Dismissals by a Wicketkeeper	K Lettrier	19 (14ct/5st)	2025-24
SECOND GRADE WOMEN	Name	Record	Voor
	1101110	Record	Year
Highest Individual Score	E Cambridge	90	2023-24
Highest Individual Score Highest Season Aggregate			
Highest Season Aggregate	E Cambridge	90	2023-24
	E Cambridge M Turik	90 523	2023-24 2020-21
Highest Season Aggregate Highest Season Average Most Wickets in a Season	E Cambridge M Turik M Turik	90 523 58.11	2023-24 2020-21 2020-21
Highest Season Aggregate Highest Season Average Most Wickets in a Season Best Bowling Average	E Cambridge M Turik M Turik M Turik M Turik M Turik	90 523 58.11 29 6.45	2023-24 2020-21 2020-21 2020-21 2020-21
Highest Season Aggregate Highest Season Average Most Wickets in a Season	E Cambridge M Turik M Turik M Turik	90 523 58.11 29	2023-24 2020-21 2020-21 2020-21
Highest Season Aggregate Highest Season Average Most Wickets in a Season Best Bowling Average Best Bowling Figures Most Dismissals by a Wicketkeeper	E Cambridge M Turik M Turik M Turik M Turik M Turik M Turik S Hughes	90 523 58.11 29 6.45 8 for 16 23 (12ct/11st)	2023-24 2020-21 2020-21 2020-21 2020-21 2020-21 2023-24
Highest Season Aggregate Highest Season Average Most Wickets in a Season Best Bowling Average Best Bowling Figures Most Dismissals by a Wicketkeeper THIRD GRADE WOMEN	E Cambridge M Turik M Turik M Turik M Turik M Turik S Hughes	90 523 58.11 29 6.45 8 for 16 23 (12ct/11st)	2023-24 2020-21 2020-21 2020-21 2020-21 2020-21 2023-24
Highest Season Aggregate Highest Season Average Most Wickets in a Season Best Bowling Average Best Bowling Figures Most Dismissals by a Wicketkeeper THIRD GRADE WOMEN Highest Individual Score	E Cambridge M Turik M Turik M Turik M Turik M Turik S Hughes	90 523 58.11 29 6.45 8 for 16 23 (12ct/11st) Record 71*	2023-24 2020-21 2020-21 2020-21 2020-21 2020-21 2023-24 Year 2021-22
Highest Season Aggregate Highest Season Average Most Wickets in a Season Best Bowling Average Best Bowling Figures Most Dismissals by a Wicketkeeper THIRD GRADE WOMEN Highest Individual Score Highest Season Aggregate	E Cambridge M Turik M Turik M Turik M Turik M Turik S Hughes Name S Hughes R Hough	90 523 58.11 29 6.45 8 for 16 23 (12ct/11st) Record 71* 347	2023-24 2020-21 2020-21 2020-21 2020-21 2020-21 2023-24 Year 2021-22 2022-23
Highest Season Aggregate Highest Season Average Most Wickets in a Season Best Bowling Average Best Bowling Figures Most Dismissals by a Wicketkeeper THIRD GRADE WOMEN Highest Individual Score Highest Season Aggregate Highest Season Average	E Cambridge M Turik M Turik M Turik M Turik M Turik S Hughes Name S Hughes R Hough K Crawford	90 523 58.11 29 6.45 8 for 16 23 (12ct/11st) Record 71* 347 67.25	2023-24 2020-21 2020-21 2020-21 2020-21 2020-21 2023-24 Year 2021-22 2022-23 2019-20
Highest Season Aggregate Highest Season Average Most Wickets in a Season Best Bowling Average Best Bowling Figures Most Dismissals by a Wicketkeeper THIRD GRADE WOMEN Highest Individual Score Highest Season Aggregate	E Cambridge M Turik M Turik M Turik M Turik M Turik S Hughes Name S Hughes R Hough	90 523 58.11 29 6.45 8 for 16 23 (12ct/11st) Record 71* 347	2023-24 2020-21 2020-21 2020-21 2020-21 2020-21 2023-24 Year 2021-22 2022-23
Highest Season Aggregate Highest Season Average Most Wickets in a Season Best Bowling Average Best Bowling Figures Most Dismissals by a Wicketkeeper THIRD GRADE WOMEN Highest Individual Score Highest Season Aggregate Highest Season Average	E Cambridge M Turik M Turik M Turik M Turik M Turik S Hughes Name S Hughes R Hough K Crawford	90 523 58.11 29 6.45 8 for 16 23 (12ct/11st) Record 71* 347 67.25	2023-24 2020-21 2020-21 2020-21 2020-21 2020-21 2023-24 Year 2021-22 2022-23 2019-20
Highest Season Aggregate Highest Season Average Most Wickets in a Season Best Bowling Average Best Bowling Figures Most Dismissals by a Wicketkeeper THIRD GRADE WOMEN Highest Individual Score Highest Season Aggregate Highest Season Average Most Wickets in a Season	E Cambridge M Turik M Turik M Turik M Turik M Turik S Hughes Name S Hughes R Hough K Crawford J Wilson	90 523 58.11 29 6.45 8 for 16 23 (12ct/11st) Record 71* 347 67.25 29	2023-24 2020-21 2020-21 2020-21 2020-21 2020-21 2023-24 Year 2021-22 2022-23 2019-20 2023-24
Highest Season Aggregate Highest Season Average Most Wickets in a Season Best Bowling Average Best Bowling Figures Most Dismissals by a Wicketkeeper THIRD GRADE WOMEN Highest Individual Score Highest Season Aggregate Highest Season Average Most Wickets in a Season Best Bowling Average	E Cambridge M Turik M Turik M Turik M Turik M Turik S Hughes Name S Hughes R Hough K Crawford J Wilson	90 523 58.11 29 6.45 8 for 16 23 (12ct/11st) Record 71* 347 67.25 29 8.59	2023-24 2020-21 2020-21 2020-21 2020-21 2020-21 2023-24 Year 2021-22 2022-23 2019-20 2023-24 2023-24
Highest Season Aggregate Highest Season Average Most Wickets in a Season Best Bowling Average Best Bowling Figures Most Dismissals by a Wicketkeeper THIRD GRADE WOMEN Highest Individual Score Highest Season Aggregate Highest Season Average Most Wickets in a Season Best Bowling Average Best Bowling Figures Most Dismissals by a Wicketkeeper	E Cambridge M Turik M Turik M Turik M Turik M Turik S Hughes Name S Hughes R Hough K Crawford J Wilson J Wilson S Molyneux S Hughes	90 523 58.11 29 6.45 8 for 16 23 (12ct/11st) Record 71* 347 67.25 29 8.59 6 for 9 16 (15ct/1st)	2023-24 2020-21 2020-21 2020-21 2020-21 2020-21 2023-24 Year 2021-22 2022-23 2019-20 2023-24 2023-24 2022-23 2020-21
Highest Season Aggregate Highest Season Average Most Wickets in a Season Best Bowling Average Best Bowling Figures Most Dismissals by a Wicketkeeper THIRD GRADE WOMEN Highest Individual Score Highest Season Aggregate Highest Season Average Most Wickets in a Season Best Bowling Average Best Bowling Figures Most Dismissals by a Wicketkeeper	E Cambridge M Turik M Turik M Turik M Turik M Turik S Hughes Name S Hughes R Hough K Crawford J Wilson J Wilson S Molyneux S Hughes Name	90 523 58.11 29 6.45 8 for 16 23 (12ct/11st) Record 71* 347 67.25 29 8.59 6 for 9 16 (15ct/1st) Record	2023-24 2020-21 2020-21 2020-21 2020-21 2020-21 2023-24 Year 2021-22 2022-23 2019-20 2023-24 2023-24 2022-23 2020-21 Year
Highest Season Aggregate Highest Season Average Most Wickets in a Season Best Bowling Average Best Bowling Figures Most Dismissals by a Wicketkeeper THIRD GRADE WOMEN Highest Individual Score Highest Season Aggregate Highest Season Average Most Wickets in a Season Best Bowling Average Best Bowling Figures Most Dismissals by a Wicketkeeper BREWER SHIELD Highest Individual Score	E Cambridge M Turik M Turik M Turik M Turik M Turik S Hughes Name S Hughes R Hough K Crawford J Wilson J Wilson S Molyneux S Hughes Name E Cambridge	90 523 58.11 29 6.45 8 for 16 23 (12ct/11st) Record 71* 347 67.25 29 8.59 6 for 9 16 (15ct/1st) Record 107*	2023-24 2020-21 2020-21 2020-21 2020-21 2020-21 2020-21 2023-24 Year 2021-22 2022-23 2019-20 2023-24 2022-23 2020-21 Year 2023-24
Highest Season Aggregate Highest Season Average Most Wickets in a Season Best Bowling Average Best Bowling Figures Most Dismissals by a Wicketkeeper THIRD GRADE WOMEN Highest Individual Score Highest Season Aggregate Highest Season Average Most Wickets in a Season Best Bowling Average Best Bowling Figures Most Dismissals by a Wicketkeeper BREWER SHIELD Highest Individual Score Highest Season Aggregate	E Cambridge M Turik M Turik M Turik M Turik M Turik S Hughes Name S Hughes R Hough K Crawford J Wilson J Wilson S Molyneux S Hughes Name E Cambridge H Moss	90 523 58.11 29 6.45 8 for 16 23 (12ct/11st) Record 71* 347 67.25 29 8.59 6 for 9 16 (15ct/1st) Record 107* 361	2023-24 2020-21 2020-21 2020-21 2020-21 2020-21 2023-24 Year 2021-22 2022-23 2019-20 2023-24 2022-23 2020-21 Year 2023-24 2022-23 2020-21
Highest Season Aggregate Highest Season Average Most Wickets in a Season Best Bowling Average Best Bowling Figures Most Dismissals by a Wicketkeeper THIRD GRADE WOMEN Highest Individual Score Highest Season Aggregate Highest Season Average Most Wickets in a Season Best Bowling Average Best Bowling Figures Most Dismissals by a Wicketkeeper BREWER SHIELD Highest Individual Score Highest Season Aggregate Highest Season Aggregate Highest Season Average	E Cambridge M Turik M Turik M Turik M Turik M Turik S Hughes Name S Hughes R Hough K Crawford J Wilson J Wilson S Molyneux S Hughes Name E Cambridge H Moss H Moss	90 523 58.11 29 6.45 8 for 16 23 (12ct/11st) Record 71* 347 67.25 29 8.59 6 for 9 16 (15ct/1st) Record 107* 361 36.10	2023-24 2020-21 2020-21 2020-21 2020-21 2020-21 2023-24 Year 2021-22 2022-23 2019-20 2023-24 2022-23 2020-21 Year 2023-24 2022-23 2020-21
Highest Season Aggregate Highest Season Average Most Wickets in a Season Best Bowling Average Best Bowling Figures Most Dismissals by a Wicketkeeper THIRD GRADE WOMEN Highest Individual Score Highest Season Aggregate Highest Season Average Most Wickets in a Season Best Bowling Average Best Bowling Figures Most Dismissals by a Wicketkeeper BREWER SHIELD Highest Individual Score Highest Season Aggregate Highest Season Aggregate Highest Season Aggregate Highest Season Average Most Wickets in a Season	E Cambridge M Turik M Turik M Turik M Turik M Turik S Hughes Name S Hughes R Hough K Crawford J Wilson J Wilson S Molyneux S Hughes Name E Cambridge H Moss H Moss L Hughes	90 523 58.11 29 6.45 8 for 16 23 (12ct/11st) Record 71* 347 67.25 29 8.59 6 for 9 16 (15ct/1st) Record 107* 361 36.10 30	2023-24 2020-21 2020-21 2020-21 2020-21 2020-21 2020-21 2023-24 Year 2021-22 2022-23 2019-20 2023-24 2022-23 2020-21 Year 2023-24 2022-23 2020-21
Highest Season Aggregate Highest Season Average Most Wickets in a Season Best Bowling Average Best Bowling Figures Most Dismissals by a Wicketkeeper THIRD GRADE WOMEN Highest Individual Score Highest Season Aggregate Highest Season Average Most Wickets in a Season Best Bowling Average Best Bowling Figures Most Dismissals by a Wicketkeeper BREWER SHIELD Highest Individual Score Highest Season Aggregate Highest Season Aggregate Highest Season Aggregate Highest Season Aggregate Highest Season Average Most Wickets in a Season Best Bowling Average	E Cambridge M Turik M Turik M Turik M Turik M Turik S Hughes Name S Hughes R Hough K Crawford J Wilson J Wilson S Molyneux S Hughes Name E Cambridge H Moss H Moss L Hughes J Mulcahy	90 523 58.11 29 6.45 8 for 16 23 (12ct/11st) Record 71* 347 67.25 29 8.59 6 for 9 16 (15ct/1st) Record 107* 361 36.10 30 5.19	2023-24 2020-21 2020-21 2020-21 2020-21 2020-21 2020-21 2023-24 Year 2021-22 2022-23 2019-20 2023-24 2022-23 2020-21 Year 2023-24 2022-23 2022-23 2022-23 2022-23 2022-23 2022-23 2018-19
Highest Season Aggregate Highest Season Average Most Wickets in a Season Best Bowling Average Best Bowling Figures Most Dismissals by a Wicketkeeper THIRD GRADE WOMEN Highest Individual Score Highest Season Aggregate Highest Season Average Most Wickets in a Season Best Bowling Average Best Bowling Figures Most Dismissals by a Wicketkeeper BREWER SHIELD Highest Individual Score Highest Season Aggregate Highest Season Aggregate Highest Season Aggregate Highest Season Average Most Wickets in a Season	E Cambridge M Turik M Turik M Turik M Turik M Turik S Hughes Name S Hughes R Hough K Crawford J Wilson J Wilson S Molyneux S Hughes Name E Cambridge H Moss H Moss L Hughes	90 523 58.11 29 6.45 8 for 16 23 (12ct/11st) Record 71* 347 67.25 29 8.59 6 for 9 16 (15ct/1st) Record 107* 361 36.10 30	2023-24 2020-21 2020-21 2020-21 2020-21 2020-21 2020-21 2023-24 Year 2021-22 2022-23 2019-20 2023-24 2022-23 2020-21 Year 2023-24 2022-23 2020-21





Club Record Partnerships

WICKET	RUNS	BATSMEN & THEIR SCORES	OPPONENT	SEASON
1 ST	271	R Fry (159) & G Bush (125)	North Sydney	1990-91
2^{ND}	319	M Bevan (227) & R Fry (114)	Balmain	1997-98
3 RD	301	T Cruickshank (175) & C Merchant (125)	Sydney University	2006-07
4 TH	231*	M Bevan (152*) & S Bradstreet (107*)	Sutherland	1995-96
5 TH	221	M Phelps (196) & M Faraday (95)	Sutherland	2001-02
6 TH	208	B Adrian (123) & J Gwynne (82)	Mosman	1945-46
7 TH	188	J Ritchie (128) & A Baker (62)	Northern Districts	2012-13
8 TH	186*	L Gwynne (147*) & R Freeman (94*)	St George	1924-25
9 TH	127	W Rogers (70) & R Bubb (61)	Northern District	1925-26
10 TH	106	T Kaye (61*) & J Seward (58)	Western Suburbs	2023-24

SECOND GRADE

WICKET	RUNS	BATSMEN & THEIR SCORES	OPPONENT	SEASON
1 ST	219	A Turner (137) & N Travers (81)	Glebe	1963-64
2 ND	239	I Howell (114) & S Mesite (107)	Sutherland	1976-77
3 RD	195	C A Glassock (261) & P Brenner (89)	Sutherland	2001-02
4 TH	236	L Weston (206) & T Kaye (102*)	St George	2017-18
5 TH	177*	D Felton (101*) & J Stewart (75*)	Mosman	1972-73
6 TH	223	C A Glassock (261) & R Fry (87)	Sutherland	2001-02
7 TH	210*	B Bryant (150*) & T Kaye (84*)	Sydney	2022-23
8 TH	189	G Evans (135) & G Boyer (84*)	Mosman	1994-95
9 TH	137	T Beatty (98) & L Diserens (43)	Gordon	2013-14
10 TH	101	D Ogilvy (67*) & J Ferguson (34)	Glebe	1904-05

THIRD GRADE

WICKET	RUNS	BATSMEN & THEIR SCORES	OPPONENT	SEASON
1 ST	253	S Hole (104) & B Mendel (157)	Bankstown	2022-23
2 ND	176	A Gummer (115*) & M Cole (66*)	North Sydney	2014-15
3 RD	266	R Parker (158) & R Hamman (143)	North Sydney	2006-07
4 TH	227*	J Daly (102*) & J O'Sullivan (128*)	UNSW	2019-20
5 TH	190*	B Clemow (287*) & P Procopis (48*)	Bankstown	1992-93
6 TH	142	D Stevenson (116) & J Castrisos (90)	Balmain	2001-02
7 TH	120	G Beard (88) & P Stabback (30)	Waverley	1968-69
8 TH	133*	B Clemow (71*) & J Warn (58*)	University of NSW	2002-03
9 TH	223	C Woods (135) & A Freeman (112*)	St George	1899-1900
10 TH	91	C Hughes (69*) & G Holmes (18)	Campbelltown	1988-89

FOURTH GRADE

WICKET	RUNS	BATSMEN & THEIR SCORES	OPPONENT	SEASON
1 ST	273	B D'Arcy (114*) & L Edgell (152)	Campbelltown-Camden	2015-16
2 ND	173	S Hole (117) & W Wolter (68)	Gordon	2015-16
3 RD	158	J Cox (95) & C M Glassock (73)	Balmain	2002-03
4^{TH}	225	J Baker (151) & A Baker (123)	Sydney University	2006-07
5 TH	173	A Ward (114) & G Hill (71*)	Petersham	1973-74
6 TH	260	A Parkinson (141) & C Mueller (128)	Hawkesbury	2001-02
7 TH	142	W Evans (132) & M Ferguson (58)	Randwick-Petersham	2007-08
8 TH	151	S Waddington (130*) & S Griffiths (68)	Bankstown	2004-05



Manly Warringah District Cricket Club – 2023/24 Annual Report



WICKET	RUNS	BATSMEN & THEIR SCORES	OPPONENT	SEASON
9 TH	114*	J Pitt (67*) & W Hawkins (50*)	North Sydney	1935-36
10 TH	120	F Noack (58*) & G Cumming (57)	Sydney	2022-23
FIFTH GRADE				
WICKET	RUNS	BATSMEN & THEIR SCORES	OPPONENT	SEASON
1 ST	187	D Wheeler (157*) & B Mendel (76)	North Sydney	2017-18
2 ND	252	D Wheeler (117) & J Pickering (128)	Randwick-Petersham	2017-18
3 RD	166	J O'Sullivan (93) & G Isaacs (82)	Northern District	2017-18
4 TH	198	W Outred (100) & M Edwards (103)	Randwick-Petersham	2016-17
5 TH	130	R Trewartha (121) & J Garay (43)	Parramatta	2012-13
6 TH	132	M Kapoor (127) & K Croft (49)	Parramatta	2023-24
7 TH	84	A Rochford (55*) & O Lucius (54)	Sydney University	2019-20
8 TH	125	L Anderson (201) & D Farrell (50)	Eastern Suburbs	2008-09
9 TH	76	A Duly (150) & J Hobson (7)	Randwick-Petersham	2018-19
10 TH	80	R Trewartha (156*) & B Wilson (35)	Randwick-Petersham	2011-12

Please Note: 5th Grade partnership stats were only recorded from 2003-04 onwards. Women's partnership stats will be recorded from next season.







Career Records of Current Players

Player	Inn	NO	100s	50 s	HS	R	Avg	CT/ST	0	M	R	W	Avg	5WI	ВВ
Georgia Adams	4	1	1	0	109*	171	57.00	4	37	7	122	7	17.43	0	4/21
Daisy Addison	20	3	0	1	50*	248	14.59	2	30	8	100	9	11.11	0	2/0
Charlotte Allen	10	5	0	0	27	71	14.20	3	67	9	203	6	33.83	0	1/9
Lachlan Barnsley	18	1	0	2	52	325	19.12	7	1	0	8	0	N/A	0	0/8
Ahillen Beadle	221	34	9	33	157	6409	34.27	80	1095	162	4216	182	23.16	3	5/11
Sophie Beukers	30	4	0	0	30	292	11.23	8/7	6	0	46	0	N/A	0	0/2
Ryan Bishop-Perrett	68	26	0	0	31	439	10.45	22	1097	240	3194	167	19.13	3	6/15
Andrew Boulton	52	9	0	8	71	949	22.07	11	206	53	512	43	11.91	0	4/15
Jordan Brewster	38	9	0	0	41*	393	13.55	15	387	52	1345	45	29.89	0	4/23
Matt Brewster	146	13	4	16	157	3380	25.41	167/5	0	0	0	0	N/A	0	0/0
Ben Bryant	74	11	1	16	150*	2081	33.03	23	0	0	0	0	N/A	0	0/0
Zachary Buchanan	1	0	0	0	0	0	0.00	0	6	3	8	3	2.67	0	3/8
Eve Burke	11	4	0	0	18*	65	9.29	13/2	50	2	247	6	41.17	0	1/9
Elizabeth Cambridge	23	7	1	5	107*	818	51.13	6	71	11	267	14	19.07	1	5/6
Tait Camburn	1	1	0	0	14*	14	N/A	2	7	1	25	2	12.5	0	2/13
Olivia Champion	22	9	0	0	19*	111	8.54	3	88	7	353	15	23.53	0	2/10
Lachlan Charles	93	14	1	10	119	2118	26.81	32	2	1	5	0	N/A	0	0/5
Sophia Chick	14	4	0	0	13	69	6.90	7	184	37	522	36	14.5	0	4/11
Josh Cooper	66	7	1	6	100	1154	19.56	14	280	49	897	37	24.24	0	3/13
Michael Counsell	57	20	0	0	29	287	7.76	20	1202	220	3770	208	18.12	6	7/48
Joshua Coyte	20	0	0	2	62	430	21.50	2	207	38	598	29	20.62	1	5/54
Lachlan Coyte	47	0	2	8	118	1343	28.57	25	0	0	0	0	N/A	0	0/0
Lily Crabbe	7	3	0	0	10	24	6.00	2	76	20	223	19	11.74	0	3/19
Kristie Crawford	78	17	0	7	51*	1139	18.67	21	319	36	1165	89	13.09	0	4/31
Kai Croft	15	2	1	0	120*	316	24.31	2	123	21	384	26	14.77	2	5/10
Annabelle Croll	15	4	0	2	86*	249	22.64	13/4	6	0	23	0	N/A	0	0/6
Charlotte Croll	29	3	0	1	71	370	14.23	3	86	10	293	16	18.31	0	4/29
Harley Cruickshank	1	0	0	0	2	2	2.00	0	7	0	30	1	30	0	1/30
George Cumming	31	10	0	2	57	353	16.81	19	363	68	1050	63	16.67	1	5/28
Jordan Daly	180	39	6	23	150	4633	32.86	121/1	28	5	107	2	53.5	0	1/9
Joel Davies	118	20	2	22	114	3296	33.63	40	645	119	2223	107	20.78	1	7/31
Ollie Davies	96	13	12	11	167	3409	41.07	52	81	11	362	15	24.13	0	3/15
Roopmehar Dhillon	58	17	0	2	66	694	16.93	19	522	69	1798	109	16.5	4	6/31
Liam Dinan	48	15	0	1	95	504	15.27	9	341	74	979	48	20.4	0	4/15
Anisha Dissanayake	1	0	0	0	3	3	3.00	0	9	0	65	1	65	0	1/6
Jack Donnan	25	2	0	2	63	430	18.70	5	47	11	154	5	30.8	0	2/40
Reiley Dunlop	72	5	0	5	76	1049	15.66	93/8	0	0	0	0	N/A	0	0/0
Evan Dunnachie	56	10	0	2	54	912	19.83	16	514	65	1703	90	18.92	1	6/14
Gabby Dunnage	12	4	0	1	60*	260	32.50	1	0	0	0	0	N/A	0	0/0
Caitlin du Preez	28	2	0	0	37	331	12.73	8	88	7	297	14	21.21	0	3/17
Jack Edwards	111	9	4	17	165*	2957	28.99	56	709	129	2579	120	21.49	2	6/40
Ryan Farrell	225	37	5	24	147	4938	26.27	123/1	813	91	3150	117	26.92	4	5/22
Lachlan Ford	7	4	0	0	15	26	8.67	3	121	10	514	12	42.83	0	3/46





Player	Inn	NO	100s	50s	HS	R	Avg	CT/ST	0	M	R	W	Avg	5WI	ВВ
Saoirse Ford	15	4	0	0	23	94	8.55	1	26	5	84	3	28	0	2/0
Bertie Foreman	20	3	0	3	68*	393	23.12	13	333	71	997	52	19.17	3	7/38
Joel Foster	113	16	5	8	160	2723	28.07	35	515	53	2304	84	27.43	3	8/23
Brooke Frew	39	5	0	0	27	307	9.03	10	101	11	369	21	17.57	1	5/18
Raja Ganeshraj	16	8	0	0	14*	77	9.63	6	236	40	763	43	17.74	1	6/26
Lara Graham	10	2	0	0	35	126	15.75	2	37	0	231	5	46.2	0	3/21
Will Gustafson	2	1	0	0	5*	9	9.00	2	12	2	37	1	37	0	1/25
Natalie Guyot	108	10	0	4	56	1693	17.28	33/1	6	0	40	1	40	0	1/14
Ryan Hadley	60	27	0	0	38*	485	14.70	39	1124	183	4113	207	19.87	9	8/48
Chris Halloran	16	5	0	0	47	183	16.64	11	157	43	427	26	16.42	0	4/15
Arabella Handley	14	3	0	0	36*	158	14.36	9	47	10	143	6	23.83	0	2/15
Emily Hatfield	45	9	0	1	50*	510	14.17	15	26	3	123	7	17.57	0	2/0
Eliza Henry	57	11	0	2	64*	985	21.41	16	234	23	802	46	17.43	0	4/31
Ned Hole	120	13	0	18	88	2572	24.04	46	109	22	408	18	22.67	0	2/13
Sam Hole	192	17	6	22	118*	4220	24.11	61	386	63	1377	70	19.67	1	6/28
Saskia Horley	28	9	3	7	129*	1278	67.26	13	121	16	404	19	21.26	0	3/7
Alana Horsfall	9	1	0	0	31	158	19.75	2/2	0	0	0	0	N/A	0	0/0
Emily Horstead	49	7	0	1	62	738	17.57	5	145	13	567	33	17.18	0	4/17
Ebony Hoskin	6	3	0	0	25*	42	14.00	6	93	11	321	28	11.46	2	5/36
Renee Hough	109	33	0	3	50*	1404	18.47	35	145	9	626	36	17.39	0	3/13
Lara Hughes	13	4	0	0	6*	24	2.67	11	212	56	478	61	7.84	0	4/3
Stephanie Hughes	73	17	0	3	71*	970	17.32	62/19	37	1	112	7	16	0	2/5
Jake Hutchings	43	8	1	4	126*	1001	28.60	10	40	14	112	14	8	0	3/2
Annabel Hutt	53	7	0	0	31	482	10.48	19	253	28	930	40	23.25	0	3/13
Sienna James	70	6	0	2	51*	617	9.64	11	329	36	1142	81	14.1	2	5/21
Andrew Jamieson	86	20	0	3	64	1160	17.58	43	1251	313	3528	224	15.75	9	7/30
Natalie Jonkers	34	9	0	1	50*	333	13.32	9	87	7	418	18	23.22	0	3/26
Laura Judson	43	11	0	0	42*	377	11.78	14	170	17	679	17	39.94	0	3/14
Myles Kapoor	2	0	1	1	127	181	90.50	0	7	0	39	1	39	0	1/39
Reuben Kapoor	13	2	2	0	131	399	36.27	13/6	0	0	0	0	N/A	0	0/0
Ash Karcher	25	9	0	1	54*	292	18.25	6/2	2	0	17	1	17	0	1/6
Tom Kaye	213	41	4	21	140*	4362	25.36	45	1394	324	4151	207	20.05	3	6/32
Jayden Kennedy	27	3	0	2	63*	647	26.96	12	11	3	49	6	8.17	1	5/22
Harry Kershler	1	0	0	0	0	0	0.00	3	2	0	6	1	6	0	1/6
Molly Kidd	16	4	0	0	30	88	7.33	8	140	20	490	23	21.3	0	3/5
Lauren Kua	25	2	1	7	108	924	40.17	8	99	5	517	23	22.48	0	3/6
Annabel Kyme	8	3	0	0	11	26	5.20	3	11	1	44	6	7.33	0	2/6
Joshua Lawson	16	8	0	0	19*	76	9.50	7	410	102	1147	73	15.71	1	6/25
Jay Lenton	188	32	15	30	211*	6300	40.38	265/42	0	0	0	0	N/A	0	0/0
Katie Letcher	22	5	0	0	43	247	14.53	20/11	0	0	0	0	N/A	0	0/0
Sophie Lowry	30	9	0	0	25*	203	9.67	6	103	11	362	23	15.74	0	3/16
Oscar Lucius	87	11	0	7	84	1526	20.08	94/15	0	0	0	0	N/A	0	0/0
Emma Lyon	29	8	0	0	42	166	7.90	2	30	0	184	3	61.33	0	1/6
Will Matheson	17	3	0	0	34	161	11.50	4	199	30	628	34	18.47	0	3/12
Brodie McDowell	18	3	1	4	134*	604	40.27	16/2	0	0	0	0	N/A	0	0/0







Player	Inn	NO	100 s	50 s	HS	R	Avg	CT/ST	0	M	R	W	Avg	5WI	ВВ
Chelsea McLerie	48	16	0	0	39	213	6.66	12	343	30	1230	55	22.36	1	6/24
Shivani Mehta	34	5	0	9	88	1047	36.10	23	47	7	167	11	15.18	0	4/10
Jack Melchiore	55	7	4	4	140*	1374	28.63	19	16	1	62	0	N/A	0	0/0
Oliver Melville	74	13	0	7	88	1275	20.90	18	332	59	1226	45	27.24	0	4/17
Brynn Mendel	81	14	3	11	157	2207	32.94	91/4	0	0	0	0	N/A	0	0/0
Keelan Mendel	50	6	2	4	118*	1181	26.84	10	82	14	286	13	22	0	3/2
Cameron Merchant	283	44	14	42	146	8093	33.86	99	113	14	444	26	17.08	0	4/3
Sallie Molyneux	48	17	0	0	20	190	6.13	16	387	56	1333	90	14.81	2	6/9
Hannah Moss	34	8	0	2	72*	565	21.73	13	129	15	449	23	19.52	0	2/3
Mia Nel	77	21	0	4	59	1204	21.50	29	352	53	1130	72	15.69	0	3/2
Fraser Noack	27	10	0	1	58*	390	22.94	17	319	74	836	59	14.17	0	4/7
Julian Osbourne	5	3	0	0	11*	22	11.00	4	178	52	377	44	8.57	1	7/42
Jacob O'Sullivan	125	19	4	15	132*	2733	25.78	40	301	45	1204	48	25.08	0	4/61
Lukas Overhoff	7	1	0	1	75	202	33.67	1	14	3	40	3	13.33	0	2/40
Adam Parkinson	218	27	3	21	141	4595	24.06	79	1880	369	5921	262	22.6	4	6/31
Flynn Pavely	0	0	0	0	0	0	N/A	0	5	1	16	1	16	0	1/16
Mia Phelps	6	3	0	0	15	32	10.67	2	80	4	328	18	18.22	0	4/10
Grace Pike	15	3	0	0	17	126	10.50	5	7	1	16	0	N/A	0	0/4
Dyandra Prins	9	3	0	0	16	29	4.83	4	4	0	13	1	13	0	1/4
Cam Pryor	33	9	0	0	11	104	4.33	6	156	13	643	37	17.38	0	3/5
Kaya Punter	20	0	0	1	57	290	14.50	3	148	23	457	40	11.42	0	3/3
Sophia Randall	5	3	0	0	20*	45	22.50	2	47	4	159	10	15.9	0	3/36
Ellis Raymond	48	6	0	4	69	1039	24.74	15	62	6	221	7	31.57	0	2/12
Nick Rigg	21	2	0	3	79	475	25.00	8/1	0	0	0	0	N/A	0	0/0
Andrew Rochford	99	20	0	6	75*	1346	17.04	29	1355	258	4201	205	20.49	7	7/54
Josh Seward	56	16	0	3	62	644	16.10	19	876	148	2986	156	19.14	8	7/36
Erica Sharma	6	4	0	0	23	45	22.50	7	91	10	264	26	10.15	1	5/11
Will Skinner	9	4	0	0	9	23	4.60	2	256	50	689	52	13.25	2	6/42
Matthew Sunshine	25	6	0	1	54*	291	15.32	10	315	55	984	60	16.4	2	7/26
Keira Terrey	0	0	0	0	0	0	N/A	0	2	0	13	1	13	0	1/13
Robbie Tipton	0	0	0	0	0	0	N/A	0	5	0	17	1	17	0	1/17
Samuel Tomlinson	2	1	0	0	2*	2	2.00	0	13	3	61	6	10.17	1	5/26
Lachlan Trewartha	43	18	0	0	29	197	7.88	16	732	137	2246	108	20.8	3	6/40
Zach Trewartha	179	18	1	16	102*	3467	21.53	55	544	98	1744	77	22.65	1	5/8
Isaiah Vumbaca	147	29	4	13	114	3139	26.60	53	1092	182	3718	163	22.81	3	5/39
Noah Vumbaca	1	1	0	0	27*	27	N/A	1	4	1	17	1	17	0	1/17
James Waddington	33	14	0	0	46*	245	12.89	19	538	104	1581	96	16.47	1	5/30
Mia Waddington	77	15	0	1	52*	907	14.63	22	278	43	1010	68	14.85	0	3/11
Simon Waddington	169	27	2	17	131	3556	25.04	105	1354	240	4536	171	26.53	0	4/11
Luke Watts	21	4	0	2	78	372	21.88	7	37	4	127	10	12.7	0	4/25
Sam Webber	200	31	1	12	100*	3413	20.20	328/44	8	0	41	6	6.83	1	5/27
Darcey Whiteley	22	4	0	0	36	215	11.94	10	196	40	539	37	14.57	0	4/3
Josh Wigney	86	45	0	0	46*	382	9.32	39	1386	255	4186	230	18.2	6	6/74
Jasmin Wilson	54	11	0	0	34	211	4.91	19	371	39	1373	79	17.38	0	4/9
Isabella Zovi	32	8	0	5	87*	684	28.50	4	43	3	187	5	37.4	0	2/18

Note: Above stats include all 1st Grade One Day stats from 1992-93, as well as all T20 stats, but do not include PG's or Green Shield.



Hit your home loan for six.

As a proud sponsor of Manly Cricket, the BOQ Manly team is here to support your team with all your banking needs. Talk to us today to score some personalised service so you can perform at your banking best.

Pop in and chat to the BOQ team today.



BOQ Manly

Drew Johnson, Owner-Manager, 0433 117 200 02 9932 8188 drew.johnson@boq.com.au facebook.com/BOQManly







Players Who Have Scored Over 5,000 Grade Runs

Position	Name	Years	Innings	N/O	Runs	100s	50 s	HS	Average
1	Tim Cruickshank	1997-2017	354	35	10,502	14	67	203	32.92
2	Eddie Robinson	1938-1966	395	34	9,343	5	55	137	25.88
3	Richard Fry	1982-2000	343	33	8,536	8	45	159	27.54
4	Cameron Merchant	1999-2024	283	44	8,093	14	42	146	33.86
5	Bruce Cook	1929-1960	345	21	7,526	6	37	134	23.23
6	Terry Lee	1954-1977	254	39	7,504	15	37	127*	34.90
7	Jim Burke	1943-1974	227	58	7,404	14	42	165*	43.81
8	Greg Hill	1972-1996	335	41	7,238	8	29	134*	24.62
9	Bruce Adrian	1929-1964	411	55	7,193	4	28	146	20.21
10	Andrew Fraser	1978-2009	333	49	7,012	6	35	183	24.69
11	Adam Crosthwaite	2009-2018	172	10	6,696	15	39	201	41.33
12	Ian Howell	1965-1996	293	24	6,565	7	27	178*	24.41
13	Sam Mesite	1971-1992	313	22	6,546	7	30	127	22.49
14	Ahillen Beadle	2012-2024	221	34	6,409	9	33	157	34.27
15	Shawn Bradstreet	1988-2008	233	50	6,326	8	30	142	34.57
16	George Lowe	1906-1937	235	27	6,286	10	36	210*	30.22
17	Matthew Cranney	1992-2012	257	29	6,309	5	30	145	27.67
18	Jay Lenton	2014-2024	188	32	6,300	15	30	211*	40.38
19	Jack Ritchie	2003-2024	256	29	6,137	8	32	128	27.04
20	Gary Flowers	1971-1995	311	22	6,134	2	29	123	21.22
21	Les Gwynne	1923-1945	241	21	6,029	9	19	175*	27.40
22	Ken Turner	1962-1984	316	33	5,994	1	26	100	21.18
23	Cliff Searle	1921-1943	377	34	5,957	1	7	110	17.37
24	Graeme Beard	1966-1986	228	31	5,939	9	28	187	30.15
25	Jim Stewart	1972-1992	245	37	5,914	4	32	153	28.43
26	Dan Gee	1904-0924	204	4	5,904	9	24	165	29.52
27	Barry Rothwell	1952-1983	254	64	5,851	6	25	126	30.79
28	Paul Brenner	1990-2006	214	11	5,625	9	23	202*	27.71
29	Joel Mason	1995-2019	235	12	5,603	4	23	150	25.13
30	Vic Brown	1939-1957	244	7	5,559	3	25	136	23.46
31	Phil Marks	1979-1993	184	22	5,556	9	30	173*	34.30
32	Peter Philpott	1948-1970	210	35	5,535	6	33	154	31.63
33	Ken Pitcher	1976-1997	268	33	5,504	3	25	119*	23.42
34	Brian Clemow	1991-2004	167	9	5,477	11	29	287*	34.66
35	Craig Glassock	1988-2006	207	33	5,428	6	26	261	31.20
36	Warren Evans	1986-2019	374	68	5,413	1	19	132	17.69
37	Matthew Phelps	1996-2003	139	12	5,391	15	23	233*	42.45
38	Don Frazer	1934-1954	303	28	5,349	4	22	104	19.45
39	Craig Little	1999-2014	232	32	5,298	7	25	122	26.49
40	David Ford	1984-2000	221	41	5,281	2	27	138	29.34
41	Tim Blank	1982-1997	216	38	5,217	2	30	137	29.31
42	Aidan Baker	2002-2019	174	14	5,062	6	30	172	31.64

Please Note: The above numbers include all 1st Grade One Day stats from 1992-93, as well as all T20 stats.





Players Who Have Taken Over 300 Grade Wickets

Position	Name	Years	Overs	Maidens	Runs	Wickets	Average
1	Jim Randall	1900-1935	3,495.6	293	15,188	851	17.85
2	Warren Evans	1986-2019	5,581.2	1,492	15,103	771	19.59
3	Ron Watkins	1942-1967	3,100.2	329	11,914	696	17.12
4	Brian Kinsey	1964-1992	3,241.2	721	9,648	669	14.42
5	Tom Spencer	1962-1978	3,860.2	771	12,343	634	19.47
6	Bruce Adrian	1929-1964	1,998.6	70	11,347	514	22.08
7	Jeff MacPherson	1969-1988	2,844.9	565	9,108	506	18.00
8	Peter Philpott	1948-1970	2,241.3	238	9,456	499	18.95
9	Mike Pawley	1957-1986	2,546.4	528	7,612	484	15.73
10	Eddie Robinson	1938-1966	2,627	270	10,382	483	21.49
11	Ken Nichol	1963-1977	2,256.1	292	8,964	445	20.14
12	Andrew Lindsay	1999-2021	2564	528	8,112	442	18.35
13	Tom Brooks	1944-1965	2,237.3	229	9,100	438	20.78
14	Shawn Bradstreet	1988-2008	3,046.6	834	7,511	420	17.88
15	Morgan Youell	1990-2005	3,187.8	813	8,217	417	19.71
16	Gavin Fletcher	1979-1994	2,899.7	810	7,351	407	18.06
17	Glen Evans	1983-2002	3,295.2	779	10,328	394	26.21
18	Des Hartman	1969-1978	1,980.4	357	6,498	379	17.15
19	Michael Visser	2005-2023	2516	542	8,325	379	21.97
20	Nick McLachlan	2005-2020	2264	412	7,547	369	20.45
21	Richard Woodfield	1962-1974	1,783.3	346	5,560	365	15.23
22	Paul Stephenson	1967-1980	1,889	298	6,983	347	20.12
23	Charlie Hayman	1932-1946	1,202.6	94	5,648	337	16.76
24	Ian Macdonald	1967-1983	1,995.8	343	6,383	319	20.01
25	Ken Waterhouse	1950-1962	1,476.2	237	4,809	317	15.17
26	Craig Little	1999-2014	1,922	408	5,867	317	18.51
27	Shane Cleary	2001-2011	2,134.2	341	7,592	311	24.41
28	Rudi Burattini	1989-2001	2,317.4	500	6,352	305	20.83
29	Jamie Heath	1996-2004	1,981	446	5,602	300	18.67

Please Note: The above numbers include all 1st Grade One Day stats from 1992-93, as well as all T20 stats.





Best Performances Last 10 Years

FIRST GRADE MEN	Name	Record	Year
Highest Individual Score	J Lenton	211*	2023-2024
Highest Season Aggregate	A Crosthwaite	1,455	2014-2015
Highest Season Average	O Davies	78.86	2023-2024
Most Wickets in a Season	N McLachlan	59	2014-2015
Best Bowling Average	N McLachlan	15.35	2014-2015
Best Bowling Figures	S O'Keefe	9 for 54	2016-2017
Most Dismissals by a Wicketkeeper	J Lenton	60 (53ct/7st)	2022-2023
SECOND GRADE MEN	Name	Record	Year
Highest Individual Score	L Weston	206	2017-2018
Highest Season Aggregate	L Weston	799	2017-2018
Highest Season Average	L Weston	62.67	2016-2017
Most Wickets in a Season	M Visser	45	2014-2015
Best Bowling Average	A Jamieson	9.92	2017-2018
Best Bowling Figures	M Visser	8 for 44	2014-2015
Most Dismissals by a Wicketkeeper	M Brewster	36 (34ct/2st)	2020-2021
Wiost Distriissais by a Wicketkeeper	IVI DI EWSTEI	30 (340) 230)	2020-2021
THIRD GRADE MEN	Name	Record	Year
Highest Individual Score	J Rawlings	169*	2014-2015
Highest Season Aggregate	S Hole	500	2022-2023
Highest Season Average	J Rawlings	66.75	2014-2015
Most Wickets in a Season	N McCallum-Toomey	37	2014-2015
Best Bowling Average	A Boulton	9.14	2022-2023
Best Bowling Figures	A Hicks	6 for 13	2022-2023
Most Dismissals by a Wicketkeeper	M Brewster	36 (35ct/1st)	2018-2019
FOURTH GRADE MEN	Name	Record	Year
Highest Individual Score	L Edgell	152	2015-2016
Highest Season Aggregate	J Kennedy	501	2023-2024
Highest Season Average	L Edgell	61.00	2015-2016
Most Wickets in a Season	W Skinner	43	2023-2024
Best Bowling Average	J Graham	10.21	2017-2018
Best Bowling Figures	W Outred	7 for 20	2014-2015
Most Dismissals by a Wicketkeeper	D Wheeler	27 (26ct/1st)	2022-2023
FIFTH GRADE MEN	Name	Record	Year
Highest Individual Score	D Wheeler	157*	2017-2018
Highest Season Aggregate	J Melchiore	471	2023-2024
Highest Season Average	D Wheeler	110.25	2017-2018
Most Wickets in a Season	J Osbourne	39	2023-2024
Best Bowling Average	J Osbourne	7.77	2023-2024
Best Bowling Figures	J Osbourne	7 for 42	2023-2024
Most Dismissals by a Wicketkeeper	R Dunlop	23 (21ct/2st)	2021-2022
		- ()	





POIDEVIN-GRAY SHIELD	Name	Record	Year
Highest Individual Score	O Davies	163	2017-2018
Highest Season Aggregate	S Gainsford	312	2016-2017
Highest Season Average	J Foster	67.50	2020-2021
Most Wickets in a Season	J Carden	14	
			2017-2018
Best Bowling Average	J Carden	11.14 6 for 40	2017-2018
Best Bowling Figures	G Lea		2019-2020
Most Dismissals by a Wicketkeeper	A Bariol	13 (10ct/3st)	2016-2017
AW GREEN SHIELD	Name	Record	Year
Highest Individual Score	O Davies	102*	2015-2016
Highest Season Aggregate	J Davies	501	2013-2019
Highest Season Average	J Davies	76.80	2019-2020
Most Wickets in a Season	J Osbourne	22	2023-2024
		9.46	2023-2024
Best Bowling Average	J Hobson		
Best Bowling Figures	R Dhillon	6 for 16	2021-2022
Most Dismissals by a Wicketkeeper	A Bariol	21 (11ct/10st)	2014-2015
FIRST GRADE WOMEN	Name	Record	Year
Highest Individual Score	S Horley	129*	2021-22
	,	646	2021-22
Highest Season Aggregate	S Horley		
Highest Season Average	S Horley	92.29	2021-22
Most Wickets in a Season	E Hoskin	28	2023-24
Best Bowling Average	E Hoskin	11.46	2023-24
Best Bowling Figures	C McLerie	6 for 24	2021-22
Most Dismissals by a Wicketkeeper	K Letcher	19 (14ct/5st)	2023-24
SECOND GRADE WOMEN	Name	Record	Year
		Record 90	Year 2023-24
Highest Individual Score	Name E Cambridge M Turik		
Highest Individual Score Highest Season Aggregate	E Cambridge	90	2023-24
Highest Individual Score	E Cambridge M Turik	90 523	2023-24 2020-21
Highest Individual Score Highest Season Aggregate Highest Season Average Most Wickets in a Season	E Cambridge M Turik M Turik M Turik	90 523 58.11 29	2023-24 2020-21 2020-21 2020-21
Highest Individual Score Highest Season Aggregate Highest Season Average Most Wickets in a Season Best Bowling Average	E Cambridge M Turik M Turik M Turik M Turik M Turik	90 523 58.11 29 6.45	2023-24 2020-21 2020-21 2020-21 2020-21
Highest Individual Score Highest Season Aggregate Highest Season Average Most Wickets in a Season Best Bowling Average Best Bowling Figures	E Cambridge M Turik	90 523 58.11 29 6.45 8 for 16	2023-24 2020-21 2020-21 2020-21 2020-21 2020-21
Highest Individual Score Highest Season Aggregate Highest Season Average Most Wickets in a Season Best Bowling Average	E Cambridge M Turik M Turik M Turik M Turik M Turik	90 523 58.11 29 6.45	2023-24 2020-21 2020-21 2020-21 2020-21
Highest Individual Score Highest Season Aggregate Highest Season Average Most Wickets in a Season Best Bowling Average Best Bowling Figures Most Dismissals by a Wicketkeeper	E Cambridge M Turik M Turik M Turik M Turik M Turik M Turik S Hughes	90 523 58.11 29 6.45 8 for 16 23 (12ct/11st)	2023-24 2020-21 2020-21 2020-21 2020-21 2020-21 2023-24
Highest Individual Score Highest Season Aggregate Highest Season Average Most Wickets in a Season Best Bowling Average Best Bowling Figures Most Dismissals by a Wicketkeeper THIRD GRADE WOMEN	E Cambridge M Turik M Turik M Turik M Turik M Turik S Hughes	90 523 58.11 29 6.45 8 for 16 23 (12ct/11st)	2023-24 2020-21 2020-21 2020-21 2020-21 2020-21 2023-24 Year
Highest Individual Score Highest Season Aggregate Highest Season Average Most Wickets in a Season Best Bowling Average Best Bowling Figures Most Dismissals by a Wicketkeeper THIRD GRADE WOMEN Highest Individual Score	E Cambridge M Turik M Turik M Turik M Turik M Turik S Hughes	90 523 58.11 29 6.45 8 for 16 23 (12ct/11st) Record 71*	2023-24 2020-21 2020-21 2020-21 2020-21 2020-21 2023-24 Year 2021-22
Highest Individual Score Highest Season Aggregate Highest Season Average Most Wickets in a Season Best Bowling Average Best Bowling Figures Most Dismissals by a Wicketkeeper THIRD GRADE WOMEN Highest Individual Score Highest Season Aggregate	E Cambridge M Turik M Turik M Turik M Turik M Turik S Hughes Name S Hughes R Hough	90 523 58.11 29 6.45 8 for 16 23 (12ct/11st) Record 71* 347	2023-24 2020-21 2020-21 2020-21 2020-21 2020-21 2023-24 Year 2021-22 2022-23
Highest Individual Score Highest Season Aggregate Highest Season Average Most Wickets in a Season Best Bowling Average Best Bowling Figures Most Dismissals by a Wicketkeeper THIRD GRADE WOMEN Highest Individual Score Highest Season Aggregate Highest Season Average	E Cambridge M Turik M Turik M Turik M Turik M Turik S Hughes Name S Hughes R Hough K Crawford	90 523 58.11 29 6.45 8 for 16 23 (12ct/11st) Record 71* 347 67.25	2023-24 2020-21 2020-21 2020-21 2020-21 2020-21 2023-24 Year 2021-22 2022-23 2019-20
Highest Individual Score Highest Season Aggregate Highest Season Average Most Wickets in a Season Best Bowling Average Best Bowling Figures Most Dismissals by a Wicketkeeper THIRD GRADE WOMEN Highest Individual Score Highest Season Aggregate Highest Season Average Most Wickets in a Season	E Cambridge M Turik M Turik M Turik M Turik M Turik S Hughes Name S Hughes R Hough K Crawford J Wilson	90 523 58.11 29 6.45 8 for 16 23 (12ct/11st) Record 71* 347 67.25 29	2023-24 2020-21 2020-21 2020-21 2020-21 2020-21 2023-24 Year 2021-22 2022-23 2019-20 2023-24
Highest Individual Score Highest Season Aggregate Highest Season Average Most Wickets in a Season Best Bowling Average Best Bowling Figures Most Dismissals by a Wicketkeeper THIRD GRADE WOMEN Highest Individual Score Highest Season Aggregate Highest Season Average Most Wickets in a Season Best Bowling Average	E Cambridge M Turik M Turik M Turik M Turik M Turik S Hughes Name S Hughes R Hough K Crawford J Wilson	90 523 58.11 29 6.45 8 for 16 23 (12ct/11st) Record 71* 347 67.25 29 8.59	2023-24 2020-21 2020-21 2020-21 2020-21 2020-21 2023-24 Year 2021-22 2022-23 2019-20 2023-24 2023-24
Highest Individual Score Highest Season Aggregate Highest Season Average Most Wickets in a Season Best Bowling Average Best Bowling Figures Most Dismissals by a Wicketkeeper THIRD GRADE WOMEN Highest Individual Score Highest Season Aggregate Highest Season Average Most Wickets in a Season Best Bowling Average Best Bowling Figures	E Cambridge M Turik M Turik M Turik M Turik M Turik S Hughes Name S Hughes R Hough K Crawford J Wilson J Wilson S Molyneux	90 523 58.11 29 6.45 8 for 16 23 (12ct/11st) Record 71* 347 67.25 29 8.59 6 for 9	2023-24 2020-21 2020-21 2020-21 2020-21 2020-21 2023-24 Year 2021-22 2022-23 2019-20 2023-24 2023-24 2022-23
Highest Individual Score Highest Season Aggregate Highest Season Average Most Wickets in a Season Best Bowling Average Best Bowling Figures Most Dismissals by a Wicketkeeper THIRD GRADE WOMEN Highest Individual Score Highest Season Aggregate Highest Season Average Most Wickets in a Season Best Bowling Average Best Bowling Figures Most Dismissals by a Wicketkeeper	E Cambridge M Turik M Turik M Turik M Turik M Turik S Hughes Name S Hughes R Hough K Crawford J Wilson J Wilson S Molyneux S Hughes	90 523 58.11 29 6.45 8 for 16 23 (12ct/11st) Record 71* 347 67.25 29 8.59 6 for 9 16 (15ct/1st)	2023-24 2020-21 2020-21 2020-21 2020-21 2020-21 2023-24 Year 2021-22 2022-23 2019-20 2023-24 2023-24 2022-23 2020-21
Highest Individual Score Highest Season Aggregate Highest Season Average Most Wickets in a Season Best Bowling Average Best Bowling Figures Most Dismissals by a Wicketkeeper THIRD GRADE WOMEN Highest Individual Score Highest Season Aggregate Highest Season Average Most Wickets in a Season Best Bowling Average Best Bowling Figures Most Dismissals by a Wicketkeeper	E Cambridge M Turik M Turik M Turik M Turik M Turik S Hughes Name S Hughes R Hough K Crawford J Wilson S Molyneux S Hughes Name	90 523 58.11 29 6.45 8 for 16 23 (12ct/11st) Record 71* 347 67.25 29 8.59 6 for 9 16 (15ct/1st) Record	2023-24 2020-21 2020-21 2020-21 2020-21 2020-21 2023-24 Year 2021-22 2022-23 2019-20 2023-24 2022-23 2020-21 Year
Highest Individual Score Highest Season Aggregate Highest Season Average Most Wickets in a Season Best Bowling Average Best Bowling Figures Most Dismissals by a Wicketkeeper THIRD GRADE WOMEN Highest Individual Score Highest Season Aggregate Highest Season Average Most Wickets in a Season Best Bowling Average Best Bowling Figures Most Dismissals by a Wicketkeeper BREWER SHIELD Highest Individual Score	E Cambridge M Turik M Turik M Turik M Turik M Turik S Hughes Name S Hughes R Hough K Crawford J Wilson J Wilson S Molyneux S Hughes Name E Cambridge	90 523 58.11 29 6.45 8 for 16 23 (12ct/11st) Record 71* 347 67.25 29 8.59 6 for 9 16 (15ct/1st) Record 107*	2023-24 2020-21 2020-21 2020-21 2020-21 2020-21 2023-24 Year 2021-22 2022-23 2019-20 2023-24 2023-24 2022-23 2020-21 Year 2023-24
Highest Individual Score Highest Season Aggregate Highest Season Average Most Wickets in a Season Best Bowling Average Best Bowling Figures Most Dismissals by a Wicketkeeper THIRD GRADE WOMEN Highest Individual Score Highest Season Aggregate Highest Season Average Most Wickets in a Season Best Bowling Average Best Bowling Figures Most Dismissals by a Wicketkeeper BREWER SHIELD Highest Individual Score Highest Season Aggregate	E Cambridge M Turik M Turik M Turik M Turik M Turik S Hughes Name S Hughes R Hough K Crawford J Wilson J Wilson S Molyneux S Hughes Name E Cambridge H Moss	90 523 58.11 29 6.45 8 for 16 23 (12ct/11st) Record 71* 347 67.25 29 8.59 6 for 9 16 (15ct/1st) Record 107* 361	2023-24 2020-21 2020-21 2020-21 2020-21 2020-21 2023-24 Year 2021-22 2022-23 2019-20 2023-24 2023-24 2022-23 2020-21 Year 2023-24 2022-23
Highest Individual Score Highest Season Aggregate Highest Season Average Most Wickets in a Season Best Bowling Average Best Bowling Figures Most Dismissals by a Wicketkeeper THIRD GRADE WOMEN Highest Individual Score Highest Season Aggregate Highest Season Average Most Wickets in a Season Best Bowling Average Best Bowling Figures Most Dismissals by a Wicketkeeper BREWER SHIELD Highest Season Aggregate Highest Season Aggregate Highest Season Aggregate Highest Season Aggregate Highest Season Average	E Cambridge M Turik M Turik M Turik M Turik M Turik M Turik S Hughes Name S Hughes R Hough K Crawford J Wilson J Wilson S Molyneux S Hughes Name E Cambridge H Moss H Moss	90 523 58.11 29 6.45 8 for 16 23 (12ct/11st) Record 71* 347 67.25 29 8.59 6 for 9 16 (15ct/1st) Record 107* 361 36.10	2023-24 2020-21 2020-21 2020-21 2020-21 2020-21 2023-24 Year 2021-22 2022-23 2019-20 2023-24 2022-23 2020-21 Year 2023-24 2022-23 2020-21
Highest Individual Score Highest Season Aggregate Highest Season Average Most Wickets in a Season Best Bowling Average Best Bowling Figures Most Dismissals by a Wicketkeeper THIRD GRADE WOMEN Highest Individual Score Highest Season Aggregate Highest Season Average Most Wickets in a Season Best Bowling Average Best Bowling Figures Most Dismissals by a Wicketkeeper BREWER SHIELD Highest Individual Score Highest Season Aggregate Highest Season Aggregate Highest Season Average Most Wickets in a Season	E Cambridge M Turik M Turik M Turik M Turik M Turik S Hughes Name S Hughes R Hough K Crawford J Wilson J Wilson S Molyneux S Hughes Name E Cambridge H Moss H Moss L Hughes	90 523 58.11 29 6.45 8 for 16 23 (12ct/11st) Record 71* 347 67.25 29 8.59 6 for 9 16 (15ct/1st) Record 107* 361 36.10 30	2023-24 2020-21 2020-21 2020-21 2020-21 2020-21 2023-24 Year 2021-22 2022-23 2019-20 2023-24 2022-23 2020-21 Year 2023-24 2022-23 2020-21 Year 2023-24 2022-23 2022-23 2022-23
Highest Individual Score Highest Season Aggregate Highest Season Average Most Wickets in a Season Best Bowling Average Best Bowling Figures Most Dismissals by a Wicketkeeper THIRD GRADE WOMEN Highest Individual Score Highest Season Aggregate Highest Season Average Most Wickets in a Season Best Bowling Average Best Bowling Figures Most Dismissals by a Wicketkeeper BREWER SHIELD Highest Individual Score Highest Season Aggregate Highest Season Aggregate Highest Season Aggregate Highest Season Average Most Wickets in a Season Best Bowling Average	E Cambridge M Turik M Turik M Turik M Turik M Turik S Hughes Name S Hughes R Hough K Crawford J Wilson J Wilson S Molyneux S Hughes Name E Cambridge H Moss H Moss L Hughes J Mulcahy	90 523 58.11 29 6.45 8 for 16 23 (12ct/11st) Record 71* 347 67.25 29 8.59 6 for 9 16 (15ct/1st) Record 107* 361 36.10 30 5.19	2023-24 2020-21 2020-21 2020-21 2020-21 2020-21 2022-21 2023-24 Year 2021-22 2022-23 2019-20 2023-24 2022-23 2020-21 Year 2023-24 2022-23 2020-21 Year 2023-24 2022-23 2022-23 2022-23 2022-23 2022-23 2022-23 2018-19
Highest Individual Score Highest Season Aggregate Highest Season Average Most Wickets in a Season Best Bowling Average Best Bowling Figures Most Dismissals by a Wicketkeeper THIRD GRADE WOMEN Highest Individual Score Highest Season Aggregate Highest Season Average Most Wickets in a Season Best Bowling Average Best Bowling Figures Most Dismissals by a Wicketkeeper BREWER SHIELD Highest Individual Score Highest Season Aggregate Highest Season Aggregate Highest Season Average Most Wickets in a Season	E Cambridge M Turik M Turik M Turik M Turik M Turik S Hughes Name S Hughes R Hough K Crawford J Wilson J Wilson S Molyneux S Hughes Name E Cambridge H Moss H Moss L Hughes	90 523 58.11 29 6.45 8 for 16 23 (12ct/11st) Record 71* 347 67.25 29 8.59 6 for 9 16 (15ct/1st) Record 107* 361 36.10 30	2023-24 2020-21 2020-21 2020-21 2020-21 2020-21 2023-24 Year 2021-22 2022-23 2019-20 2023-24 2022-23 2020-21 Year 2023-24 2022-23 2020-21 Year 2023-24 2022-23 2022-23 2022-23

Events with opportunities







With high-level networking and knowledge, Quest's unique events are designed to inform and inspire you - helping you grow your business and progress your career.

To see what's currently on the Quest agenda, visit our website.





CACHET

PERSONALISED SPACES

A LEADING COMMERCIAL INTERIOR DESIGN & CONSTRUCTION FITOUT PROVIDER

HELPING BRANDS AND THEIR PEOPLE, REACH THEIR FULL POTENTIAL





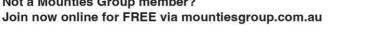
VIEW OUR PROJECTS



PROUD PRINCIPAL PARTNER OF

MANLY WARRINGAH DISTRICT





Not a Mounties Group member?



